

AMERICA'S TOP 50 COMPANIES* AWAIT YOU!



Invest in Mirae Asset S&P 500 Top 50 ETF Fund of Fund

An open-ended fund of fund scheme predominantly investing in Mirae Asset S&P 500 Top 50 ETF

Why invest in S&P 500 Top 50 ETF Fund of Fund?

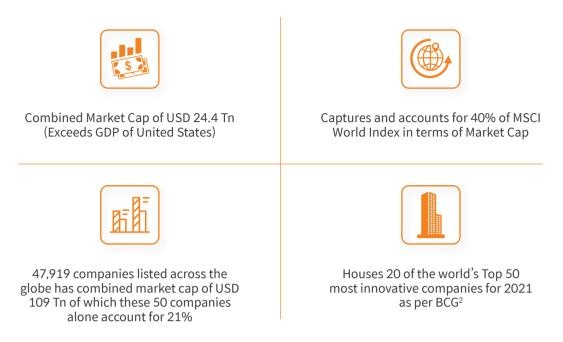


Exposure to top 50 blue-chip companies



Sector agnostic representation

Portfolio changes in line with market evolution



Source : 1. Numbers are as of latest financial sourced from WSJ. Annual numbers GDP are nominal GDP data from world bank for 2020. 2. The Most Innovative Companies 2021: The Serial Innovation Imperative study, Boston Consulting Group. Data as of March 31, 2022. Past performance may or may not sustain in future. MSCI World Total Market Cap taken from Bloomberg

About S&P 500 Top 50 Index:

The S&P 500 Top 50 Index consists of 50 largest companies from S&P 500 index, reflecting U.S. mega-cap[@] performance. Index constituents are weighted by float-adjusted market capitalization.

- Derived from S&P 500 Index, the large cap barometer of US markets
- Portfolio is reviewed once every year to ensure portfolio evolves as market evolves
- Sector Agnostic portfolio

Index Performance

The index has delivered better Returns and Risk adjusted returns than NIFTY 50 index across select time periods



Source: Bloomberg data as of March 31, 2022 ; Exchange rate of FBIL are used for conversion of index value from USD to INR. Past performance may or may not sustain in future. The index return are in Total Return Variant. The data shown above pertains to the Index and does not in manner indicate performance of any scheme of the Fund.

[®] Mega cap is as per S&P methodology wherein S&P 500 stocks are considered as large cap and S&P 500 Top 50 stocks are considered as mega cap.

S&P 500 Top 50 Index has outperformed Nifty 50 Index consistently in last 10, 7, 5, 3, 1 year investment periods

Index Name	S&P 500 Top 50 TRI (INR)	S&P 500 TRI (INR)	NIFTY 50 Index (TRI)
10 Years	20.1%	19.2%	14.1%
7 Years	19.4%	17.2%	12.2%
5 Years	21.9%	19.7%	15.2%
3 Years	25.6%	22.6%	15.8%
1 Year	23.7%	19.3%	20.3%
6 months	9.1%	8.1%	-0.5%
3 months	-2.7%	-2.7%	0.8%

Source: Bloomberg data as of March 31, 2022. Past performance may or may not sustain in future. The index return are in Total Return Variant. The data shown above pertains to the Index and does not in manner indicate performance of any scheme of the Fund. Risk is nothing but computed as annualized standard deviation of daily return observation for specific investment horizon for all the indices using their INR total return variant.

The data shown above pertains to the Index and does not in manner indicate performance of any scheme of the Fund.

S&P 500 Top 50 Index has outperformed S&P 500 Index in 7 out of 11 calendar years respectively

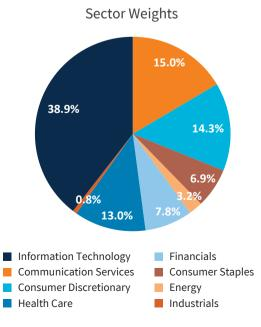


Calendar Year Returns (%)

Source: Bloomberg data as of March 31, 2022; Exchange rate of FBIL are used for conversion of index value from USD to INR. Past performance may or may not sustain in future. The index return are in Total Return Variant. The data shown above pertains to the Index and does not in manner indicate performance of any scheme of the Fund.

S&P 500 Top 50 Index Sector Weightage

The Index potentially aims to provide broad based exposure across all sectors



Top 15 constituents of S&P 500 Top 50 Index

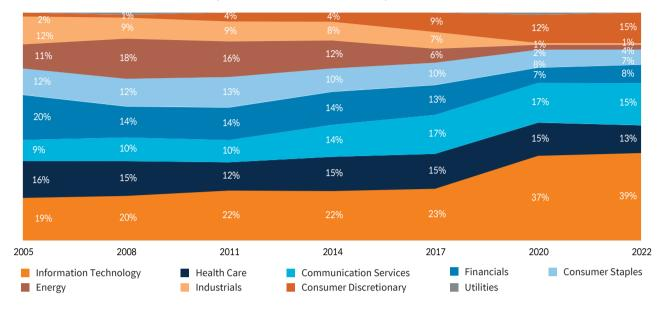
Company Name	Weight (%)
Apple Inc	12.94%
Microsoft Corp	11.05%
Amazon.com Inc	6.82%
Tesla Inc	4.31%
Alphabet Inc Class A	4.00%
Alphabet Inc Class C	3.71%
NVIDIA Corp	3.26%
Berkshire Hathaway Inc	3.09%
Meta Platforms Inc	2.46%
UnitedHealth Group Inc	2.30%
Johnson & Johnson	2.23%
JPMorgan Chase & Co	1.93%
Visa Inc	1.76%
Procter & Gamble Co/The	1.75%
Exxon Mobil Cor	1.67%

Source: Bloomberg data as of March 31, 2022, The GICS* classification is based on S&P Dow Jones Indices Methodology

*Global Industry Classification Standard

Source: Bloomberg data as of March 31, 2022.

S&P 500 Top 50 Index has evolved and will continue to evolve in order to represent the changing dynamics of US mega cap[^] segment.



Sectoral Representation in S&P 500 Top 50 Index : Evolution

Source: The Most Innovative Companies 2021: The Serial Innovation Imperative study, Boston Consulting Group. Selected among over 2,500 companies; Sector as per BCG report Data from 30th September 2005 to 31st March 2022

FUND FACTS



* Redemption cycle for Fund of Fund will be T+5 days which is one day after the ETF pays to the FOF, but within the stipulated 10 Business days. Holiday / Business Day scenario of the underlying to be checked for actual pay out date.

"The S&P 500 Top 50 Index is a product of S&P Dow Jones Indices LLC or its affiliates ("SPDJI") and has been licensed for use by Mirae Asset Investment Managers (India) Private Limited. Standard & Poor's and S&P® are registered trademarks of Standard & Poor's Financial Services LLC ("S&P"); Dow Jones' is a registered trademark of Dow Jones Trademark Holdings LLC ("Dow Jones"); and these trademarks have been licensed for use by SPDJI and sublicensed for certain purposes by Mirae Asset Investment Managers (India) Private Limited. Mirae Asset S&P 500 Top 50 ETF is not sponsored, endorsed, sold or promoted by SPDJI, Dow Jones, S&P, their respective affiliates, and none of such parties make any representation regarding the advisability of investing in such product(s) nor do they have any liability for any errors, omissions, or interruptions of the S&P 500 Top 50 Index."

Statutory Details: Trustee: Mirae Asset Trustee Company Private Limited; Investment Manager: Mirae Asset Investment Managers (India) Private Limited (AMC); Sponsor: Mirae Asset Global Investments Company Limited"

PRODUCT LABELLING __

- To generate long term capital appreciation/income
- Investments predominantly in units of Mirae Asset S&P 500 Top 50 ETF

*Investors should consult their financial advisers, if they are not clear about the suitability of the product.



Follow us on: 😗 🕑 💼 🔞

Mutual Fund investments are subject to market risks, read all scheme related documents carefully.

Ċ	1800-2090-777 (Toll Free) Mon-Sat: 9 am-6 pm	Search Content and	8	Contact your financial advisor or MFD for details
---	---	--	---	---