



WHY BALANCED ADVANTAGE FUND?



Seeks To Reduce Volatility



Dynamic Asset Allocation Strategy



Potential To Provide Better Risk Adjusted Return

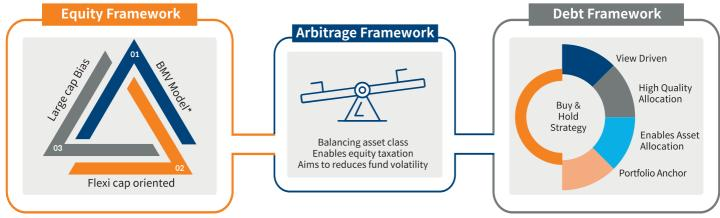


Portfolio Diversification



Auto Rebalance

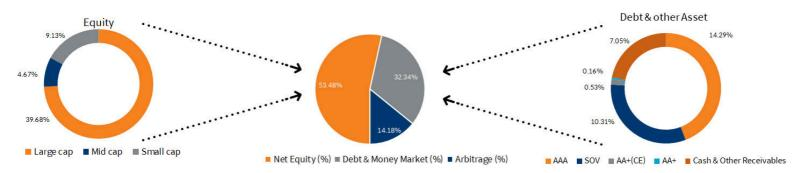
INVESTMENT FRAMEWORK



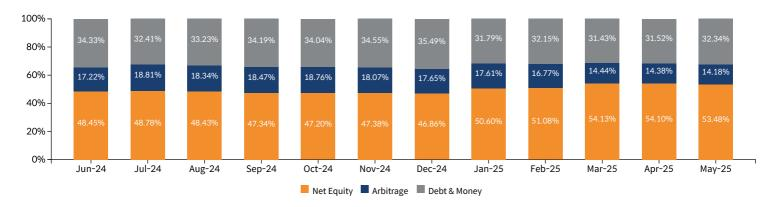
^{*}Business-Management-Valuation

Investment strategy stated above may change from time to time without any notice and shall be in accordance with the strategy as mentioned in the Scheme Information Document. Please read the offer document to know in detail about the asset allocation.

CURRENT ASSET ALLOCATION^



HISTORIC ASSET ALLOCATION



TOP 10 STOCK HOLDING *#

Stocks	Apr 2025	May 2025
HDFC Bank Ltd.	5.62%	5.55%
ICICI Bank Ltd.	3.01%	2.98%
Bharti Airtel Ltd.	2.73%	2.46%
State Bank of India	2.31%	2.42%
Reliance Industries Ltd.	2.35%	2.32%
Infosys Ltd.	2.02%	1.96%
Mahindra & Mahindra Ltd.	1.84%	1.83%
Larsen & Toubro Ltd.	1.56%	1.68%
Axis Bank Ltd.	1.68%	1.65%
Tata Consultancy Services Ltd.	1.63%	1.59%

TOP 10 SECTOR HOLDINGS *#

Sectors	Apr 2025	May 2025
Banks	14.58%	14.44%
IT - Software	5.51%	5.45%
Automobiles	4.33%	4.26%
Pharmaceuticals & Biotechnology	4.86%	3.92%
Finance	3.52%	3.36%
Petroleum Products	3.01%	2.99%
Telecom - Services	3.08%	2.98%
Ferrous Metals	1.93%	2.14%
Cement & Cement Products	1.95%	1.94%
Consumer Durables	1.83%	1.88%

TOP DEBT HOLDINGS*

Holdings	Instrument Type	Rating	% NAV
Power Finance Corporation Ltd.	Corporate Bond	CRISIL AAA	4.26%
7.18% GOI (MD 14/08/2033)	Government Bond	SOV	4.01%
National Bank for Agriculture and Rural Development	Corporate Bond	[ICRA]AAA	2.98%
National Bank for Agriculture and Rural Development	Corporate Bond	CRISIL AAA	1.97%
7.10% GOI (MD 08/04/2034)	Government Bond	SOV	1.96%
REC Ltd.	Corporate Bond	[ICRA]AAA	1.92%
6.79% GOI (MD 07/10/2034)	Government Bond	SOV	1.83%
6.54% GOI (MD 17/01/2032)	Government Bond	SOV	1.38%
Small Industries Development Bank of India	Corporate Bond	CRISIL AAA	1.10%
Bajaj Housing Finance Ltd.	Corporate Bond	CRISIL AAA	0.69%

AVERAGE MATURITY

Upto 1 year	6.24%
1 - 3 years	11.85%
3 - 5 years	1.74%
Above 5 years	11.27%

DEBT RATIOS

Yield to Maturity	6.20%
Average Maturity	4.41 Years
Modified Duration	3.12 Years
Macaulay Duration	3.25 Years

FUND DETAILS



Fund Manager: Mr. Harshad Borawake (Equity portion) (since August 11, 2022) & Mr. Mahendra Jajoo (Debt portion) (since August 11, 2022)



Minimum Investment Amount: ₹5,000/- and in multiples of ₹1/- thereafter. Minimum Additional Application Amount: ₹1,000/- per application and in multiples of ₹1/- thereafter



Plans and options: Regular Plan and Direct Plan with Growth Option and IDCW Option (Payout & Re-investment)



SIP Amount:

Monthly and Quarterly: ₹99/- (multiples of ₹1/- thereafter), minimum 5 in case of Monthly / Quarterly option.

INVESTMENT DETAILS

Allotment Date: 11th August 2022

пППг

Benchmark: Nifty 50 Hybrid Composite Debt 50:50 Index



Net AUM: ₹ 1,854.08 Cr.

#Pursuant to Clause 5.1 of SEBI Master Circular dated June 27, 2024. The sector(s)/stock(s)/issuer(s) mentioned in this presentation do not constitute any research report/recommendation of the same and the fund may or may not have any future position in these sector(s)/stock(s)/issuer(s) For complete portfolio of the scheme, please visit the website https://www.miraeassetmf.co.in/downloads/portfolio.

*Portfolio may or may not remain the same. For complete monthly portfolio, please visit the website: miraeassetmf.co.in/downloads/portfolio.

^Pursuant to Clause 2.7 of Part IV of SEBI Master Circular dated June 27, 2024, the universe of "Mid Cap" shall consist of 101st to 250th company, Large Cap shall consist of top 100 companies, Small Cap shall consist of 251st and onwards companies in terms of full market capitalization.

For further information about other schemes (product labelling and performance of the fund) please visit the website of the AMC: www.miraeassetmf.co.in

PRODUCT LABELLING _

Mirae Asset Balanced Advantage Fund This product is suitable for investors who are seeking*

- To generate long-term capital appreciation/income
- Investment in equity, equity related securities & debt, money market instruments while managing risk through active allocation

*Investors should consult their financial advisors if they are not clear about the suitability of the product.



Scheme Benchmark : Nifty 50 Hybrid Composite Debt 50:50 Index (as per AlMFI Tier I Benchmark)

Benchmark Riskometer

Moderate Risk Moderately
High Risk 10 August 10 A

The risk of the benchmark is High

Distributed By