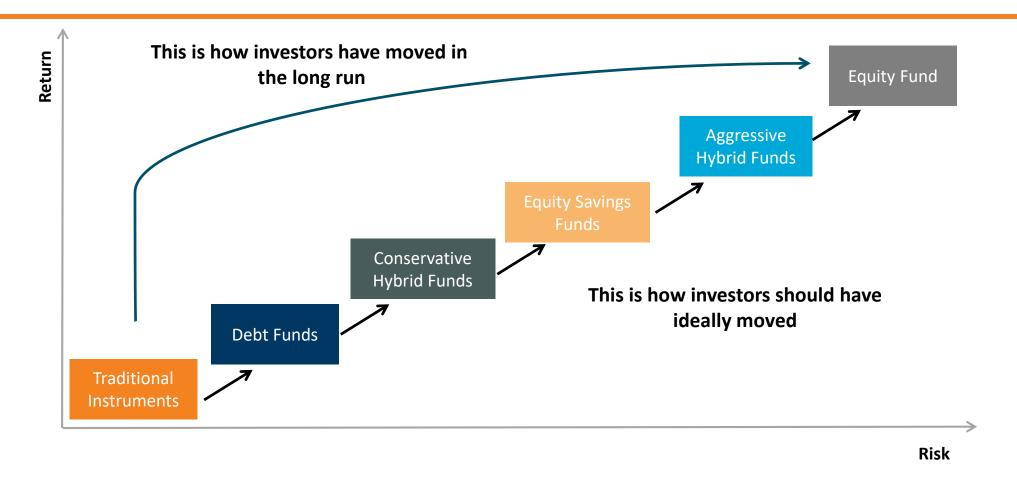


100Kms/ Hr

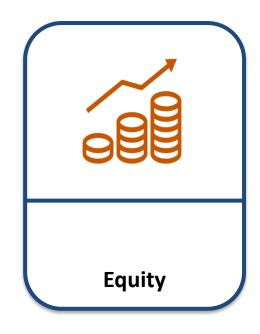
You may reach fast but there is always a risk of Accident



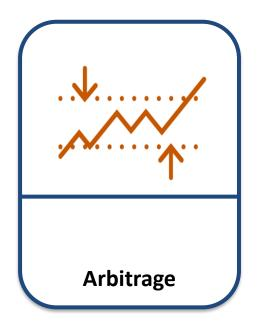
Investors looking for equity exposure but have moderate risk profile or being exposed to equities for the first time may invest through Equity Savings funds.

Note: This is Just For Illustration Purpose. It is always advisable to consult your financial advisor before investing The Risk Return spectrum shown in the graph above broadly explains the risk return spectrum of the category of the funds. The actual risk return spectrum of the scheme in each of the categories mentioned above may or may not be in line with the curve shown above.

A blend of asset classes to make the fund suitable in All Weather







Provide benefit of Lower volatility



Seeks regular Income

About Mirae Asset Equity Savings Fund (MAESF)

Mirae Asset Equity Savings Fund (MAESF)

(An open ended scheme investing in equity, arbitrage and debt)

Investments in Fund

Long only Equities (20% to 45%) Arbitrage Opportunities (20% to 70%) Fixed Income Opportunities (10% to 35%)

Investment Framework[^]

Equity: Invest in growth companies at reasonable valuations for a long term perspective Arbitrage: Employ cash-futures arbitrage aiming for benefiting from price variations <u>Debt</u>: Accrual based strategy in highly rated debt and money market instruments

Why Mirae Asset Equity Savings Fund?

Along with equity and debt exposure, it employs cash-future arbitrage for heading equity exposure, thereby aims to reduce volatility and seeks potential returns.

<u>Fund Inception</u>	<u>Category</u>	<u>Benchmark</u>
17 th December 2018	Equity Savings	NIFTY Equity Savings Index
<u>Goal</u>	<u>Ideal Investment Horizon</u>	<u>Risk Profile</u>
Wealth Creation	1-3 Years	Moderately High

Fund Manager

Equity Portion

Mr. Harshad Borawake



Mr. Vrijesh Kasera



Ms. Bharti Sawant



Debt Portion

Mr. Mahendra Jajoo



Source: Internal and AceMF, 31st March 2024.

[^]The investment Framework stated above may change from time to time without any notice and shall be in accordance with the strategy as mentioned in the Scheme Information Document

About the Fund

Unhedged Equity (20% to 45%)

- Net Long equity exposure provides growth potential
- Fund seeks to follow a large cap* biased strategy

Arbitrage (20% to 70%)

 Seeks to employ cashfutures arbitrage for hedging equity exposure

Fixed Income (10-35%)

 Fund seeks to follow accrual strategies in highly rated securities

- Fund Asset Allocation is managed depending on Market Conditions
- Allocation of Unhedged Equity goes up with valuations getting attractive
- Individual Asset Classes are managed independently with Unique Strategies

Investment Framework



- Invest in companies which have sustainable competitive advantage
- Large cap biased equity allocation which may perform across market cycles and is more liquid
- Sector Agnostic Portfolio



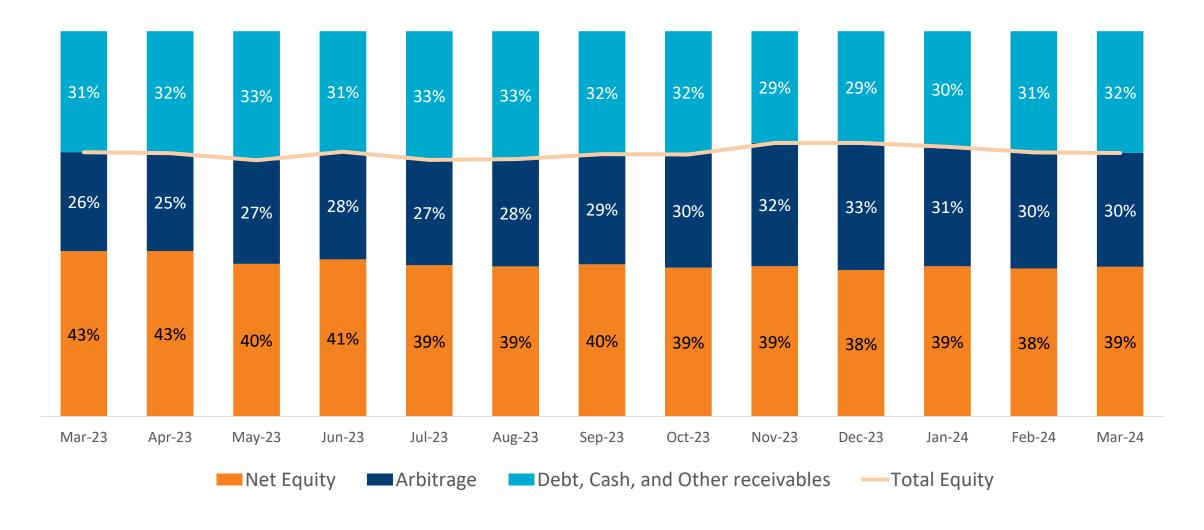
- Aims to generate income by investing in arbitrage opportunities between cash and derivative market and within the derivative segment
- Safety over spreads



- Aims to deliver relatively stable returns with lower volatility following Accrual Strategy
- Seeks to Invest in high quality instruments Only

⁷ Please read the offer document to know in detail about the asset allocation. Consult your financial advisor before investing. For complete portfolio of the scheme, please visit the website https://www.miraeassetmf.co.in/downloads/portfolio. This is the current investment framework which may change in future without prior notice.

Mirae Asset Equity Savings Fund - Asset allocation



MAESF - Equity Investment Framework

The fund follows a strategy with equity within the range of 40% (+/-5%) aiming to take advantage of the market.

The portfolio aims to generate long term growth increasing the equity exposure based on market cycles and valuations

Portfolio is Large cap biased which helps in performing in all market cycles, more liquid and are typically first to react to economic revival

Equity Portfolio - Snapshot

Top 10 Stocks	Equity Exposure	Hedged Portion	Net Equity
HDFC Bank Limited	3.90%	-0.62%	3.28%
Reliance Industries Limited	2.91%	-0.88%	2.02%
State Bank of India	2.70%	-0.72%	1.98%
ICICI Bank Limited	2.39%	0.00%	2.39%
Infosys Limited	2.29%	-0.86%	1.43%
Larsen & Toubro Limited	2.09%	-0.79%	1.29%
Tata Consultancy Services Limited	1.72%	-0.92%	0.80%
Tata Steel Limited	1.72%	-0.0126	0.0045
Sun Pharmaceutical Industries Limited	1.65%	-1.19%	0.46%
Axis Bank Limited	1.64%	-0.33%	1.31%
Others	45.41%	-21.98%	23.43%
Total	68.42%	-29.57%	38.85%

No. of Stocks	103
Hedged	48
Top 10 Holdings	23.01%

^{*}Portfolios may or may not change. Source: Above data as on, 31st March, 2024. The sector(s)/stock(s)/issuer(s) mentioned in this presentation do not constitute any research report/recommendation of the same. For complete portfolio of the scheme please visit https://www.miraeassetmf.co.in/


Attribution - 1 month period

Sectors	MAESF Allocation (%)	Benchmark Allocation (%)	Overweight/ Underweight (%)
Financial Services	36.04	32.89	3.15
Information Technology	8.56	13.92	-5.37
Oil, Gas & Consumable Fuels	8.30	12.91	-4.61
Fast Moving Consumer Goods	5.20	8.26	-3.05
Automobile and Auto Components	8.05	7.29	0.76
Healthcare	4.37	4.44	-0.07
Construction	3.23	4.39	-1.15
Metals & Mining	2.79	3.72	-0.94
Telecommunication	2.34	3.12	-0.78
Power	2.28	2.94	-0.66

The Fund was overweight on sectors such as Financial Services and Automobile and underweight on sectors such as FMCG, IT, Oil, Gas & Consumable fuels etc.

^{*}Portfolios may or may not change. Industry wise classification as recommended by AMFI. Source: Above data as on, 31st March, 2024.

Fixed Income – Investment Philosophy



Debt portion is managed with high quality debt instrument and Sovereign Bonds

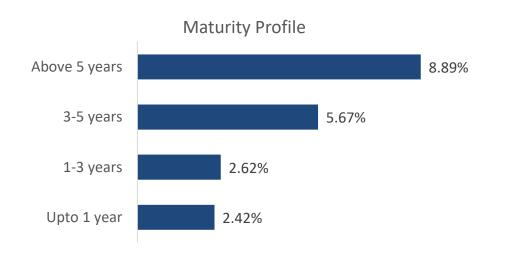
The Fund broadly follows Buy and Hold Strategy

Debt Allocation seeks to generate regular income and lower portfolio risk

Debt Portfolio - Snapshot

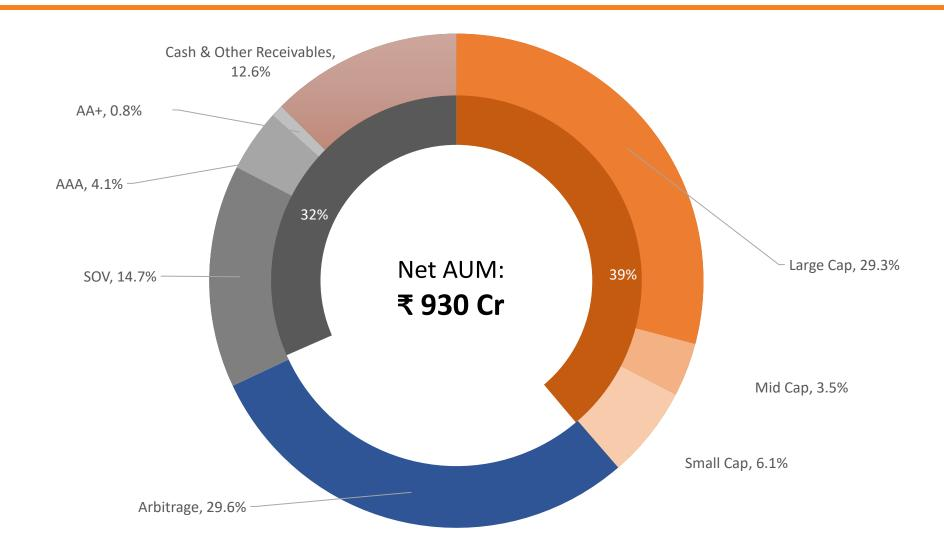
Holdings	Ratings	%
7.18% Government Of India (MD 14/08/2033)	SOVEREIGN	2.93%
7.38% Government Of India (MD 20/06/2027)	SOVEREIGN	2.71%
5.63% Government Of India (MD 12/04/2026)	SOVEREIGN	2.62%
7.06% Government Of India (MD 10/04/2028)	SOVEREIGN	2.15%
6.54% Government Of India (MD 17/01/2032)	SOVEREIGN	2.08%
Power Finance Corporation Limited	CRISIL AAA	1.61%
Mahanagar Telephone Nigam Limited	CRISIL AAA (CE)	1.18%
7.26% Government Of India (MD 06/02/2033)	SOVEREIGN	1.09%
7.26% Government Of India (MD 22/08/2032)	SOVEREIGN	1.09%
Shriram Finance Limited	CRISIL AA+	0.81%

Quants	% Allocation
YTM (Yield to Maturity)	7.23%
Average Maturity	3.33 Years
Modified Duration	2.55 Years
Macaulay Duration	2.65 Years

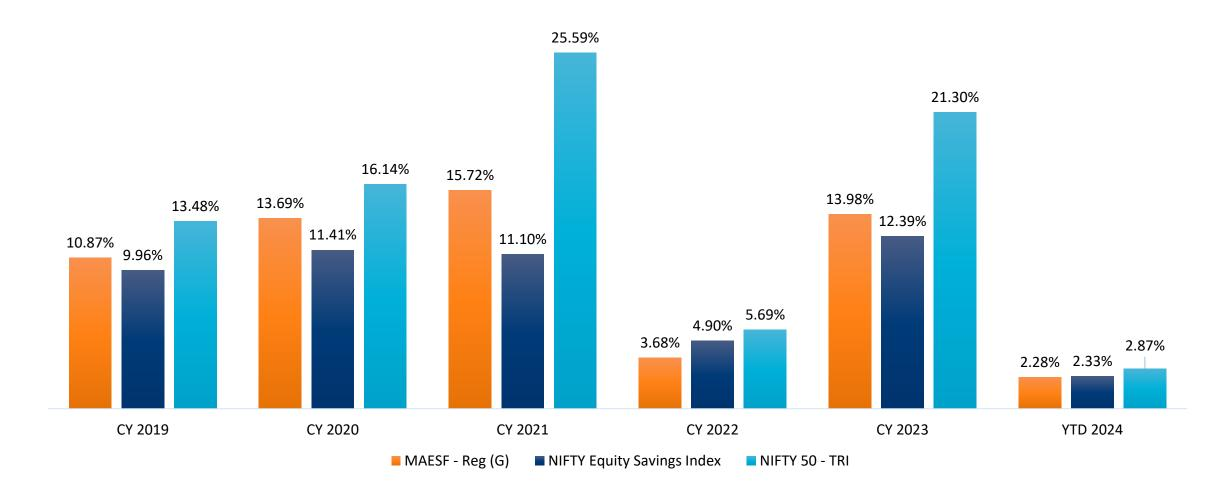


Source: Internal, above data as on, 31st March, 2024. Portfolios may or may not change. For complete portfolio of the scheme please visit - https://www.miraeassetmf.co.in/**Thinly traded/Non traded security

Portfolio Snapshot



Calendar Year Performance



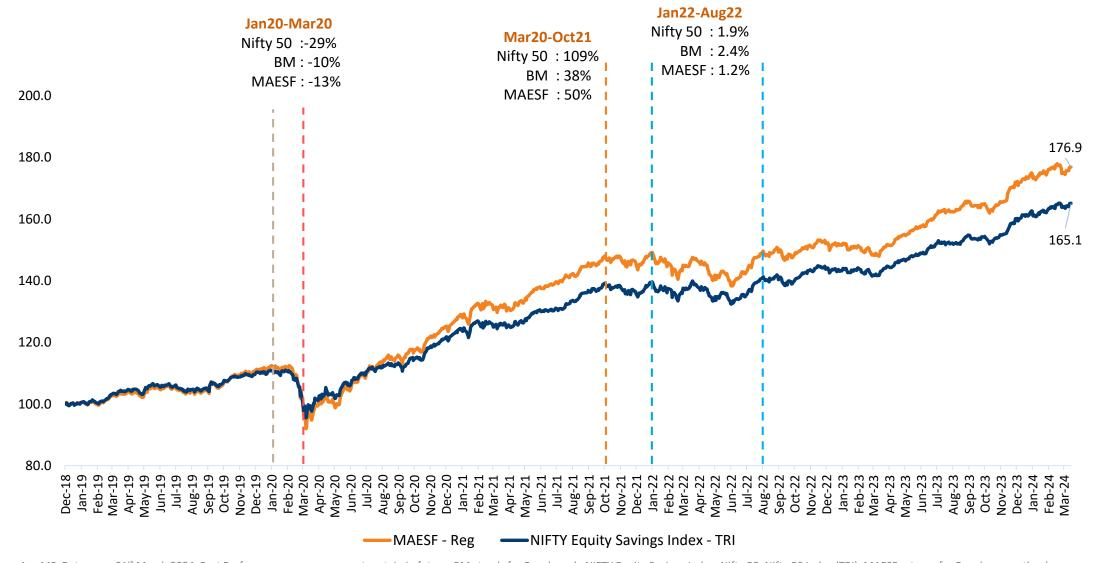
MAESF vs. Benchmark

Rolling returns *since inception of MAESF on daily basis

1 yea	r rolling return	
Return Distribution (1059 Observations) MAESF – Re		Benchmark
Average	11.65%	9.63%
SD*	9.21%	6.54%
=<0 %	5.57%	4.91%
0 to 5%	22.85%	20.30%
5 to 7%	3.87%	11.33%
7 to 10%	13.03%	21.62%
>10%	54.67%	41.83%

Ideal investment horizon of 2-3 years could reduce risk and yield better returns.

Market Cycle – Analysis



Lumpsum Return

	Returns (%)					
Period	Scheme	Scheme Benchmark*	Additional Benchmark**			
Last 1 year	18.18	15.42	8.54			
Last 3 years	10.40	9.52	4.30			
Last 5 years	11.35	9.66	6.15			
Since Inception	11.38	9.94	6.15			
Value of Rs. 10,000 invested Since Inception	17,685 16,508 13,710					
NAV as on 31 st March 2024	₹ 17.6850					
Index Value	Index Value of Scheme benchmark is 5,607.04 and CRISIL 10 Year Gilt Index is 4,557.64					
Date of allotment	18 th Dec 2018					
Scheme Benchmark	Nifty Equity Savings Index*					
Additional Benchmark	CRISIL 10 year Gilt Index**					

Note: 1. Different Plans under the scheme has different expense structure. The reference and details provided here in are of Regular Plan - Growth Option

Fund managers - Equity Portion: Mr. Harshad Borawake (since October 12, 2019), Mr. Vrijesh Kasera (since October 12, 2019), Ms. Bharti Sawant (since December 28, 2020) and Debt Portion: Mr. Mahendra Jajoo (since December 18, 2018)

Source: Ace MF. Data as 31st March 2024. Past Performance may or may not sustained in future. : For computation of since inception returns (%) the allotment NAV has been taken as Rs. 10.00. For performance of other schemes managed by the Fund Managers, refer slide number 20 and 21. Latest available NAV has been taken for return calculation wherever applicable.

Mirae Asset Equity Savings Fund – SIP Report Card

	1 Year	3 Years	5 Years	Since Inception
Total Amount Invested (in Rs)	1,20,000	3,60,000	6,00,000	6,30,000
MKT Value as on 31 st March, 2024 (in Rs.)	1,29,757	4,23,517	8,09,076	8,61,840
Fund Return (%)	15.69	10.91	10.91	11.91
Benchmark* Returns (%)	14.70	10.24	10.52	10.47
Add. Benchmark** Return (%)	8.46	6.03	5.14	5.25

Past Performance may or may not be sustained in future. The above table shows performance since inception for Mirae Asset Equity Savings Fund - Regular Plan - Growth Option. *Benchmark: Nifty Equity Savings Index, **Add. Benchmark: CRISIL 10 Year Gilt Index. For computation of since inception returns (%) the allotment NAV has been taken as Rs. 10.00. 19 The data as on 31st March, 2024. The SIP returns are calculated by XIRR approach assuming investment of Rs 10,000/- on the 1st working day of every month. For performance in SEBI format, refer to slide 18

Performance of other funds managed by same Fund Managers

	lu continu	NAV in Rs. /	AV in Rs. /	Returns (%)			Value of	
Scheme	Inception Date	Index Value	Fund Manager	1 Year	3 Year	5 Year	Since Inception	Rs. 10000 invested^
Mirae Asset Equity Allocator Fund of Fund	21 st September, 2020	21.7300		37.98	18.16	-	24.62	21,730
Nifty 200 Index (TRI)		16,150.91	Ms. Bharti Sawant	38.26	18.40	-	24.94	21,928
S&P BSE Sensex (TRI)**		1,12,993.50		26.50	15.54	-	21.98	20,151
Mirae Asset Aggressive Hybrid Fund (formerly, Mirae Asset Hybrid Equity Fund)	29 th July, 2015	27.6540	Mr. Vrijesh Kasera, Mr. Harshad	26.52	13.72	13.36	12.43	27,654
CRISIL Hybrid 35+65 –Aggressive Index		18,256.45	Borawake and Mr. Mahendra Jajoo	27.28	14.07	14.11	12.37	27,514
S&P BSE Sensex (TRI)**		1,12,993.50		26.50	15.54	15.10	13.34	29,653
Mirae Asset Balanced Advantage Fund	11 th August, 2022	12.3300		22.81	-	-	13.64	12,330
Nifty 50 Hybrid Composite Debt 50:50 Index		14,371.48	Mr. Harshad Borawake Mr. Mahendra Jajoo	18.87	-	-	12.05	12,049
Nifty 50 Index (TRI)**		32,867.23		30.08	-	-	16.42	12,828
Mirae Asset Healthcare Fund	2 nd July, 2018	31.1390		54.78	18.39	23.92	21.84	31,139
S&P BSE Healthcare Index (TRI)		40,284.71	Mr. Vrijesh Kasera	61.27	18.79	20.32	18.20	26,163
S&P BSE Sensex (TRI)**		1,12,993.50		26.50	15.54	15.10	14.99	22,332
Mirae Asset Nifty SDL Jun 2028 Index Fund	31 st March, 2023	10.7253		7.25	-	-	7.23	10,725
Nifty SDL June 2028 Index		1,090.16	Mr. Mahendra Jajoo	7.93	-	-	7.91	10,793
CRISIL 10 Year Gilt Index**		4,557.64		8.54	-	-	8.52	10,854

Source: ACEMF, 31st March 2024. **Alternate Benchmark; Past performances may or may not sustain in future. Refer slide no 22 for more notes. Note: Harshad Borawake is also the fund manager of Mirae Asset Multi Asset Allocation Fund. Pursuant to clause 13.2.2 of SEBI master circular dated May 19, 2023, the scheme is in existence for less than 6 months, hence performance shall not be provided. Please visit the website for more details: https://www.miraeassetmf.co.in/downloads/statutory-disclosure/addendum

^{20 ^}Value of Rs. 10000 invested (in Rs.) Since Inception. Different Plans under the scheme has different expense structure. The reference and details provided herein are of Regular Plan - Growth Option. Latest available NAV has been taken for return calculation wherever applicable.

Product List and Riskometers

Mirae Asset Equity Allocator Fund of Fund

(Fund of Fund - An open ended fund of fund scheme predominantly investing in units of domestic equity ETFs)


PRODUCT LABELLING

Mirae Asset Equity Allocator Fund of Fund is suitable for investors who are seeking*

- To generate long term capital appreciation/income
- Investments predominantly in units of equity Exchange Traded Funds

^{*}Investors should consult their financial advisors if they are not clear about the suitability of the product.





Mirae Asset Healthcare Fund

(Sectoral/Thematic Fund - An open ended equity scheme investing in healthcare and allied sectors)

PRODUCT LABELLING

Mirae Asset Healthcare Fund is suitable for investors who are seeking*

- To generate long term capital appreciation
- Investments in equity and equity related securities of companies benefitting directly or indirectly in Healthcare and allied sector in India

^{*}Investors should consult their financial advisors if they are not clear about the suitability of the product.





Mirae Asset Balanced Advantage Fund

(An open ended dynamic asset allocation fund)

PRODUCT LABELLING

Mirae Asset Balanced Advantage Fund is suitable for investors who are seeking*

- To generate long-term capital appreciation/income
- Investment in equity, equity related securities & debt, money market instruments while managing risk through active allocation

*Investors should consult their financial advisors if they are not clear about the suitability of the product.





Mirae Asset Aggressive Hybrid Fund

(Aggressive Hybrid Fund - An open ended hybrid scheme Investing predominantly in equity and equity related instruments)

PRODUCT LABELLING

Mirae Asset Aggressive Hybrid Fund is suitable for investors who are seeking*

- Capital appreciation along with current income over long term
- Aggressive hybrid fund investing predominantly in equities & equity related instruments with balance exposure to debt & money market instruments

*Investors should consult their financial advisors if they are not clear about the suitability of the product.





Mirae Asset Equity Savings Fund

(An open ended scheme investing in equity, arbitrage and debt)

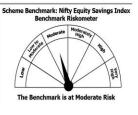
PRODUCT LABELLING —

Mirae Asset Equity Savings Fund is suitable for investors who are seeking*

- Capital appreciation and income distribution
- Investment in equity and equity related instruments, arbitrage opportunities and debt & money market instruments

*Investors should consult their financial advisors if they are not clear about the suitability of the product.





Mirae Asset Nifty SDL June 2028 Index Fund

(An open-ended target maturity Index Fund investing in the constituents of Nifty SDL June 2028 Index. A scheme with relatively high interest rate risk and relatively low credit risk)

PRODUCT LABELLING .

Mirae Asset Nifty SDL June 2028 Index Fund This product is suitable for investors who are seeking*

- Income over long term
- Investment in securities in line with Nifty SDL June 2028 Index to generate comparable returns subject to tracking errors.

*Investors should consult their financial advisors if they are not clear about the suitability of the product.





Mirae Asset Multi Asset Allocation Fund

(An open ended scheme investing in equity, debt and money market instruments, Gold ETFs, Silver ETFs and exchange traded commodity derivatives)

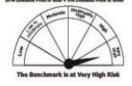
PRODUCT LABELLING

Mirae Asset Multi Asset Fund is suitable for investors who are seeking*

- To generate long term capital appreciation/income
- Investments in equity, debt & money market instruments, commodity ETFs and exchange traded commodity derivatives

*Investors should consult their financial advisors if they are not clear about the suitability of the product.





Scheme Benchmark: 63% SEP BSE 200 TEC + 20% REPTY Shart Burnton Dabi Index

PRC Matrix

Mirae Asset Nifty SDL June 2028 Index Fund

Potential Risk Class Matrix						
Credit Risk → Interest Rate Risk↓	Relatively Low (Class A)	Moderate (Class B)	Relatively High (Class C)			
Relatively Low (Class I)						
Moderate (Class II)						
Relatively High (Class III)	A-III					

Notes for slide 20 & 21:

- 1. Fund managers Mirae Asset Equity Savings Fund: Mr. Vrijesh Kasera & Mr. Harshad Borawake managing since October 12,2019, Ms. Bharti Sawant managing since December 28, 2020 and Mr. Mahendra Jajoo ((Debt Portion) since fund inception.
- 2. Fund Manager Mirae Asset Equity Allocator Fund of Fund: Ms. Bharti Sawant managing the scheme since 21st September, 2020
- 3. Fund manager Mirae Asset Aggressive Hybrid Fund: Mr. Mahendra Jajoo (Debt Portion) (since 8 September, 2016). Mr. Vrijesh Kasera (Since April 01, 2020), Mr. Harshad Borawake (Equity Portion) (April 01, 2020).
- 4. Fund manager of Mirae Asset Healthcare Fund: Mr. Vrijesh Kasera managing the scheme since July, 2018.
- 5. Fund manager of MIrae Asset Balanced Advantage Fund: Mr. Harshad Borawake & Mr. Mahendra Jajoo managing the fund since 22 August 2022.
- 6. Fund Manager of Mirae Asset Nifty SDL Jun 2028 Index Fund: Mr. Mahendra Jajoo managing the fund since 31 March, 2023.
- 7. Fund Manager of Mirae Asset Multi Asset Allocation Fund: Mr. Harshad Borawake (Equity Portion), Mr. Amit Modani (Debt Portion), Mr. Siddharth Srivastava (Dedicated fund manager for Overseas Investments), and Mr. Ritesh Patel (Dedicated fund manager for Commodity Investments) managing the fund since 31st January 2024.

Note: With reference to Clause 17.5 of SEBI Master Circular dated May 19, 2023, disclosure of Potential Risk Class (PRC) Matrix is provided for debt Schemes of Mirae Asset Mutual Fund.

Disclaimer

Statutory Details: Trustee: Mirae Asset Trustee Company Private Limited; Investment Manager: Mirae Asset Investment Managers (India) Private Limited (AMC); Sponsor: Mirae Asset Global Investments Company Limited.

NSE Indices Ltd Disclaimer: NSE INDICES LIMITED do not guarantee the accuracy and/or the completeness of the Index or any data included therein and NSE INDICES LIMITED shall have not have any responsibility or liability for any errors, omissions, or interruptions therein. NSE INDICES LIMITED does not make any warranty, express or implied, as to results to be obtained by the Issuer, owners of the product(s), or any other person or entity from the use of the Index or any data included therein. NSE INDICES LIMITED makes no express or implied warranties, and expressly disclaims all warranties of merchantability or fitness for a particular purpose or use with respect to the index or any data included therein. Without limiting any of the foregoing, NSE INDICES LIMITED expressly disclaim any and all liability for any claims ,damages or losses arising out of or related to the Products, including any and all direct, special, punitive, indirect, or consequential damages (including lost profits), even if notified of the possibility of such damages

The information contained in this document is compiled from third party and publically available sources and is included for general information purposes only. There can be no assurance and guarantee on the yields. Views expressed by the Fund Manager cannot be construed to be a decision to invest. The statements contained herein are based on current views and involve known and unknown risks and uncertainties. Whilst Mirae Asset Investment Managers (India) Private Limited (the AMC) shall have no responsibility/liability whatsoever for the accuracy or any use or reliance thereof of such information. The AMC, its associate or sponsors or group companies, its Directors or employees accepts no liability for any loss or damage of any kind resulting out of the use of this document. The recipient(s) before acting on any information herein should make his/her/their own investigation and seek appropriate professional advice and shall alone be fully responsible / liable for any decision taken on the basis of information contained herein. Any reliance on the accuracy or use of such information shall be done only after consultation to the financial consultant to understand the specific legal, tax or financial implications.

Mutual fund investments are subject to market risks, read all scheme related documents carefully.

For further information about other schemes (product labelling and performance of the fund) please visit the website of the AMC: www.miraeassetmf.co.in

Please consult your financial advisor before investing

