

The flexibility to adjust according to the growth potential.

Small Mid cap cap

Large

cap

Mirae Asset Flexi Cap Fund

An open-ended dynamic equity scheme investing across large cap, mid cap, small cap stocks

February 2024

^Large Cap: 1st-100th company in terms of full market capitalization. Mid Cap: 101st-250th company in terms of full market capitalization. Small Cap: 251st company onwards in terms of full market capitalization.



What are market trends saying

i. Sectoral Divergenceii. Valuations trend longer



Our approach to Flexi Cap

i. Bottoms up – identifying stories ii. The 2012 vs 2022 – impact of conviction iii. Mirae Asset's approach & process

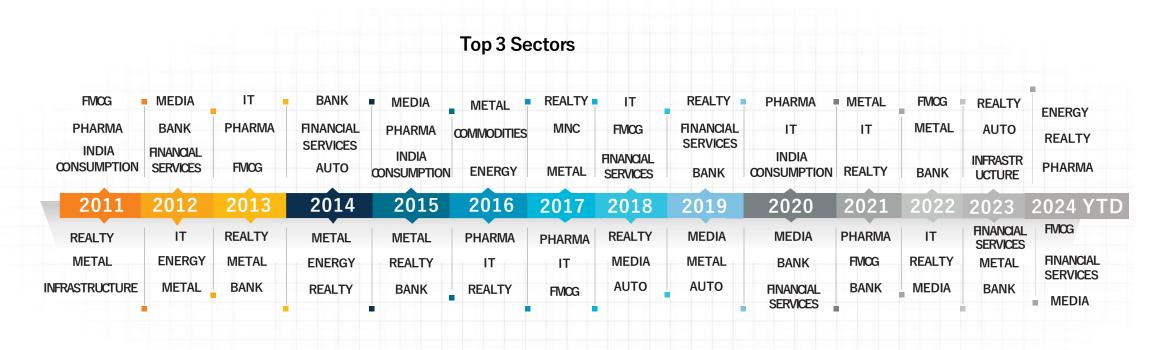
Portfolio Psychographics





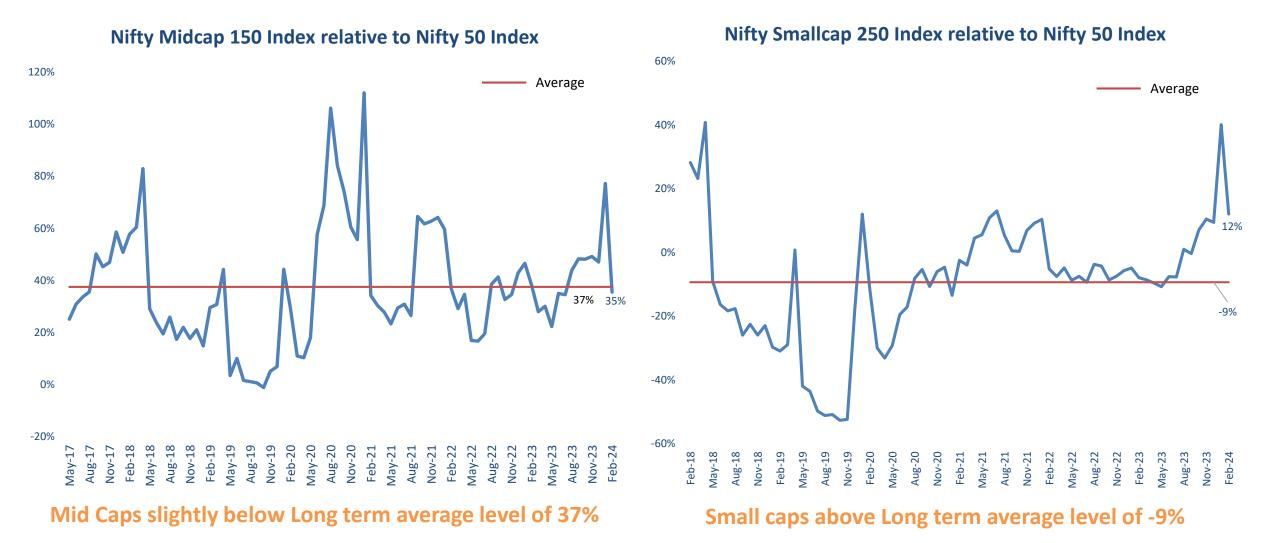
What the market trends say



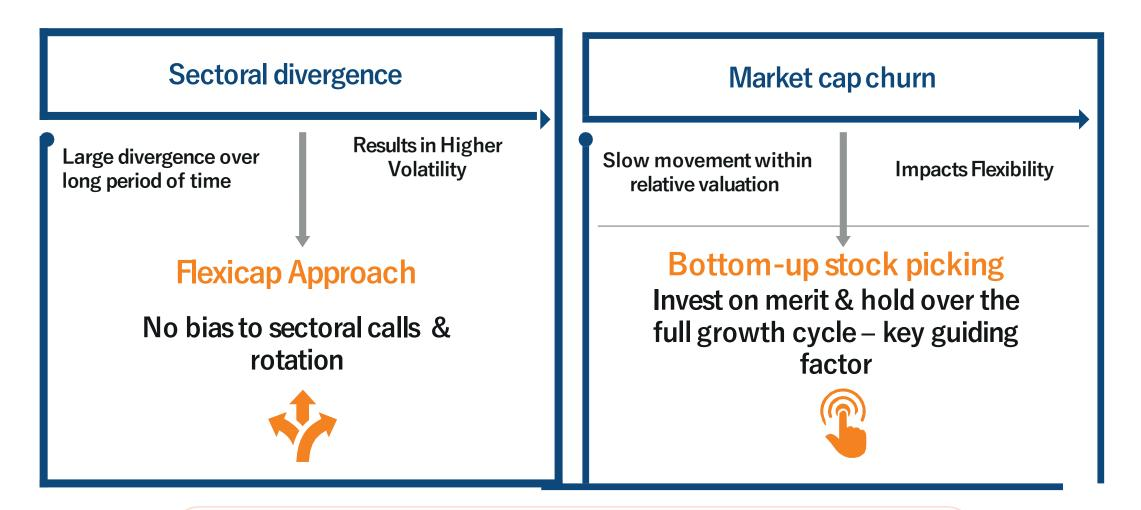


Bottom 3 Sectors

Data Source: Ace MF, Data as on 29th February, 2024. Returns are CAGR From Calendar year 2011-2023 whereas returns for 2024 YTD (Year to Date) is absolute. All the sectors mentioned above are Nifty TRI indices. Past performance may or may not be sustained in the future.



Data Source: Bloomberg. The above data is of 12 months Fwd P/E of Nifty 50 & Nifty Midcap 150 from 31 May 2017 to 29 Feb 2024 and 12 months Fwd P/E of Nifty 50 & Nifty Smallcap 250 from 28 Feb 2018 to 29 Feb 2024. Past performance may or may not be sustained in future

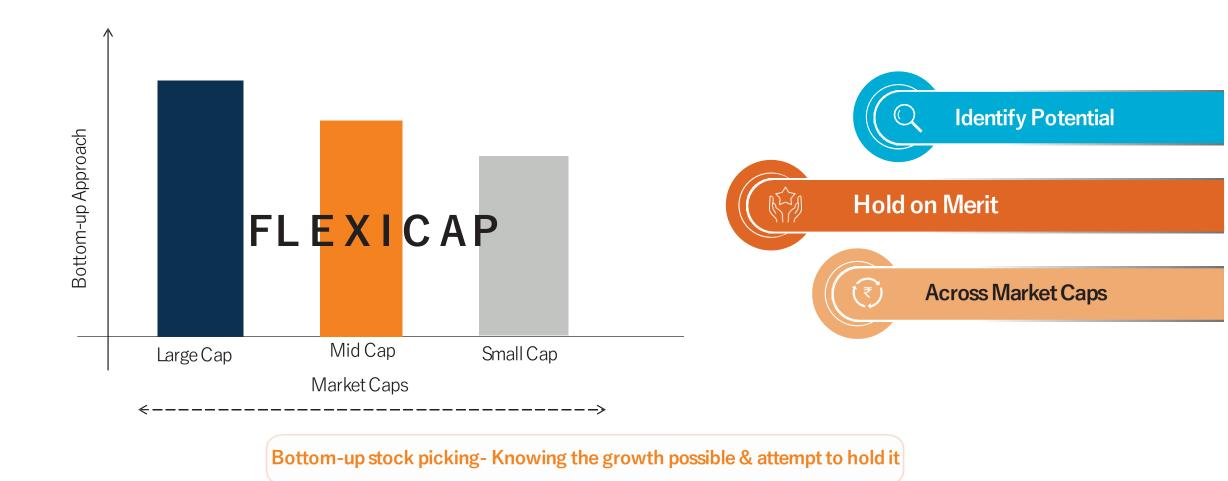


Bottom-up stock selection-Focuses on merit of individual companies to choose the right set

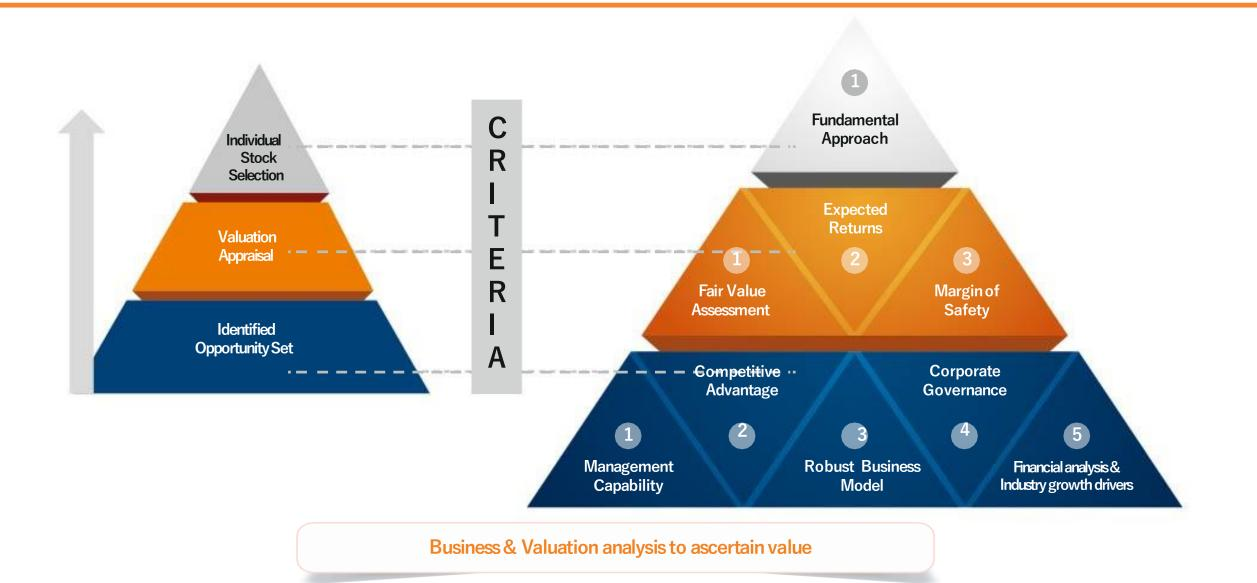
Disclaimer: For information purposes only

Our Approach to Flexi Cap






Disclaimer: Investment strategy stated above may change from time to time without any notice and shall be in accordance with the strategy as mentioned in the Scheme Information Document. For illustration purposes only, not an exhaustive categorization of stocks



Note: Investment strategy stated above may change from time to time without any notice and shall be in accordance with the strategy as mentioned in the Scheme Information Document.



Identified Opportunity Set

Post filtration of investment universe via Bottom-up approach, Opportunity set of ~750 stocks identified.

Blending Qualitative & Quantitative Filters

In house framework mapping quality and quantitative filters like: Change in Valuations, Trends in Earnings, Incremental RoCE etc.

Mirae Asset Flexi Cap Fund Portfolio

Post filtration, the identified universe may make it to the Mirae Asset Flexi Cap Fund portfolio.



Our portfolio strategy is centered around participating in high quality growth businesses, up to a reasonable price and holding the same over an extended period

Source: Internal research. Investment strategy stated above may change from time to time without any notice and shall be in accordance with the strategy as mentioned in the Scheme Information Document.



CORE PORTFOLIO

A core portfolio equity fund for long term goals

BOTTOM-UP APPROACH

Portfolio based on business fundamentals, growth outlook & valuations

GROWTH IDEATION

Staying invested to capture long term growth curves

DIVERSIFICATION

Focus on a diversified set of growth businesses



Note: Non exhaustive & for illustrative purposes only. Investment strategy stated above may change from time to time without any notice and shall be in accordance with the strategy as mentioned in the Scheme Information Document. BMV- Business Management Valuations, GARP: Growth at Reasonable Price **Portfolio Psychographics**

MIRAE ASSET FLEXI CAP FUND

(An open ended dynamic equity scheme investing across large cap, mid cap, small cap stocks)



Investments in Fund

Equity and equity related instruments 65-100% Debt securities and money market instruments 0-35% Units issued by REITs and InvITs 0-10%

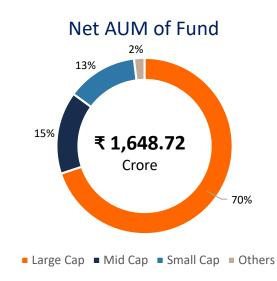
Investment Framework^

Invest in best ideas across Large, Mid and Small caps

Investing in high quality businesses up to a reasonable price and holding the same over an extended period of time

Fund Manager

Mr. Vrijesh Kasera



Dynamic Investment across market capitalization spectrum of large, mid and small caps. Aims to generate long term capital appreciation

Why Mirae Asset Flexi Cap Fund?

Fund Inception	<u>Category</u>	<u>Benchmark</u>	
24 th Feb 2023	Flexi Cap	NIFTY 500 (TRI)	
<u>Goal</u>	Ideal Investment Horizon	<u>Risk Profile</u>	
Wealth Creation	5+ Years	Very High Risk	

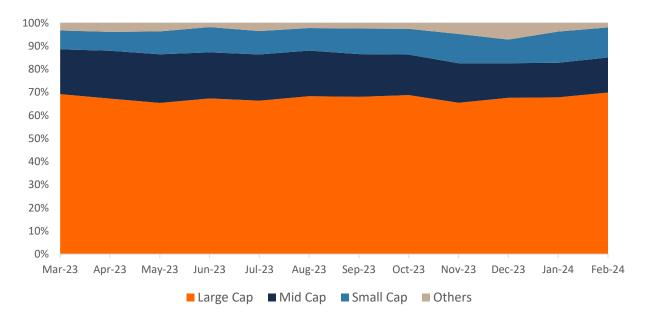
Source: Internal and AceMF, 29th February, 2024.

^The investment Framework stated above may change from time to time without any notice and shall be in accordance with the strategy as mentioned in the Scheme Information Document of the scheme.

Pursuant to Clause 2.7 of Part IV of SEBI Master Circular dated May 19, 2023. the universe of "Large Cap" shall consist of top 100 companies, "Mid Cap" shall consist of 101st to 250th company,, "Small Cap" shall consist of 251st and onwards companies in terms of full market capitalization.

Portfolio Attributes

Historic Market Cap Allocation (%)



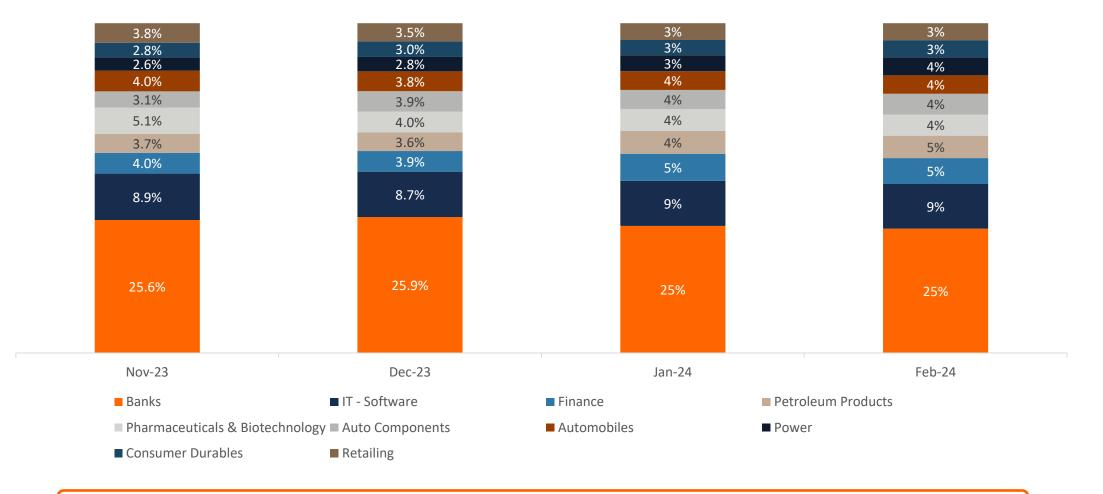
Number of Stocks (Equity)	72
Top 5 Sector Holdings	48.47%
Top 10 Sector Holdings	67.36%

Portfolio Top 10 Holdings	Allocation
HDFC Bank Limited	7.27%
ICICI Bank Limited	5.46%
State Bank of India	4.97%
Larsen & Toubro Limited	3.77%
Reliance Industries Limited	3.68%
Infosys Limited	3.43%
NTPC Limited	3.18%
Axis Bank Limited	2.91%
HCL Technologies Limited	2.13%
Aurobindo Pharma Limited	1.88%
Others	59.4%
Equity Holding Total	98.06%
Cash & Other Receivables	1.94%

Source: AceMF Data as on 29th February, 2024. Past performance and Portfolio may or may not be sustained in future *Pursuant to Clause 2.7 of Part IV of SEBI Master Circular dated May 19, 2023. the universe of "Large Cap" shall consist of top 100 companies, "Mid Cap" shall consist of 101st to 250th company,, "Small Cap" shall consist of 251st and onwards companies in terms of full market capitalization.

MIRAE ASSET

Sector Allocation



Diversification across various sectors

Source: Internal, Data as on 29th February, 2024. The sector(s)/stock(s)/issuer(s) mentioned in this presentation do not constitute any research report/recommendation of the same and the fund may or may not have any future position in these sector(s)/stock(s)/issuer(s).



	Returns (%)			
Period	MAFCF	Benchmark	Additional Benchmark	
1 Year	33.84%	39.71%	28.49%	
Since Inception	32.91%	38.03%	26.89%	
Value of Rs. 10000 invested (in Rs.) Since Inception	13,343	13,864	12,730	
NAV as on 29 th February, 2024	13.343			
Index Value 29 th February, 2024	Index Value of benchmark is 31,499.31 and Nifty 50 Index (TRI) is 32,360.25			
Date of allotment	24 th February 2023			

Past Performance may or may not be sustained in future.

For MAFCF, Benchmark- Nifty 500 TRI. Additional benchmark- Nifty 50 TRI

Note: 1. For computation of since inception returns (%) the allotment NAV has been taken as ₹10.00. The returns are CAGR (Compounded Annualized Growth returns).

NAV (per unit) is at the end of the period

2. Different Plans under the scheme has different expense structure. The reference and details provided herein are of Regular Plan - Growth Option

3. Fund manager: Mr. Vrijesh Kasera

Source: AceMF, Data as on 29th February, 2024.

	Fund NAV/Date of Allotment	1 Year (Return in %)	3 Years (Return in %)	5 Years (Return in %)	Since Inception (Return in %)	Value of Rs. 10000 invested (in Rs.) Since Inception
Mirae Asset Healthcare Fund	Rs. 30.8660	55.07	19.26	24.77	22.01	30,866
S&P BSE Healthcare Index (TRI)*	2nd July 2018	63.52	19.7	21.45	18.52	26,181
S&P BSE Sensex (TRI)**		24.58	15.26	16.5	14.92	21,983
Mirae Asset Aggressive Hybrid Fund^ (formerly known as Mirae Asset Hybrid Equity Fund)	Rs. 27.5680	26.33	13.79	14.66	12.52	27,568
CRISIL Hybrid 35+65 - Aggressive Index*	29th July 2015	26.66	14.11	15.08	12.34	27,184
S&P BSE Sensex (TRI)**		24.58	15.26	16.5	13.27	29,190
Mirae Asset Equity Savings Fund	Rs. 17.6490	18.37	10.48	11.95	11.53	17,649
Nifty Equity Savings Index*	18th Dec 2018	14.94	9.45	10.16	9.89	16,342
CRISIL 10 Year Gilt Index**		9.42	4.36	6.21	6.1	13,607

Past Performance may or may not be sustained in future. Note: 1. Different Plans under the scheme has different expense structure. The reference and details provided herein are of Regular Plan - Growth Option. Source: Internal, Data as on 29th February, 2024.

^Change in the name of scheme from Mirae Asset Hybrid Equity Fund to Mirae Asset Aggressive Hybrid Fund w.e.f 15th December, please refer <u>notice cum addendum no. 62/2023</u> (ctrl + click) *-Scheme Benchmark, **- Additional Scheme Benchmark

For computation of since inception returns (%) the allotment NAV has been taken as Rs. 10. In case, the start / end date of the concerned period is a non-business date (NBD), the NAV of the previous date is considered for computation of returns. Returns below or for 1 year are absolute returns, returns above 1 year are CAGR- Compounded Annualized Growth returns.

Fund managers: Mirae Asset Healthcare Fund: Vrijesh Kasera (Since 02nd July 2018), Mirae Asset Aggressive Hybrid Fund: Mr. Harshad Borawake (Equity Portion) (April 01, 2020), Vrijesh Kasera (Equity Portion) (Since April 01, 2020) & Mr. Mahendra Jajoo (Debt Portion) (since September 08, 2016), Mirae Asset Equity Savings Fund: Mr. Harshad Borawake (since October 12, 2019), Mr. Vrijesh Kasera (since October 12, 2019), Ms. Bharti Sawant (since December 28, 2020) and Mr. Mahendra Jajoo (Debt Portion) (since December 17, 2018)


Mirae Asset Flexi Cap Fund

(An open-ended dynamic equity scheme investing across large cap, mid cap, small cap stocks)

PRODUCT LABELLING

Mirae Asset Flexi Cap Fund is suitable for investors who are seeking*

- To generate long term appreciation / income
- · Investment in equity and equity related instruments across market capitalization spectrum of large cap, mid cap, small cap companies.
- *Investors should consult their financial advisors if they are not clear about the suitability of the product.



Mirae Asset Healthcare Fund


(Sectoral/Thematic Fund - An open ended equity scheme investing in healthcare and allied sectors)

PRODUCT LABELLING

Mirae Asset Healthcare Fund is suitable for investors who are seeking*

- To generate long term capital appreciation
- Investments in equity and equity related securities of companies benefitting directly or indirectly in Healthcare and allied sector in India

*Investors should consult their financial advisors if they are not clear about the suitability of the product.



Mirae Asset Aggressive Hybrid Fund (formerly known as Mirae Asset Hybrid Equity Fund)


(Aggressive Hybrid Fund - An open ended hybrid scheme Investing predominantly in equity and equity related instruments)

PRODUCT LABELLING

Mirae Asset Aggressive Hybrid Fund is suitable for investors who are seeking*

- Capital appreciation along with current income over long term
- Aggressive hybrid fund investing predominantly in equities & equity related instruments with balance exposure to debt & money market instruments

*Investors should consult their financial advisors if they are not clear about the suitability of the product.



Mirae Asset Equity Savings Fund


(An open ended scheme investing in equity, arbitrage and debt)

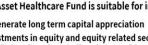
PRODUCT LABELLING

Mirae Asset Equity Savings Fund is suitable for investors who are seeking*

- Capital appreciation and income distribution
- Investment in equity and equity related instruments, arbitrage opportunities and debt & money market instruments

*Investors should consult their financial advisors if they are not clear about the suitability of the product.





will be at Very High Risk

Statutory Details: Trustee: Mirae Asset Trustee Company Private Limited; Investment Manager: Mirae Asset Investment Managers (India) Private Limited (AMC); Sponsor: Mirae Asset Global Investments Company Limited.


NSE Indices Ltd Disclaimer: NSE INDICES LIMITED do not guarantee the accuracy and/or the completeness of the Index or any data included therein and NSE INDICES LIMITED shall have not have any responsibility or liability for any errors, omissions, or interruptions therein. NSE INDICES LIMITED does not make any warranty, express or implied, as to results to be obtained by the Issuer, owners of the product(s), or any other person or entity from the use of the Index or any data included therein. NSE INDICES LIMITED makes no express or implied warranties, and expressly disclaims all warranties of merchantability or fitness for a particular purpose or use with respect to the index or any data included therein. Without limiting any of the foregoing, NSE INDICES LIMITED expressly disclaim any and all liability for any claims ,damages or losses arising out of or related to the Products, including any and all direct, special, punitive, indirect, or consequential damages (including lost profits), even if notified of the possibility of such damages

The information contained in this document is compiled from third party and publicly available sources and is included for general information purposes only. There can be no assurance and guarantee on the yields. Views expressed by the Fund Manager cannot be construed to be a decision to invest. The statements contained herein are based on current views and involve known and unknown risks and uncertainties. Whilst Mirae Asset Investment Managers (India) Private Limited (the AMC) shall have no responsibility/liability whatsoever for the accuracy or any use or reliance of such information. The AMC, its associate or sponsors or group companies, its Directors or employees accepts no liability for any loss or damage of any kind resulting out of the use of this document. The recipient(s) before acting on any information herein should make his/her/their own investigation and seek appropriate professional advice and shall alone be fully responsible / liable for any decision taken on the basis of information contained herein. Any reliance on the accuracy or use of such information shall be done only after consultation to the financial consultant to understand the specific legal, tax or financial implications.

Mutual fund investments are subject to market risks, read all scheme related documents carefully.

For further information about other schemes (product labelling and performance of the fund) please visit the website of the AMC: <u>www.miraeassetmf.co.in</u>

Please consult your financial advisor or mutual fund distributor before investing





Please consult your financial advisor or Mutual Fund Distributor before investing



