Mirae Asset Silver ETF

(An open-ended scheme replicating/tracking Domestic Price of Silver)



What do you already know about silver ?







Hedge Against Inflation

Store of Value*

Industrial Demand

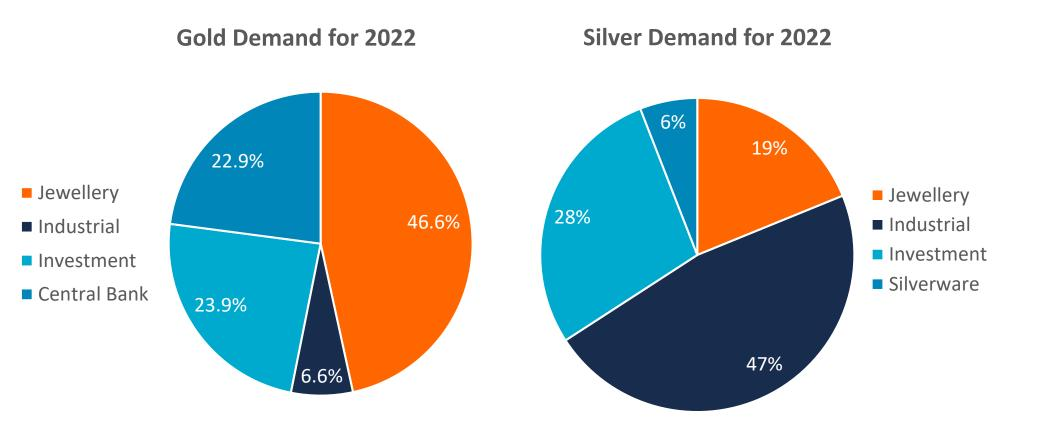


Precious Metal



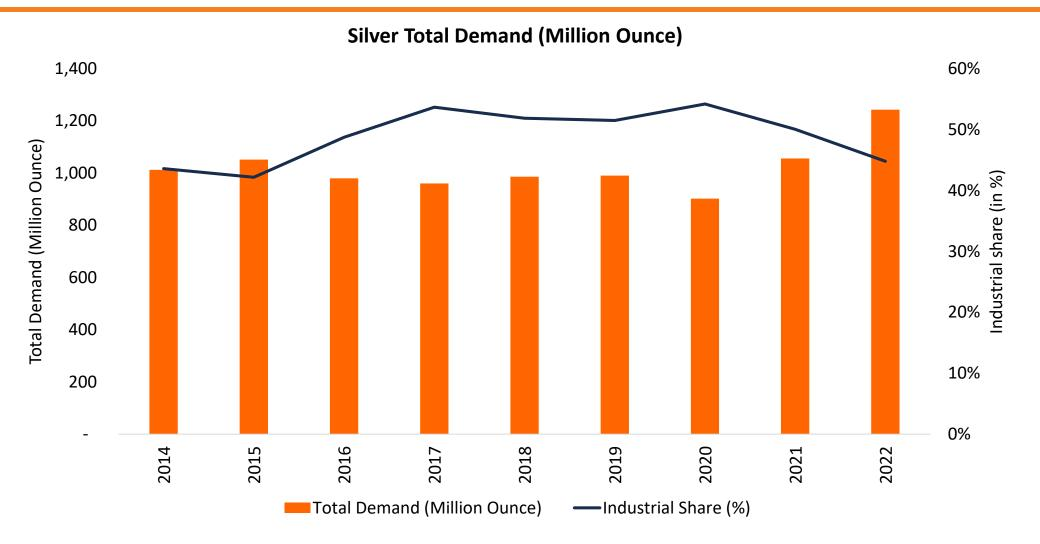
Diversification

Silver may be more tied to the global economy than gold

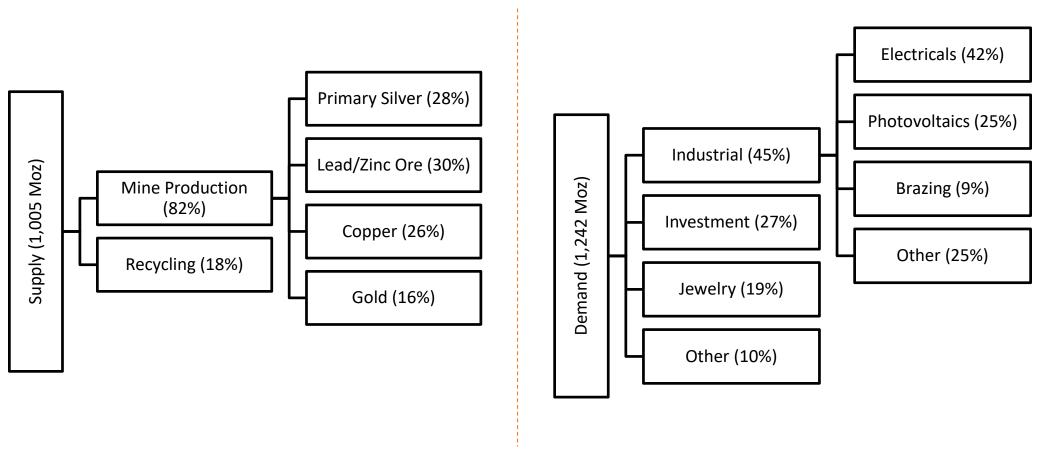


Around 50% of silver demand comes from heavy industry & higher technology, as a result, silver is more sensitive to economic changes than gold, when economies take off, demand tends to grow for silver

Industrial demand for silver has remain elevated over time

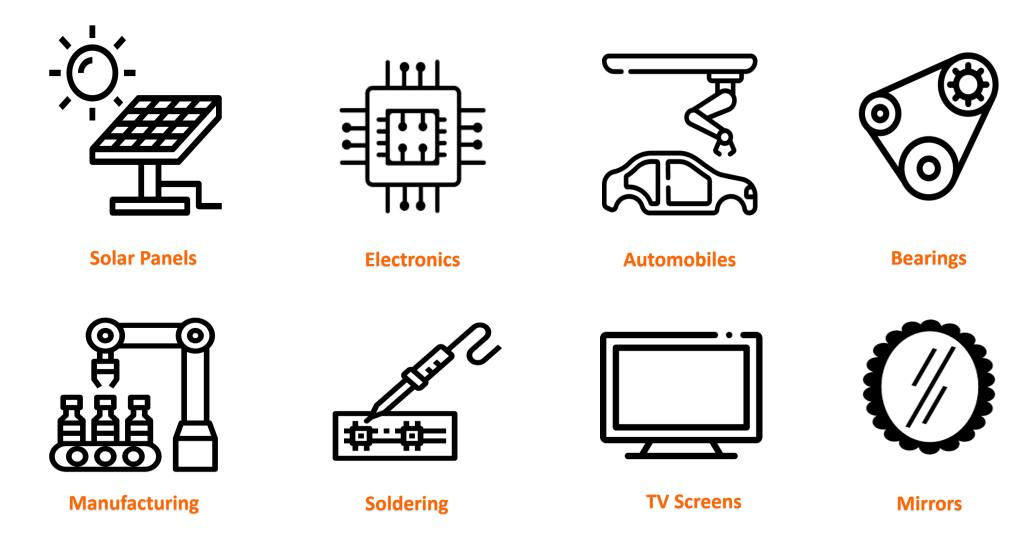


2022 : Supply and demand sources for silver

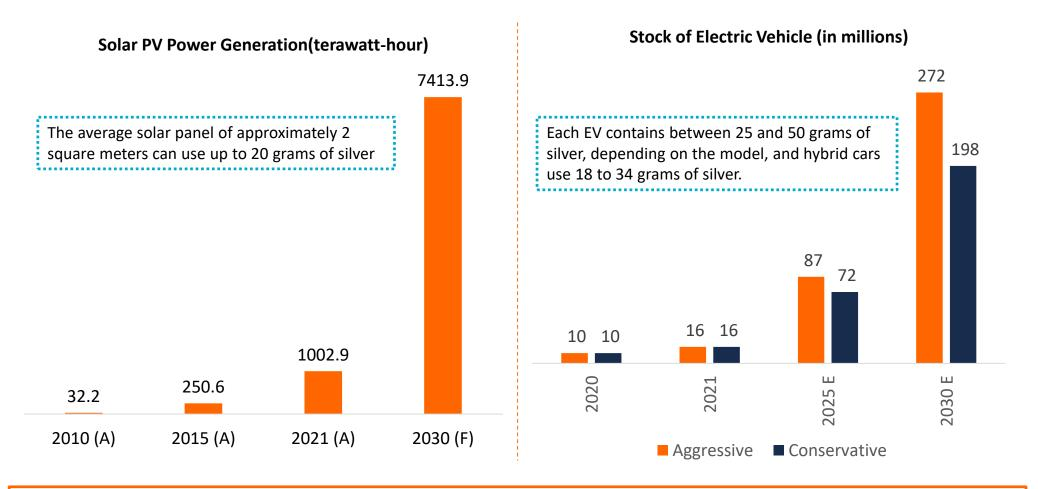


While majority of silver was result of by-product from other metals, demand for the metal in 2022 outstrip total supply for 2022

Multiple usage of silver across industries



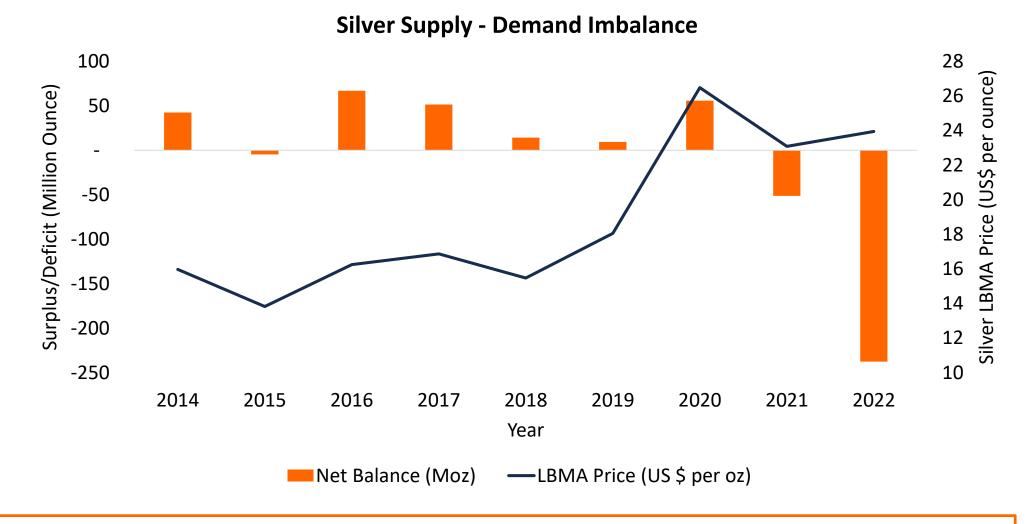
Push to solar energy and electric vehicles can give boost to demand for silver



Silver being one of the best conductors of electricity is expected to see incremental demand due to its usage in photovoltaics cells (solar panel) and electric vehicle adoption

Source: Data as on December 30, 2021, International Energy Agency, Solar PV outlook and Electric Vehicle Outlook for 2022. Actual (A), Estimate (E) and Forecast (F). Silver Institute

Deficit of 237 million ounce in 2022, most likely an all-time record



Combined deficit of 2021 and 2022 more than offsets the cumulative surpluses of the previous 8 years

Source: Data as on December 30, 2022, World Gold Council, Silver Institute, Morgan Stanley. LBMA : London Bullion Market Association

Silver acts as a hedge against dollar price movement



Source: Data as on April 30, 2023, Bloomberg, LBMA prices are US \$ per ounce for silver. ; Exchange rate of FBIL are used for conversion of index value from USD to INR. Past performance may or may not sustain in future. The index return are in Total Return Variant. The data shown above pertains to the index and does not in manner indicate performance of any scheme of the Fund

Periodic performance comparison and correlation

Index Name	Silver LBMA (INR)	Nifty 50 Index	Gold LBMA AM (INR)	Nifty 5 Yr – G-Sec Index	
Since Inception	11.8%	17.5%	12.3%	-	
15 Years	7.7%	10.0%	10.7%	8.1%	
10 Years	4.3%	13.2%	7.3%	7.9%	
7 Years	7.9%	14.1%	9.7%	7.5%	
5 Years	13.1%	12.3%	13.0%	7.9%	
3 Years	20.8%	23.8%	8.0%	4.8%	
2 Years	2.8%	12.5%	11.3%	4.1%	
1 Years	13.0%	6.9%	10.8%	6.1%	
6 months	28.3%	0.5%	20.1%	5.0%	
3 months	7.8%	2.4%	4.1%	2.6%	
Particular	Silver LBMA (INR)	Nifty 50 Index	Gold LBMA AM (INR)	Nifty 5 Yr – G-Sec Index	
Correlation	1.00	0.10	0.73 -0.02		

Silver has historically shown lower correlation with equity & debt whereas it has higher correlation with the gold

Source: Data as on April 30, 2023, Bloomberg, LBMA prices are US \$ per ounce for silver. ; Exchange rate of FBIL are used for conversion of index value from USD to INR. Past performance may or may not sustain in future. The index return are in Total Return Variant. The data shown above pertains to the index and does not in manner indicate performance of any scheme of the Fund. Since Inception is 31sr Dec 1999. LBMA AM Gold prices are price declared in the morning trading session of London Bullion Market Association.

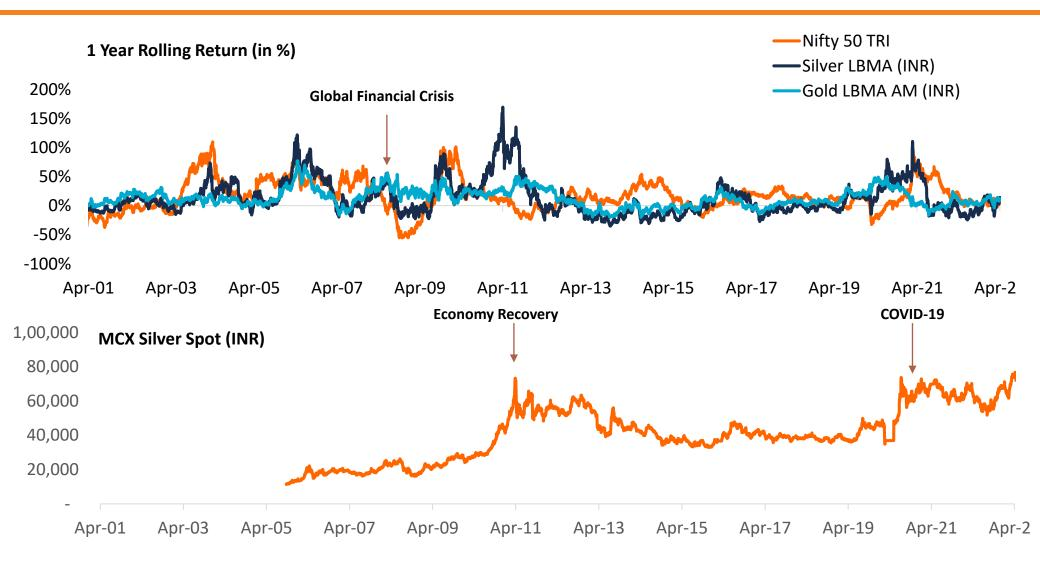
Calendar year wise performance comparison

СҮ	Silver LBMA (INR)	Gold LBMA AM (INR)	Nifty 50 TRI	СҮ	Silver LBMA (INR)	Gold LBMA AM (INR)	Nifty 50 TRI
2000	-7.8%	0.7%	-13.4%	2012	9.3%	8.7%	29.4%
2001	1.8%	4.5%	-15.1%	2013	-26.4%	-18.4%	8.1%
2002	2.9%	23.6%	5.3%	2014	-16.2%	2.1%	32.9%
2003	21.4%	15.6%	76.6%	2015	-9.4%	-7.2%	-3.0%
2004	9.2%	0.3%	13.0%	2016	20.4%	11.8%	4.4%
2005	34.0%	21.1%	38.6%	2017	-2.3%	5.2%	30.3%
2006	43.4%	21.6%	41.9%	2018	0.1%	7.9%	4.6%
2007	2.0%	17.3%	56.8%	2019	19.2%	21.4%	13.5%
2008	-10.1%	27.1%	-51.3%	2020	50.4%	27.3%	16.1%
2009	51.7%	23.0%	77.6%	2021	-11.4%	-2.1%	25.6%
2010	73.1%	22.6%	19.2%	2022	15.6%	10.9%	5.7%
2011	9.4%	32.7%	-23.8%	2023 YTD	2.2%	8.1%	-0.1%

Silver has outperformed Nifty 50 Index in 11/23 calendar years, more importantly it has outperformed Nifty 50 index in 5/6 calendar year in which Nifty 50 Index has generated negative returns

Source: Data as on April 30, 2023, Bloomberg, LBMA prices are US \$ per ounce for silver. ; Exchange rate of FBIL are used for conversion of index value from USD to INR. Past performance may or may not sustain in future. The index return are in Total Return Variant. The data shown above pertains to the index and does not in manner indicate performance of any scheme of the Fund. LBMA AM Gold prices are price declared in the morning trading session of London Bullion Market Association.

Among precious metals, silver stands out with several driving factors



Source: Data as on April 30, 2023, Bloomberg, LBMA prices are US \$ per ounce for silver. ; Exchange rate of FBIL are used for conversion of index value from USD to INR. Past performance may or may not sustain in future. The index return are in Total Return Variant. The data shown above pertains to the index and does not in manner indicate performance of any scheme of the Fund. LBMA AM Gold prices are price declared in the morning trading session of London Bullion Market Association.

Silver potentially appears to be attractive relative to gold



Based on historical long-term average (LTA) gold is relatively over-valued compared to silver. Gold silver ratio is at 83.90x i.e. 1.35σ away from the mean.

Source: Data as on April 30, 2023, Bloomberg, LBMA prices are US \$ per ounce for silver. ; Exchange rate of FBIL are used for conversion of index value from USD to INR. Past performance may or may not sustain in future. The index return are in Total Return Variant. The data shown above pertains to the index and does not in manner indicate performance of any scheme of the Fund

Why you may consider investing in the fund?

- Traditionally silver has been used for store of value as it has maintained its utility like gold.
- ✓ Silver has a tendency to act as hedge against the inflation and rising dollar
- Unlike gold, silver's utility in industrial/manufacturing allows one to take exposure during the economic expansion or rise in manufacturing activity
- ✓ For last two years, i.e. 2021 and 2022, the demand for silver has exceeded the supply, however, the price has not moved significantly due to other macro-factors. Cooling down of these factors will bring back attention to supply deficit
- With increased adoption of Solar Energy and Electric Vehicles, one can potentially expect for structural rise in the demand of silver in the long run
- ✓ Gold-Silver Ratio currently indicates that silver might be more attractive for potential investors

Scheme Details

Particulars	Mirae Asset Silver ETF			
Type of Scheme	(An open-ended scheme replicating/tracking Domestic Price of Silver)			
Benchmark	Domestic Price of Physical Silver (based on London Bullion Market association (LBMA) Silve daily spot fixing price.)			
Fund Manager	Mr. Ritesh Patel			
Minimum Investment during NFO	5,000/- and in multiples of 1/- thereafter.			
Taxation	Debt			
Exit Load	Nil			

THANK YOU



Disclaimers

NSE Indices Ltd Disclaimer: Every person who desires to apply for or otherwise acquire any Units of the Mutual Fund may do so pursuant to independent inquiry, investigation and analysis and shall not have any claim against the Exchange whatsoever by reason of any loss which may be suffered by such person consequent to or in connection with such subscription /acquisition whether by reason of anything stated or omitted to be stated herein or any other reason whatsoever.

BSE/NSE Disclaimer: Every person who desires to apply for or otherwise acquires any unit of this Fund may do so pursuant to independent inquiry, investigation and analysis and shall not have any claim against the Exchange whatsoever by reason of any loss which may be suffered by such person consequent to or in connection with such subscription/ acquisition whether by reason of anything stated or omitted to be stated herein or any other reason whatsoever

Statutory Details: Trustee: Mirae Asset Trustee Company Private Limited; Investment Manager: Mirae Asset Investment Managers (India) Private Limited (AMC); Sponsor: Mirae Asset Global Investments Company Limited.

The information contained in this document is compiled from third party and publically available sources and is included for general information purposes only. There can be no assurance and guarantee on the yields. Views expressed by the Fund Manager cannot be construed to be a decision to invest. The statements contained herein are based on current views and involve known and unknown risks and uncertainties. Whilst Mirae Asset Investment Managers (India) Private Limited (the AMC) shall have no responsibility/liability whatsoever for the accuracy or any use or reliance thereof of such information. The AMC, its associate or sponsors or group companies, its Directors or employees accepts no liability for any loss or damage of any kind resulting out of the use of this document. The recipient(s) before acting on any information herein should make his/her/their own investigation and seek appropriate professional advice and shall alone be fully responsible / liable for any decision taken on the basis of information contained herein. Any reliance on the accuracy or use of such information to the financial consultant to understand the specific legal, tax or financial implications.

Mutual fund investments are subject to market risks, read all scheme related documents carefully.

For further information about other schemes (product labelling and performance of the fund) please visit the website of the AMC: www.miraeassetmf.co.in

Please consult your financial advisor or mutual fund distributor before investing

PRODUCT LABELLING -

Mirae Asset Silver ETF is suitable for investors who are seeking*

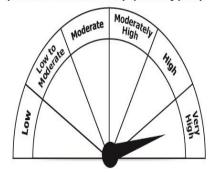
- Investors seeking returns that are in line with the performance of silver over the long term, subject to tracking errors.
- Investments in physical silver of 99.9% purity (fineness).

*Investors should consult their financial advisors if they are not clear about the suitability of the product.



Investors understand that their principal will be at Very High Risk

Scheme Benchmark: Price of silver (based on LBMA Silver daily spot fixing price).



The Benchmark is at Very High Risk