

SCHEME INFORMATION DOCUMENT

SECTION I

Mirae Asset BSE Select IPO ETF Fund of Fund

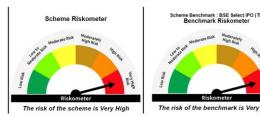
(An open-ended fund of fund scheme investing in units of Mirae Asset BSE Select IPO ETF)

PRODUCT LABELLING.

Mirae Asset BSE Select IPO ETF Fund of Fund This product is suitable for investors who are seeking*

- Investments predominantly in units of Mirae Asset BSE Select IPO ETF
- . To generate long-term capital appreciation/income

*Investors should consult their financial advisors if they are not clear about the suitability of the product



The above riskometer is as on April 30, 2025. For latest riskometer, investors may refer to the Monthly Portfolios disclosed on the website of the Fund viz. www.miraeassetmf.co.in

Continuous Offer for units at NAV based prices

Mirae Asset Mutual Fund

Investment Manager: Mirae Asset Investment Managers (India) Private Limited

CIN: U65990MH2019PTC324625

Trustee: Mirae Asset Trustee Company Private Limited

CIN: U65191MH2007FTC170231

Registered & Corporate Office:

Unit No.606, Windsor Building, Off. C.S.T Road, Kalina, Santacruz (East), Mumbai – 400098

Tel. No.: 022-678 00 300 Fax No.: 022- 6725 3940 - 47

Website: www.miraeassetmf.co.in E-mail: miraeasset@miraeassetmf.co.in

The particulars of the Scheme have been prepared in accordance with Securities and Exchange Board of India (Mutual Funds) Regulations, 1996 (hereinafter referred to as SEBI (Mutual Funds) Regulations) as amended till date and filed with SEBI, along with Due Diligence Certificate from the Asset Management Company. The units being offered for public subscription have not been approved or recommended by SEBI nor has SEBI certified the accuracy or adequacy of the SID.

The Scheme Information Document sets forth concisely the information about **Mirae Asset BSE Select IPO ETF Fund of Fund** that a prospective investor ought to know before investing. Before investing, the investor should also ascertain about any further changes to this SID after the date of this Document from the Mutual Fund/ Investor Service Centers/ Website/ Distributors or Brokers.

The Investors are advised to refer to the Statement of Additional Information (SAI) for details of Mirae Asset Mutual Fund, standard risk factors, special considerations, tax and legal issues and general information on www.miraeassetmf.co.in

SAI is incorporated by reference (is legally a part of the SID). For a free copy of the current SAI, please contact your nearest Investor Service Centre or log on to our website.

The SID (Section I and II) should be read in conjunction with SAI and not in isolation.

This SID is dated May 31, 2025



Table of Contents

	ION 1	
	I. HIGHLIGHTS/SUMMARY OF THE SCHEME	
	DILIGENCE BY THE ASSET MANAGEMENT COMPANY	
PART	II. INFORMATION ABOUT THE SCHEME	9
A.	HOW WILL THE SCHEME ALLOCATE ITS ASSETS?	9
В.	WHERE WILL THE SCHEME INVEST?	
C.	WHAT ARE THE INVESTMENT STRATEGIES?	
D.	HOW WILL THE SCHEME BENCHMARK ITS PERFORMANCE?	
E.	WHO MANAGES THE SCHEME?	
F.	HOW IS THE SCHEME DIFFERENT FROM EXISTING SCHEMES OF THE MUTUAL FUND?	14
G.	HOW HAS THE SCHEME PERFORMED?	
H.	ADDITIONAL SCHEME RELATED DISCLOSURES	16
PAR	RT III- OTHER DETAILS	16
A.	COMPUTATION OF NAV	
В.	NEW FUND OFFER (NFO) EXPENSES	
C.	ANNUAL SCHEME RECURRING EXPENSES	18
D. L	OAD STRUCTURE	20
I.	INTRODUCTION	
A.	DEFINITIONS/INTERPRETATION	
В.	RISK FACTORS	
C.	RISK MITIGATION MEASURES FOR UNDERLYING SCHEMES	
II.	INFORMATION ABOUT THE SCHEME:	27
A.	WHERE WILL THE SCHEME INVEST	
В.	WHAT ARE THE INVESTMENT RESTRICTIONS?	
C.	FUNDAMENTAL ATTRIBUTES	
D.	INDEX METHODOLOGY OF BSE SELECT IPO INDEX	
E.	OTHER SCHEME SPECIFIC DISCLOSURES:	
III. (OTHER DETAILS	47
A.	DETAILS OF UNDERLYING FUND	
В.	PERIODIC DISCLOSURES	
C.	TRANSPARENCY/NAV DISCLOSURE	50
D.	TRANSACTION CHARGES AND STAMP DUTY	
E.	ASSOCIATE TRANSACTIONS	
F.	TAXATION	
G.	RIGHTS OF UNITHOLDERS	
H.	LIST OF OFFICIAL POINTS OF ACCEPTANCE	
I.	PENALTIES, PENDING LITIGATION OR PROCEEDINGS, FINDINGS OF INSPECTI	
INV	ESTIGATIONS FOR WHICH ACTION MAY HAVE BEEN TAKEN OR IS IN THE PROCESS OF BEIN	G TAKEN
BY	ANY REGULATORY AUTHORITY	53



Part I. HIGHLIGHTS/SUMMARY OF THE SCHEME

Sr. No.	Title	Description
I.	Name of the scheme	Mirae Asset BSE Select IPO ETF Fund of Fund
II.	Category of the Scheme	Fund of Funds – Domestic (FOF)
III.	Scheme type	An open-ended fund of fund scheme investing in units of Mirae Asset BSE Select IPO ETF
IV.	Scheme code	MIRA/O/O/FOD/24/12/0081
V.	Investment objective	The investment objective of the scheme is to provide long-term capital appreciation from a portfolio investing in units of Mirae Asset BSE Select IPO ETF. The Scheme does not guarantee or assure any returns.
		There is no assurance that the investment objective of the Scheme will be achieved.
VI.	Liquidity Facility	The Scheme offers units for purchases/switch-ins and redemptions/switch-outs at NAV based prices on all business days on an ongoing basis.
		Repurchase of Units will be at the NAV prevailing on the date the units are tendered for repurchase.
		As per SEBI Regulations, the Mutual Fund shall dispatch redemption proceeds within 4 Business Days of receiving a valid redemption request. A penal interest of 15% per annum or such other rate as may be prescribed by SEBI from time to time, will be paid in case the redemption proceeds are not made within 4 Business Days from the date of receipt of a valid redemption request. Further, AMFI vide circular dated January 17, 2023 has provided list of exceptional instances wherein additional time has been allowed for payment of redemption proceeds.
		Further, clause 14.1.3 of SEBI Master Circular for Mutual Funds dated June 27, 2024 has provided list of exceptional instances wherein additional time has been allowed for payment of redemption or repurchase proceeds.
		Currently the Units of the Scheme are not proposed to be listed on any stock exchange.
VII.	Benchmark (Total Return	The benchmark of Scheme is BSE Select IPO TRI (Total Return Index)
	Index)	Rationale for adoption of benchmark:
		The Trustees have adopted BSE Select IPO Index as the benchmark index.
		The BSE Select IPO Index has been chosen as the benchmark since the underlying Mirae Asset BSE Select IPO ETF tracks the portfolio and performance of BSE Select IPO Index. Since the scheme will invest in the units of Mirae Asset BSE Select IPO ETF, BSE Select IPO Index is an appropriate benchmark.
VIII.	NAV disclosure	The NAV of the scheme is calculated and disclosed on all Business Days. The AMC shall update the NAVs on the website of the Mutual Fund https://www.miraeassetmf.co.in/ and on the website of Association of Mutual Funds in India - AMFI (www.amfiindia.com) by 10.00 a.m. of the following business day.
		Further Details in Section II.



IX.	Applicable timelines	Timeline for
		• Dispatch of redemption proceeds: 4 working days from the date of
		redemption • Dispatch of IDCW (if applicable) etc.: within 7 working days from the record
		date
X.	Plans and Options Plans/Options and sub options under the Scheme	The Scheme will have Regular Plan and Direct Plan** with a common portfolio and separate NAVs. Investors should indicate the Plan for which the subscription is made by indicating the choice in the application form.
		Each of the above Regular and Direct Plan under the scheme will have the following Options: (1) Growth Option and (2) Income Distribution cum Capital Withdrawal (IDCW) Option.
		The IDCW Option shall have the following 2 sub-options: a) Payout of Income Distribution cum capital withdrawal option ("Payout of IDCW")
		b) Reinvestment of Income Distribution cum capital withdrawal option ("Reinvestment of IDCW").
		The default option for the unitholders will be Regular Plan - Growth Option if he is routing his investments through a distributor and Direct Plan – Growth option if he is a direct investor.
		If the unit holders select IDCW option but does not specify the sub-option then the default sub-option shall be Reinvestment of IDCW.
		Amounts can be distributed out of investors capital (Equalization Reserve), which is part of sale price that represents realized gains.
		Investors subscribing under Direct Plan of the Scheme will have to indicate "Direct Plan" against the Scheme name in the application form i.e. "Mirae Asset BSE Select IPO ETF Fund of Fund - Direct Plan".
		Guidelines for Processing of transactions received under Regular Plan with invalid ARN
		In accordance with AMFI circular no. 135/BP/ 111 /2023-24 dated February 2, 2024, transactions received in Regular Plan with Invalid ARN shall be processed in Direct Plan of the same Scheme (even if reported in Regular Plan), applying the below logic:



		Transa ction Type	Transa Primary ARN		SUB distributor ARN	EUI N	Execu tion Only Menti oned	Regular Plan / Direct Plan		
			Va lid	Inv alid	Empa nelled	Vali d	Inv alid	Vali d	Yes	
		Lump Sum/	Y		Y				Y	Regular
		Registr ation	Y		N	Not a	pplicab	le		Direct
			Y		Y	N.A	N.A	N.A	N	Regular
			Y		Y	Y		Y		Regular
				Y						Direct
			Y		Y	Y			Y	Regular
			Y		Y		Y			Direct
		Trigger	Y		ļ		pplicab			Regular
		1118801		Y		Not a	pplicab	le		Direct
XII.	Load Structure Minimum Application Amount/switch in	in a Scheinot availa For detaile Exit Load 0.05%, if r Investors of minimum in The minimum in the Minimum and e in the	T PLAme dir ble for d disc if redeem can in investi	AN: Directly were invest losure of leemed or sevest urment of mount for Applications and the pursue of the pursue	or switch witched of Rs.5,000 for SIP shall suant to the	s only for futual F oute the plans a ed out wout after Scheme 1/- and in all be R not be se provise	or investigation of the control of t	ons, kinds	no purchase in the stock through a sthrough	ate of allotment: lotment: Nil ffer period with a
XIII.	Minimum Additional Purchase Amount	Circular da For subsec amount of	quent	additio	nal purch	ases, th	e inve	stor car	n invest v	with the minimum
	Minimum Redemption/switch out amount	The minim as requeste								y number of units
XVII.	Segregated portfolio/side pocketing disclosure	The Scheme has the provision to segregate a portfolio comprising of debt of money market instrument affected by a credit event.					ising of debt or			
		For Details, kindly refer SAI								
XVIII	Swing pricing disclosure	Not Applic	cable							
XIX.	Stock lending/short selling	The Scher	ne doe	es not in	ntend to p	articipa	te in sto	ock lene	ding/secu	rities lending.



XX.	How to Apply and other details	Investors can undertake transactions in the Schemes of Mirae Asset Mutual Fund either through physical, online / electronic mode or any other mode as may be prescribed from time to time. Physical Transaction: Application form and Key Information Memorandum may be obtained from Official Points of Acceptance (OPAs) / Investor Service Centres (ISCs) of the AMC or RTA or Distributors or can be downloaded from our website www.miraeassetmf.co.in. Online / Electronic Transactions Investors can undertake transactions via electronic mode through various online facilities offered by MAMF and other platforms specified by AMC from time to time. For further details of online / electronic mode please refer SAI. The list of the OPA / ISC are available on our website as well.
		For further details, refer Section II.
XXI.	Investor services	Contact Details for general service requests and complaint resolution: Mr. Chaitanya Chaubal Mirae Asset Investment Managers (India) Pvt. Ltd. 606, 6 th Floor, Windsor Bldg, Off CST Road, Kalina, Santacruz (E), Mumbai - 400 098. Telephone Nos.: 6780 0300 e-mail: customercare@miraeasset.com Investors may contact any of the ISCs or the AMC by calling the investor line of the AMC at "1800 2090 777" or visit the website at www.miraeassetmf.co.in for complete details.
XXIII	Specific attribute of the scheme (such as lock in,	Nil
	duration in case of target maturity scheme/close ended schemes) (as applicable)	
XXIV	Special product /facility available during on ongoing basis	The following facilities are available under the Scheme: • Systematic Investment Plan • Top-up facility under Systematic Investment Plan (SIP) • SIP Pause facility: • Multi-SIP Facility • SIP Step-up & Top-up facility • Systematic Transfer Plan • Flex STP (Flexible STP) (erstwhile Variable Transfer Plan) • Systematic Withdrawal Plan • Mirae Asset MF Mobile Application Facility • Transacting through email • C- SIP (Corporate SIP) (erstwhile Group Investment Plan) • WhatsApp Chatbot facility:



		 One Time Mandate (OTM) Facility: UPI (Unified Payments Interface) AutoPay Mandate facility Interscheme Switching Intrascheme Switching For further details of above special products / facilities, kindly refer SAI.
XXV.	Weblink	A weblink for Daily TER and TER for last 6 months: https://www.miraeassetmf.co.in/downloads/statutory-disclosure/total-expense- ratio A weblink for scheme factsheet: https://www.miraeassetmf.co.in/downloads/factsheet



DUE DILIGENCE BY THE ASSET MANAGEMENT COMPANY

It is confirmed that:

- (i) The Scheme Information Document submitted to SEBI is in accordance with the SEBI (Mutual Funds) Regulations, 1996 and the guidelines and directives issued by SEBI from time to time.
- (ii) All legal requirements connected with the launching of the Scheme as also the guidelines, instructions, etc., issued by the Government and any other competent authority in this behalf, have been duly complied with.
- (iii) The disclosures made in the Scheme Information Document are true, fair and adequate to enable the investors to make a well informed decision regarding investment in the Scheme.
- (iv) The intermediaries named in the Scheme Information Document and Statement of Additional Information are registered with SEBI and their registration is valid, as on date.
- (v) The contents of the Scheme Information Document including figures, data, yields etc. have been checked and are factually correct
- (vi) A confirmation that the AMC has complied with the compliance checklist applicable for Scheme Information Documents and other than cited deviations/ that there are no deviations from the regulations
- (vii) Notwithstanding anything contained in this Scheme Information Document, the provisions of the SEBI (Mutual Funds) Regulations, 1996 and the guidelines there under shall be applicable.
- (viii) The Trustees have ensured that the **Mirae Asset BSE Select IPO ETF Fund of Fund** approved by them is a new product offered by Mirae Asset Mutual Fund and is not a minor modification of any existing scheme/fund/product.

Sd/-

Date: May 31, 2025

Place: Mumbai

Name: Rimmi Jain

Designation: Head – Compliance, Legal and Company Secretary



Part II. INFORMATION ABOUT THE SCHEME

A. HOW WILL THE SCHEME ALLOCATE ITS ASSETS?

Under normal circumstances, the asset allocation will be as follows:

Types of Instruments	Indicative allocation (% of total assets)	
	Minimum (%)	Maximum (%)
Units of Mirae Asset BSE Select IPO ETF	95	100
Money market instruments / debt securities, Instruments and/or units of debt/liquid schemes of domestic Mutual Funds	0	5

The Scheme does not intend to undertake/ invest/ engage in:

- Securitised debt
- Derivatives
- Debt Instruments with Structured obligation/Credit enhancements
- Debt Instruments having Special Features as defined under clause 12.2 of SEBI Master Circular dated June 27, 2024
- Repo in corporate debt securities
- Securities lending or short selling
- Credit Default Swaps
- ADR/ GDR / Foreign Securities
- Unrated Debt instruments
- ReITs and InvITs
- Fund of Fund Schemes

The Scheme will invest in the units of Mirae Asset BSE Select IPO ETF managed by Mirae Asset Mutual Fund as per the above stated asset allocation. The cumulative gross exposure through Units of Mirae Asset BSE Select IPO ETF, Money market instruments / debt securities, Instruments and/or units of debt/liquid schemes of domestic Mutual Funds shall not exceed 100% of the net assets of the Scheme in accordance with Clause 12.24 of SEBI Master Circular dated June 27, 2024.

Cash or cash equivalents with residual maturity of less than 91 days may be treated as not creating any exposure. SEBI vide letter dated November 3, 2021 has clarified that Cash Equivalent shall consist of Government Securities, T-Bills and Repo on Government Securities having residual maturity of less than 91 days.

Debt securities include, but are not limited to, debt securities of the Government of India, State and Local Governments, Government Agencies, Statutory Bodies, Public Sector Undertakings, Public Sector Banks or Private Sector Banks or any other Banks, Financial Institutions, Development Financial Institutions, and Corporate Entities, collateralized debt securities or any other instruments as may be prevailing and permissible under the Regulations from time to time).

The debt securities (including money market instruments) referred to above could be fixed rate or floating rate, listed, unlisted, privately placed, unrated among others, as permitted by regulation.

Pending deployment of funds of a scheme in securities in terms of investment objectives of the scheme a mutual fund can invest the funds of the scheme in short term deposits of scheduled commercial banks. The investment in these deposits shall be in accordance with clause 12.16 of SEBI Master Circular dated June 27, 2024.



Further, the Scheme may, for meeting liquidity requirements invest in units of money market/liquid schemes of Mirae Asset Mutual Fund and/or any other mutual fund provided that aggregate inter-scheme investment made by all schemes under the same management or in schemes under the management of any other asset management company shall not exceed 5% of the net asset value of the mutual fund. The AMC shall not charge any investment management fees with respect to such investment.

Indicative Table (Actual instrument/percentages may vary subject to applicable SEBI circulars)

Sr. no	Type of Instrument	Percentage of exposure	Circular references*
1.	Securities Lending / Short selling	0%	Clause 12.11 of SEBI Master Circular dated June 27, 2024
2.	Derivatives	0%	Clause 12.25 of SEBI Master Circular dated June 27, 2024
3.	Securitized Debt	0%	Clause 12.15 of SEBI Master Circular dated June 27, 2024
4.	Overseas Securities	0%	Clause 12.19 of SEBI Master Circular dated June 27, 2024
5.	Debt Instruments with Structured Obligations/credit enhancement	0%	Clause 12.3 of SEBI Master Circular dated June 27, 2024
6.	Repo in Corporate Debt Securities	0%	Clause 12.18 of SEBI Master Circular dated June 27, 2024
7.	Credit default swaps	0%	Clause 12.28 of SEBI Master Circular dated June 27, 2024
9.	Unrated Debt instruments	0%	Clause 12.1 of SEBI Master Circular dated June 27, 2024
10.	REITs and InvITs	0%	Clause 12.21 of SEBI Master Circular dated June 27, 2024
11.	Units of underlying ETF	Upto 100%	
12.	Debt Instruments having Special Features	0%	Clause 12.2 of SEBI Master Circular dated June 27, 2024
13.	Fund of Fund Schemes	0%	Clause 9A of Seventh Schedule of SEBI (Mutual Funds) Regulations, 1996

^{*}SEBI circular references (wherever applicable) in support of exposure limits of different types of asset classes in asset allocation shall be provided.

Rebalancing due to passive breach

In the event of deviation from mandated asset allocation mentioned above due to passive breaches, the rebalancing will be carried out in 30 business days. Where the portfolio is not rebalanced within 30 business days, justification for the same including details of efforts taken to rebalance the portfolio shall be placed before the Investment Committee and reasons for the same shall be recorded in writing. The Investment Committee, if so desires, can extend the timelines up to sixty (60) business days from the date of completion of mandated rebalancing period in accordance with clause 2.9 of SEBI Master Circular dated June 27, 2024. However, at all times the portfolio will adhere to the overall investment objectives of the Scheme.

In case the portfolio of schemes is not rebalanced within the aforementioned mandated plus extended timelines, AMCs shall:

- i. not be permitted to launch any new scheme till the time the portfolio is rebalanced;
- ii. not to levy exit load, if any, on the investors exiting such scheme

Page 10 of 54
Mirae Asset BSE Select IPO ETF Fund of Fund



Rebalancing of deviation due to short term defensive consideration

Subject to SEBI (MF) Regulations, the asset allocation pattern indicated above may change from time to time, keeping in view market conditions, market opportunities, applicable regulations and political and economic factors. It must be clearly understood that the percentages can vary substantially depending upon the perception of the Investment Manager; the intention being at all times to seek to protect the interests of the Unit holders. As per clause 1.14.1.2 of SEBI Master Circular dated June 27, 2024 such changes in the investment pattern will be for short term and for defensive consideration only. In the event of deviations, portfolio rebalancing will be carried out within 30 calendar days in such cases.

B. WHERE WILL THE SCHEME INVEST?

- 1. Units of Mirae Asset BSE Select IPO ETF
- 2. Debt & Money Market Instruments
- 3. Any other instruments, as may be permitted by RBI / SEBI / such other Regulatory Authority, from time to time, subject to Regulatory approvals.

Detailed definition and applicable regulations/guidelines for each instrument shall be included in Section II.

C. WHAT ARE THE INVESTMENT STRATEGIES?

As per investment objective, the scheme will be managed passively with investment in units of Mirae Asset BSE Select IPO ETF.

Investments made from the net assets of the Scheme would be in accordance with the investment objective of the Scheme and the provisions of the SEBI (MF) Regulations

Subject to the Regulations and the applicable guidelines the Scheme may invest in the schemes of Mutual Funds. The investment strategy shall be in line with the asset allocation mentioned under "Part II - A: How will the Scheme allocate its assets?".

Though every endeavour will be made to achieve the objective of the Scheme, the AMC/Sponsors/Trustee does not guarantee that the investment objective of the Scheme will be achieved. No guaranteed returns are being offered under the Scheme.

Risk Controls

Risk is an inherent part of the investment function. Effective risk management is critical to fund management for achieving financial soundness. Investments by the Scheme shall be made as per the investment objective of the Scheme and provisions of SEBI (MF) Regulations. AMC has incorporated adequate safeguards to manage risk in the portfolio construction process. Risk control would involve managing risk in order to keep it in line with the investment objective of the Scheme. The risk control process involves identifying & measuring the risk through various Risk Measurement Tools like but not limited to calculating risk ratios, tracking error etc. The AMC has implemented Bloomberg as the Front Office and Settlement System (FOS). The system has incorporated all the investment restrictions as per SEBI guidelines and "soft" warning alerts at appropriate levels for preemptive monitoring. The system enables identifying & measuring the risk through various risk measurement tools like various risk ratios, average duration and analyzes the same so as to act in a preventive manner.

The risk control measures for managing the debt portion of the scheme are:

- 1. Monitoring risk adjusted returns performance of the fund with respect to its peers and its benchmark.
- 2. Tracking analysis of the fund on various risk parameters undertaken by independent fund research / rating agencies or analysts and take corrective measures if needed.

Page 11 of 54
Mirae Asset BSE Select IPO ETF Fund of Fund



- 3. Credit analysis plays an important role at the time of purchase of bond and then at the time of regular performance analysis. Our internal research anchors the credit analysis. Sources for credit analysis include Capital Line, CRISIL, ICRA updates etc. Debt ratios, financials, cash flows are analyzed at regular intervals to take a call on the credit risk.
- 4. We define individual limits for G-Sec, money market instruments, MIBOR linked debentures and corporate bonds exposure, for diversification reasons.

The Scheme does not propose to underwrite issuances of securities of other issuers. There will be no exposure to securitized debt securities in the portfolio.

Policy for Investment decisions

The investment policy of the AMC has been determined by the Investment Committee ("IC") which has been ratified by the Boards of the AMC and Trustee. At the strategic level, the broad investment philosophy of the AMC and the authorized exposure limits are spelt out in the Investment Policy of the AMC. During trading hours, the Fund Managers have the discretion to take investment decisions for the Scheme within the limits defined in the Investment Policy, these decisions and the reasons thereof are communicated to the CEO for post facto approval.

The designated Fund Manager(s) of the Scheme will be responsible for taking day-to-day investment decisions and will inter-alia be responsible for asset allocation, security selection and timing of investment decisions.

Portfolio Turnover Policy

Portfolio turnover is defined as the aggregate value of purchases or sales as a percentage of the corpus of a scheme during a specified period of time. The Scheme is open ended, with subscriptions and redemptions expected on a daily basis, resulting in net inflow/outflow of funds, and on account of the various factors that affect portfolio turnover; it is difficult to give an estimate, with any reasonable amount of accuracy.

However, during volatile market conditions, the fund manager has the flexibility to churn the portfolio actively to optimize returns keeping in mind the cost associated with it.

D. HOW WILL THE SCHEME BENCHMARK ITS PERFORMANCE?

Benchmark (Total Returns Index): BSE Select IPO TRI (Total Return Index)

Rationale for adoption of benchmark:

The BSE Select IPO Index has been chosen as the benchmark since the underlying Mirae Asset BSE Select IPO ETF tracks the portfolio and performance of BSE Select IPO Index. Since the scheme will invest in the units of Mirae Asset BSE Select IPO ETF, BSE Select IPO Index is an appropriate benchmark.

E. WHO MANAGES THE SCHEME?

Sr.	Particulars	Details	Details	
No.				
i.	Name	Ms. Ekta Gala	Mr. Akshay Udeshi	
ii.	Age	32 years	30 years	
iii.	Educational	B.Com & Inter CA (IPCC)	MBA - Finance; B.E (Electronics)	
	Qualification			



Mr. Akshay Udeshi has over 6 years of

experience in the field of financial

services. He has been associated with the

AMC since June 2021. Prior to this

assignment, Mr. Udeshi was associated with Reliance Retail Limited where he

l		with Reliance Retail Limited where he
l	The other schemes being managed by Ms.	was involved in product development in
l	Ekta Gala are:	the affordability space. He also has an
l		experience with L&T Financial Services
l	1. Mirae Asset Nifty 50 ETF	where he was involved in product
l	2. Mirae Asset Nifty Next 50 ETF	management of secured lending products.
	3. Mirae Asset Nifty Financial Services ETF	Others schemes managed by him:
l	4. Mirae Asset Nifty Midcap 150 ETF	
	5. Mirae Asset Nifty 100 Low Volatility 30 ETF	Mirae Asset Nifty India Manufacturing ETF
l	6. Mirae Asset BSE Sensex ETF	2. Mirae Asset Nifty 100 Low
l	7. Mirae Asset Nifty 200 Alpha 30	Volatility 30 ETF
	ETF	3. Mirae Asset Nifty 200 Alpha 30 ETF
	8. Mirae Asset Nifty Smallcap 250 Momentum Quality 100 ETF	4. Mirae Asset Nifty Smallcap 250
l	9. Mirae Asset Nifty MidSmallcap400	Momentum Quality 100 ETF
l	Momentum Quality 100 ETF	5. Mirae Asset Nifty
	10. Mirae Asset Nifty500 Multicap	MidSmallcap400 Momentum
l	50:25:25 ETF	Quality 100 ETF
l	11. Mirae Asset Nifty India New Age	6. Mirae Asset Nifty India New
l	Consumption ETF	Age Consumption ETF
	12. Mirae Asset BSE 200 Equal Weight ETF	7. Mirae Asset BSE 200 Equal Weight ETF
	13. Mirae Asset BSE Select IPO ETF	8. Mirae Asset BSE Select IPO
	14. Mirae Asset Nifty 100 ESG Sector	ETF 9. Mirae Asset Nifty 100 ESG
l	Leaders ETF	Sector Leaders ETF
l	15. Mirae Asset Nifty IT ETF	10. Mirae Asset Nifty EV and New
	16. Mirae Asset Nifty Manufacturing ETF	Age Automotive ETF
	17. Mirae Asset Nifty Bank ETF	11. Mirae Asset Nifty PSU Bank ETF
l	18. Mirae Asset Nifty PSU Bank ETF	12. Mirae Asset Nifty Metal ETF
l	19. Mirae Asset Nifty Metal ETF	13. Mirae Asset Gold ETF
l	20. Mirae Asset Nifty 100 ESG Sector	14. Mirae Asset Gold ETF
l	Leaders Fund of Fund	
	21. Mirae Asset NYSE FANG + ETF	15. Mirae Asset Nifty 100 ESG Sector Leaders Fund of Fund
l	Fund of Fund	16. Mirae Asset NYSE FANG +
l	22. Mirae Asset S&P 500 TOP 50 ETF	ETF Fund of Fund
l	Fund of Fund	17. Mirae Asset S&P 500 TOP 50
	23. Mirae Asset Hang Seng TECH ETF	ETF Fund of Fund
l	Fund of Fund	18. Mirae Asset Hang Seng TECH
	24. Mirae Asset Nifty India	
	Manufacturing ETF Fund of Fund	19. Mirae Asset Nifty India
	25. Mirae Asset Nifty Smallcap 250	
	Momentum Quality 100 ETF Fund	Fund
	Of Fund	20. Mirae Asset Nifty Smallcap 250
	26. Mirae Asset Nifty MidSmallcap400	Momentum Quality 100 ETF
	Momentum Quality 100 ETF Fund	Fund Of Fund

Ms. Ekta Gala has over 7 years of experience as a dealer. Prior to this

assignment, Ms. Ekta Gala was associated

with ICICI Prudential Asset Management

Company Ltd.

Past experience

of Fund



		 27. Mirae Asset Nifty 200 Alpha 30 ETF Fund of Fund 28. Mirae Asset Nifty India New Age Consumption ETF Fund of Fund 29. Mirae Asset BSE 200 Equal Weight ETF Fund of Fund 30. Mirae Asset Nifty LargeMidcap 250 Index Fund 31. Mirae Asset Nifty 50 Index Fund 32. Mirae Asset Nifty Total Market Index Fund 33. Mirae Asset Nifty50 Equal Weight ETF 34. Mirae Asset EV and New Age Automotive ETF 	 21. Mirae Asset Nifty MidSmallcap400 Momentum Quality 100 ETF Fund of Fund 22. Mirae Asset Nifty 200 Alpha 30 ETF Fund of Fund 23. Mirae Asset Gold ETF Fund of Fund 24. Mirae Asset Nifty India New Age Consumption ETF Fund of Fund 25. Mirae Asset BSE 200 Equal Weight ETF Fund of Fund 26. Mirae Asset Nifty50 Equal Weight ETF
v.	Tenure for which the fund manager has been managing the scheme	3 months (Since Inception)	

F. HOW IS THE SCHEME DIFFERENT FROM EXISTING SCHEMES OF THE MUTUAL FUND?

The existing Fund of Fund of Mirae Asset Mutual Fund are as below:

- 1. Mirae Asset Global X Artificial Intelligence & Technology ETF Fund of Fund
- 2. Mirae Asset Nifty 100 ESG Sector Leaders Fund of Fund
- 3. Mirae Asset NYSE FANG+ ETF Fund of Fund
- 4. Mirae Asset S&P 500 Top 50 ETF Fund of Fund
- 5. Mirae Asset Hang Seng TECH ETF Fund of Fund
- 6. Mirae Asset Nifty India Manufacturing ETF Fund of Fund
- 7. Mirae Asset Global Electric & Autonomous Vehicles Equity Passive FOF (formerly known as Mirae Asset Global Electric & Autonomous Vehicles ETFs Fund of Fund)
- 8. Mirae Asset Nifty Smallcap250 Momentum Quality 100 ETF Fund of Fund
- 9. Mirae Asset Nifty Midsmallcap400 momentum quality 100 ETF Fund of Fund
- 10. Mirae Asset Nifty200 Alpha 30 ETF Fund of Fund
- 11. Mirae Asset Gold ETF Fund of Fund
- 12. Mirae Asset Nifty India New Age Consumption ETF Fund of Fund
- 13. Mirae Asset BSE 200 Equal Weight ETF Fund of Fund
- 14. Mirae Asset Diversified Equity Allocator Passive FOF (formerly known as Mirae Asset Equity Allocator Fund of Fund)

The table showing the differentiation of the Scheme with the existing Fund of Fund of Mirae Asset Mutual Fund is available at: https://www.miraeassetmf.co.in/downloads/statutory-disclosure/other-disclosure/offer-documents-data

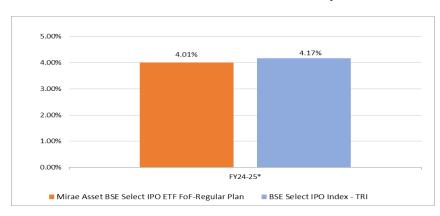


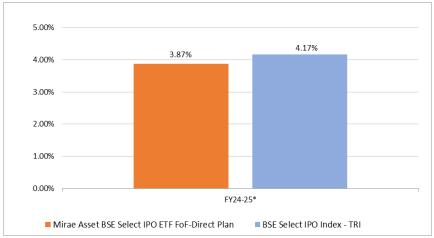
G. HOW HAS THE SCHEME PERFORMED?

Particulars	Regular Pla	n – Growth option	Direct Plan – Growth option		
Compounded Annualised	Scheme	Benchmark	Scheme returns	Benchmark	
Growth Returns (CAGR)	returns (%)	Returns (%)	(%)	Returns (%)	
Since Inception (Absolute)	4.01	4.17	3.87	4.17	
Last 1 year	NA	NA	NA	NA	
Last 3 years	NA	NA	NA	NA	
Last 5 years	NA	NA	NA	NA	
NAV as on 31/03/2025 (INR)	10.401	4,621.13	10.387	4,621.13	

Since inception date (10-Mar-2025)

Absolute Return for Each Financial Year for the Last 1 year





^{*}from inception (10-Mar-2025) to 31-Mar-25

Past performance may or may not be sustained in future and should not be used as a basis for comparison with other investments.

As per the SEBI standards for performance reporting, the returns are calculated on Rs.10/- invested at inception. For this purpose the inception date is deemed to be the date of allotment. The calculations of returns shall assume reinvestment of all payouts at the then prevailing NAV. The absolute graph of is



computed from the Date of Allotment/1st April, as the case maybe, to 31st March of the respective financial year.

H. ADDITIONAL SCHEME RELATED DISCLOSURES

- i. Scheme's portfolio holdings (top 10 holdings by issuer and fund allocation towards various sectors are available on functional website link:- https://www.miraeassetmf.co.in/downloads/statutory-disclosure/other-disclosure/other-documents-data
- ii. Disclosure of name and exposure to Top 7 issuers, stocks, groups and sectors as a percentage of NAV of the scheme in case of debt and equity ETFs/index funds through a functional website link that contains detailed description:- N.A
- iii. Functional website link for Portfolio Disclosure:- https://www.miraeassetmf.co.in/downloads/portfolio
- iv. Portfolio Turnover Ratio: N.A since it is a Fund of Fund
- v. Aggregate investment in the Scheme by:

Sr. No.	Category of Persons	Net Value		Market Value (in Rs.)
	Fund Manager(s)	Units	NAV per unit	
1.	Ms. Ekta Gala	0	0	0
2.	Mr. Akshay Udeshi	0	0	0

For any other disclosure w.r.t investments by key personnel and AMC directors including regulatory provisions in this regard kindly refer SAI.

 $vi.\ Investments\ of\ AMC\ in\ the\ Scheme\ -\ \underline{https://www.miraeassetmf.co.in/downloads/statutory-disclosure/other-disclosure/offer-documents-data}$

The AMC shall not invest in any of the schemes unless full disclosure of its intention to invest has been made in the Scheme Information Document and that the AMC shall not be entitled to charge any fees on such investment

Part III- OTHER DETAILS

A. COMPUTATION OF NAV

The NAV of the Units of the Scheme will be computed by dividing the net assets of the Scheme by the number of Units outstanding on the valuation date.

NAV of Units under the Options there under can be calculated as shown below:

NAV = (Market or Fair Value of Scheme's investments + Current assets including Accrued Income - Current Liabilities and provisions including accrued expenses)

No. of Units outstanding under the Scheme/Option.

The NAV the sale and repurchase prices of the Units will be calculated

The NAV, the sale and repurchase prices of the Units will be calculated and announced at the close of each working day. The NAVs of the Scheme will be computed and units will be allotted upto 3 decimals.

Computation of NAV will be done after considering IDCW paid, if any, and the distribution tax/TDS thereon, if applicable. Therefore, once IDCW are distributed under the IDCW Option, the NAV of the Units under the IDCW Option would always remain lower than the NAV of the Units issued under the Growth Option. The income earned and the profits realized in respect of the Units issued under the Growth Option remain invested and are reflected in the NAV of the Units.



The valuation of the Schemes' assets and calculation of the Schemes' NAVs shall be subject to audit on an annual basis and such regulations as may be prescribed by SEBI from time to time.

Illustration on Computation of NAV:

If the net assets of the Scheme are Rs.10,65,44,345.34 and units outstanding are 1,00,00,000 then the NAV per unit will be computed as follows:

10,65,44,345.34 / 1,00,00,000 =Rs. 10.654p.u. (rounded off to three decimals)

Methodology for calculation of sale and re-purchase price of the units of mutual fund scheme:

• Ongoing Price for subscription (purchase)/ switch-in (from other schemes/ plans of the mutual fund) by investors. (This is the price you need to pay for purchase/ switch-in):

The Sale Price for a valid purchase will be the Applicable NAV.

i.e. Sale Price = Applicable NAV

For a valid purchase request of Rs. 10,000 where the applicable NAV is Rs. 11.1234, the units allotted will be:

- = 10,000 (i.e. purchase amount 11.1234 (i.e. applicable NAV)
- = 899.006 units (rounded to three decimals)

Transaction charges and other charges/expenses, if any, borne by the investors have not been considered in the above illustration.

• Ongoing Price for redemption (sale)/ switch-outs (to other schemes/plans of the mutual fund) by investors. (This is the price you will receive for redemptions/ switch-outs):

The Repurchase Price for a valid repurchase will be the applicable NAV reduced by any exit load (say 1%). i.e. applicable NAV - (applicable NAV X applicable exit load).

For a valid repurchase request where the applicable NAV is Rs. 12.1234, the repurchase price will be:

- $= 12.1234 (12.1234 \times 1.00\%)$
- = 12.1234 0.1212
- = Rs. 12.0022

Therefore, for a repurchase of 899.006 units, the proceeds received by the investor will be -

- = 899.006 (units) * 12.0022 (Repurchase price)
- = Rs. 10,790.049 (rounded to three decimals)

Transaction charges and other charges/expenses, if any, borne by the investors have not been considered in the above illustration.

The Mutual Fund may charge the load within the stipulated limit of 5% and without any discrimination to any specific group. The Repurchase Price however, will not be lower than 95% of the NAV.

For other details such as policies w.r.t computation of NAV, rounding off, investment in foreign securities, procedure in case of delay in disclosure of NAV etc. refer to SAI.



B. NEW FUND OFFER (NFO) EXPENSES

These expenses incurred for the purpose of various activities related to the NFO like sales and distribution fees paid marketing and advertising, registrar expenses, printing and stationary, bank charges etc. were borne by the AMC. No NFO expenses were charged to the Scheme.

C. ANNUAL SCHEME RECURRING EXPENSES

These are the fees and expenses for operating the scheme. These expenses include Investment Management and Advisory Fee charged by the AMC, Registrar and Transfer Agents' fee, marketing and selling costs etc. as given in the table below:

The AMC has estimated that upto 1% of the daily net assets of the scheme will be charged to the scheme as expenses. For the actual current expenses being charged, the investor should refer to the website of the mutual fund https://www.miraeassetmf.co.in/downloads/statutory-disclosure/total-expense-ratio

Expense Head	% p.a. of daily Net Assets* (Estimated p.a.)
Investment Management & Advisory Fee	Upto 1.00%
Audit fees/fees and expenses of trustees	
Custodial Fees	
Registrar & Transfer Agent Fees including cost of providing account statements / IDCW / redemption cheques/ warrants	
Marketing & Selling Expenses including Agents Commission and statutory advertisement**	
Costs related to investor communications	
Costs of fund transfer from location to location	
Brokerage & transaction cost pertaining to distribution of units	
Goods & Services Tax on expenses other than investment and advisory fees	
Goods & Services Tax on brokerage and transaction cost	
Other Expenses (to be specified as per Reg 52 of SEBI MF Regulations) *	
Maximum Total expenses ratio (TER) permissible under Regulation 52 (6) (c)	Upto 1.00%
^ Additional expenses under regulation 52 (6A) (c)	Upto 0.05%

Since it is a Fund of Fund Scheme, the investor shall bear the recurring expense of the scheme in addition to the expense of the underlying scheme.

Provided that the total expense ratio to be charged over and above the weighted average of the total expense ratio of the underlying scheme shall not exceed two times the weighted average of the total expense ratio levied by the underlying scheme(s), subject to the overall ceilings as stated in the above table.

The total expense ratio of Mirae Asset BSE Select IPO ETF Fund of Fund including the total expense ratio of underlying scheme shall be within the regulatory limits of 1% in terms of Regulation 52 clause 6 sub clause (a)(i) of the SEBI Mutual Funds Regulations.

*Other expenses: Any other expenses which are directly attributable to the Scheme, may be charged with approval of the Trustee within the overall limits as specified in the Regulations except those expenses which are specifically prohibited.



^ Such expenses will not be charged if exit load is not levied/not applicable to the scheme.

For the actual current expenses being charged, the investor should refer to the website of the Mutual Fund.

**Direct Plan shall have a lower expense ratio excluding distribution expenses, commission, etc. and no commission for distribution of Units will be paid / charged under Direct Plan. The TER of the Direct Plan will be lower to the extent of the abovementioned distribution expenses/ commission which is charged in the Regular Plan. All fees and expenses charged in a direct plan (in percentage terms) under various heads including the investment and advisory fee shall not exceed the fees and expenses charged under such heads in a regular plan.

The purpose of the above table is to assist the investor in understanding the various costs & expenses that the investor in the Scheme will bear directly or indirectly. These estimates have been made in good faith as per the information available to the AMC and the above expenses (including investment management and advisory fees) are subject to inter-se change and may increase/decrease as per actual and/or any change in the Regulations, as amended from time to time.

All scheme related expenses including commission paid to distributors, by whatever name it may be called and in whatever manner it may be paid, shall necessarily be paid from the scheme only within the regulatory limits and not from the books of the Asset Management Companies (AMC), its associate, sponsor, trustee or any other entity through any route.

In addition to the limits as specified in Regulation 52(6) of SEBI (Mutual Funds) Regulations 1996 ['SEBI Regulations'] or the Total Recurring Expenses (Total Expense Limit) as specified above, the following costs or expenses may be charged to the scheme namely:-

a) GST payable on investment and advisory service fees ('AMC fees') charged by Mirae Asset Investment Managers (India) Private Limited ('Mirae Asset AMC)';

Within the Total Expense Limit chargeable to the Scheme, following will be charged to the Scheme:

- a) GST on other than investment and advisory fees, if any, (including on brokerage and transaction costs on execution of trades) shall be borne by the Scheme;
- b) Brokerage and transaction cost incurred for the purpose of execution shall be charged to the schemes (a) up to 12 bps and 5 bps for cash market transactions and derivatives transactions respectively. Any payment towards brokerage & transaction costs, over and above the said 12 bps and 5 bps for cash market transactions and derivatives transactions respectively may be charged to the Scheme within the maximum limit of Total Expense Ratio (TER) as prescribed under Regulation 52 of the SEBI (Mutual Funds) Regulations, 1996.

The current expense ratios will be updated on the AMC website https://www.miraeassetmf.co.in/downloads/statutory-disclosure/total-expense-ratio at least 3 working days prior to the effective date of the change.

Further, the notice of change in base TER (i.e. TER excluding additional expenses provided in Regulation 52(6A) (b) and 52(6A)(c) of SEBI (Mutual Funds) Regulations, 1996) in comparison to previous base TER charged to the scheme will be communicated to investors of the scheme through notice via email or SMS at least three working days prior to effecting such change.

However, any decrease in TER due to decrease in applicable limits as prescribed in Regulation 52 (6) (i.e. due to increase in daily net assets of the scheme) would not require issuance of any prior notice to the investors.

The above change in the base TER in comparison to previous base TER charged to the scheme shall be intimated to the Board of Directors of AMC along with the rationale recorded in writing.

The changes in TER shall also be placed before the Trustees on quarterly basis along with rationale for such changes.



Illustration of impact of expense ratio on scheme's returns (by providing simple example)

Particulars		Regular Plan	Direct Plan
Opening NAV per unit	A	10.0000	10.0000
Gross Scheme Returns @ 8.75%	В	0.8750	0.8750
Expense Ratio @ 1.50 % p.a.	$C = (A \times 1.50\%)$	0.1500	0.1500
Distribution Expense Ratio @ 0.25 % p.a. *	$D = (A \times 0.25\%)$	0.0250	0.0000
Total Expenses	E = C + D	0.1750	0.1500
Closing NAV per unit	F = A + B - E	10.7000	10.7250
Net 1 Year Return	F/A - 1	7.00%	7.25%

^{*}Distribution/Brokerage expense is not levied

The above calculation is provided to illustrate the impact of expenses on the scheme returns and should not be construed as indicative Expense Ratio, yield or return.

D. LOAD STRUCTURE

Exit Load is an amount which is paid by the investor to redeem the units from the scheme. Load amounts are variable and are subject to change from time to time. For the current applicable structure, please refer to the website of the AMC (https://www.miraeassetmf.co.in/) or may call at '1800 2090 777' or your distributor.

Type of Load	Load chargeable (as %age of NAV)
Exit	if redeemed or switched out within 15 days from the date of allotment: 0.05%, if redeemed or switched out after 15 days from date of allotment: Nil

For any change in exit load, AMC will issue an addendum and display it on the website/Investor Service Centres.

No Exit Load shall be levied in case of switch transactions from Regular Plan to Direct Plan

As per clause 10.6 of SEBI Master Circular dated June 27, 2024, no load would be charged on Bonus units.

The Mutual Fund may charge exit load within the stipulated limit of 5% and without any discrimination to any specific group. The Repurchase Price however, will not be lower than 95% of the NAV.

The Trustee reserves the right to modify/alter the load structure and may decide to charge on the Units with prospective effect, subject to the maximum limits as prescribed under the SEBI Regulations. At the time of changing the load structure, the AMC shall take the following steps:

- Arrangements shall be made to display the changes/modifications in the SID in the form of a notice in all the Mirae Asset ISCs' and distributors' offices and on the website of the AMC.
- The notice-cum-addendum detailing the changes shall be attached to SIDs and Key Information Memoranda. The addendum will be circulated to all the distributors so that the same can be attached to all SIDs and Key Information Memoranda already in stock.
- The introduction of the exit load along with the details shall be stamped in the acknowledgement slip issued
 to the investors on submission of the application form and may also be disclosed in the statement of
 accounts issued after the introduction of such load.
- A public notice shall be given in respect of such changes in one English daily newspaper having nationwide
 circulation as well as in a newspaper published in the language of region where the Head Office of the
 Mutual Fund is situated.
- Any other measures which the mutual funds may feel necessary.

The AMC may change the load from time to time and in case of an exit/repurchase load this may be linked to the period of holding. It may be noted that any such change in the load structure shall be applicable on



prospective investment only. The exit load (net off GST, if any, payable in respect of the same) shall be credited to the Scheme of the Fund.

The distributors should disclose all the commissions (in the form of trail commission or any other mode) payable to them for the different competing schemes of various mutual funds from amongst which the scheme is being recommended to the investor.



Section II

I. Introduction

A. Definitions/interpretation

Please refer the definitions/interpretation as disclosed under: https://www.miraeassetmf.co.in/downloads/statutory-disclosure/other-disclosure/offer-documents-data

B. Risk factors

Standard Risk Factors:

- Investment in Mutual Fund units involves investment risks such as trading volumes, settlement risk, liquidity risk, default risk including the possible loss of principal
- As the price / value / interest rate of the securities in which the Scheme invests fluctuates, the value of your
 investment in the scheme can go up or down depending on various factors and forces affecting capital markets
 and money markets.
- Past performance of the Sponsor/ AMC/ Mutual Fund does not guarantee the future performance of the Scheme.
- The name of the Scheme does not in any manner indicate its quality or its future prospects and returns.
- The Sponsor is not responsible or liable for any loss resulting from the operation of the Scheme beyond the initial contribution of Rs. 1 lakh made by it towards setting up the Fund.
- The present scheme is not a guaranteed or assured return scheme.

Scheme Specific Risk Factors

Some of the specific risk factors related to the Scheme include, but are not limited to the following:

- As the investors are incurring expenditure at both the Fund of Funds level and the scheme into which the
 Fund of Funds invests, the returns that they may obtain may be materially impacted or may at times be lower
 than the returns that investors may obtain by directly investing in such schemes.
- As the Fund of Funds scheme will invest into an underlying scheme, the expense charged being dependent on the structure of the underlying scheme (being different), it may lead to a non-uniform charging of expenses over a period of time.
- In the Fund of Funds (FOF) factsheets and disclosures of portfolio will be limited to providing the particulars of the schemes invested at FOF level, thus investors may not be able to obtain specific details of the investments of the underlying schemes.
- The fund of funds scheme may have different returns/performance than the underlying scheme due to various reasons. The return of the Fund of Funds may be adversely impacted by Total expense ratio, cash drag, timing and pricing difference b/w the subscription/redemption in the Fund of Funds v/s underlying scheme, operational and transactional reasons etc.
- The scheme specific risk factors of the underlying schemes become applicable where a fund of funds invest. Investors who intend to invest in Fund of Funds are required to and are deemed to have read and understood the risk factors of the underlying scheme in which Fund of Funds scheme invest in. Copies of the Scheme Information Documents pertaining to the various schemes of Mirae Asset Mutual Fund, which disclose the relevant risk factors, are available at the Investor/Customer Service Centers or may be accessed at www.miraeassetmf.co.in.



- The FoF may invest in the underlying ETF through stock exchange, where market price of underlying ETF may be different from its Indicative Net Asset Value (INAV)/NAV. This may affect the performance of the scheme.
- The subscription and redemption in FoF is also dependent on the liquidity of the underlying scheme. The illiquidity of the same may affect the performance of the FoF.
- A Fund Manager managing the Fund of Funds scheme may also be the Fund Manager for any underlying schemes.

Risks associated with ADR / GDR / Foreign Securities:

• The scheme will not have any exposure to ADR / GDR / Foreign Securities.

Risks associated with Derivatives:

• The scheme will not have any exposure to Derivatives.

Risks associated with Securitized Debt

• The scheme will not have any exposure to Securitized debt.

Risks associated with Short Selling and Securities Lending

The scheme does not intend to short sell the securities and will not engage in Securities lending.

Risks Associated with Debt & Money Market Instruments

- Price-Risk or Interest-Rate Risk: Fixed income securities such as bonds, debentures and money market
 instruments run price-risk or interest-rate risk. Generally, when interest rates rise, prices of existing fixed
 income securities fall and when interest rates drop, such prices increase. The extent of fall or rise in the
 prices is a function of the existing coupon, days to maturity and the increase or decrease in the level of
 interest rates.
- Credit Risk: In simple terms this risk means that the issuer of a debenture/ bond or a money market instrument may default on interest payment or even in paying back the principal amount on maturity. Even where no default occurs, the price of a security may go down because the credit rating of an issuer goes down. It must, however, be noted that where the Scheme has invested in Government securities, there is no credit risk to that extent.
- Liquidity or Marketability Risk: This refers to the ease with which a security can be sold at or near to its
 valuation yield-to-maturity (YTM). The primary measure of liquidity risk is the spread between the bid price
 and the offer price quoted by a dealer. Liquidity risk is today characteristic of the Indian fixed income market.
- Reinvestment Risk: Investments in fixed income securities may carry reinvestment risk as interest rates prevailing on the interest or maturity due dates may differ from the original coupon of the bond. Consequently, the proceeds may get invested at a lower rate.
- Pre-payment Risk: Certain fixed income securities give an issuer the right to call back its securities before
 their maturity date, in periods of declining interest rates. The possibility of such prepayment may force the
 fund to reinvest the proceeds of such investments in securities offering lower yields, resulting in lower
 interest income for the fund.
- Spread Risk: In a floating rate security the coupon is expressed in terms of a spread or mark up over the benchmark rate. In the life of the security this spread may move adversely leading to loss in value of the



portfolio. The yield of the underlying benchmark might not change, but the spread of the security over the underlying benchmark might increase leading to loss in value of the security.

- Concentration Risk: The Scheme portfolio may have higher exposure to a single sector, subject to maximum of 20% of net assets, depending upon availability of issuances in the market at the time of investment, resulting in higher concentration risk. Any change in government policy / businesses environment relevant to the sector may have an adverse impact on the portfolio.
- Different types of securities in which the scheme would invest as given in the SID carry different levels and types of risk. Accordingly the scheme's risk may increase or decrease depending upon its investment pattern. E.g. corporate bonds carry a higher amount of risk than Government securities. Further even among corporate bonds, bonds, which are AA rated, are comparatively more risky than bonds, which are AAA rated.

Risks associated with segregated portfolio

- Investor holding units of segregated portfolio may not able to liquidate their holding till the time recovery
 of money from the issuer.
- Security comprises of segregated portfolio may not realize any value.
- Listing of units of segregated portfolio in recognized stock exchange does not necessarily guarantee their liquidity. There may not be active trading of units in the stock market. Further trading price of units on the stock market may be significantly lower than the prevailing NAV.

Risks associated with investing in Tri-Party Repo through CCIL (TREPS)

The mutual fund is a member of securities segment and Tri-party Repo trade settlement of the Clearing Corporation of India (CCIL). All transactions of the mutual fund in government securities and in Triparty Repo trades are settled centrally through the infrastructure and settlement systems provided by CCIL; thus reducing the settlement and counterparty risks considerably for transactions in the said segments. CCIL maintains prefunded resources in all the clearing segments to cover potential losses arising from the default member. In the event of a clearing member failing to honor his settlement obligations, the default Fund is utilized to complete the settlement. The sequence in which the above resources are used is known as the "Default Waterfall". As per the waterfall mechanism, after the defaulter's margins and the defaulter's contribution to the default fund have been appropriated, CCIL's contribution is used to meet the losses. Post utilization of CCIL's contribution if there is a residual loss, it is appropriated from the default fund contributions of the non-defaulting members. Thus the scheme is subject to risk of the initial margin and default fund contribution being invoked in the event of failure of any settlement obligations. In addition, the fund contribution is allowed to be used to meet the residual loss in case of default by the other clearing member (the defaulting member). However, it may be noted that a member shall have the right to submit resignation from the membership of the Security segment if it has taken a loss through replenishment of its contribution to the default fund for the segments and a loss threshold as notified have been reached. The maximum contribution of a member towards replenishment of its contribution to the default fund in the 7 days (30 days in case of securities segment) period immediately after the afore-mentioned loss threshold having been reached shall not exceed 5 times of its contribution to the Default Fund based on the last recomputation of the Default Fund or specified amount, whichever is lower. Further, it may be noted that, CCIL periodically prescribes a list of securities eligible for contributions as collateral by members. Presently, all Central Government securities and Treasury bills are accepted as collateral by CCIL. The risk factors may undergo change in case the CCIL notifies securities other than Government of India securities as eligible for contribution as collateral."

The underlying schemes having exposure to the fixed income securities and/ or equity and equity related securities will be subject to the following risks and in turn the Scheme's/ Plans' performance will be affected accordingly.



Risk Associated while transacting through Email:

The AMC allows investors for transacting in mutual fund units through email. This may involve certain risks which the investor should carefully consider. Investors should note that email based instructions are inherently vulnerable to risks such as interception, unauthorised access, phishing, spoofing, failed delivery and unintended transmission and should ensure appropriate safeguards are in place when using such mode of transaction. The AMC does not accept any responsibility or liability for any loss, damages or inconvenience caused due to errors, delays, non - receipt or unauthorised access associated with transacting through email.

RISKS ASSOCIATED WITH INVESTING IN UNDERLYING SCHEMES (AS APPLICABLE):

The scheme specific risk factors of the underlying schemes become applicable where a fund of funds invests. Investors who intend to invest in Fund of Funds are required to and are deemed to have read and understood the risk factors of the underlying scheme in which the Fund of Funds scheme invest in. Copies of the Scheme Information Documents pertaining to the various schemes of Mirae Asset Mutual Fund, which disclose the relevant risk factors, are available at the Customer Service Centers or may be accessed at www.miraeassetmf.co.in.

Tracking Error and Tracking Difference Risk

The Fund Manager would not be able to invest the entire corpus exactly in the same proportion as in the underlying index due to certain factors such as the fees and expenses of the Scheme, corporate actions, cash balance, changes to the underlying index and regulatory restrictions, which may result in Tracking Error with the underlying index. The Scheme's returns may therefore deviate from those of the underlying index. "Tracking Error" is defined as the standard deviation of the difference between daily returns of the underlying index and the NAV of the Scheme. Tracking Difference" is the annualized difference of daily returns between the Index and the NAV of the scheme (difference between fund return and the index return). Tracking Error and Tracking difference may arise including but not limited to the following reasons:

- Expenditure incurred by the Fund.
- Available funds may not be invested at all times as the Scheme may keep a portion of the funds in cash to meet Redemptions, for corporate actions or otherwise.
- Securities trading may halt temporarily due to circuit filters.
- Corporate actions such as debenture or warrant conversion, rights issuances, mergers, change in constituents etc.
- Rounding-off of the quantity of shares in the underlying index.
- Dividend payout.
- Index providers undertake a periodical review of the scrips that comprise the underlying index and may either drop or include new scrips. In such an event, the Fund will try to reallocate its portfolio but the available investment/reinvestment opportunity may not permit absolute mirroring immediately.

SEBI Regulations (if any) may impose restrictions on the investment and/or divestment activities of the Scheme Such restrictions are typically outside the control of the AMC and may cause or exacerbate the Tracking Error.

It will be the endeavor of the fund manager to keep the tracking error as low as possible. However, in case of events like, dividend received from underlying securities, rights issue from underlying securities, and market volatility during rebalancing of the portfolio following the rebalancing of the underlying index, etc. or in abnormal market circumstances may result in tracking error. There can be no assurance or guarantee that the Scheme will achieve any particular level of tracking error relative to performance of the Index.

Risks Associated with Debt & Money Market Instruments

 Price-Risk or Interest-Rate Risk: Fixed income securities such as bonds, debentures and money market instruments run price-risk or interest-rate risk. Generally, when interest rates rise, prices of existing fixed income securities fall and when interest rates drop, such prices increase. The extent of fall or rise in the



prices is a function of the existing coupon, days to maturity and the increase or decrease in the level of interest rates.

- Credit Risk: In simple terms this risk means that the issuer of a debenture/ bond or a money market
 instrument may default on interest payment or even in paying back the principal amount on maturity. Even
 where no default occurs, the price of a security may go down because the credit rating of an issuer goes
 down. It must, however, be noted that where the Scheme has invested in Government securities, there is no
 credit risk to that extent.
- Liquidity or Marketability Risk: This refers to the ease with which a security can be sold at or near to its valuation yield-to-maturity (YTM). The primary measure of liquidity risk is the spread between the bid price and the offer price quoted by a dealer. Liquidity risk is today characteristic of the Indian fixed income market.
- Reinvestment Risk: Investments in fixed income securities may carry reinvestment risk as interest rates prevailing on the interest or maturity due dates may differ from the original coupon of the bond. Consequently, the proceeds may get invested at a lower rate.
- Pre-payment Risk: Certain fixed income securities give an issuer the right to call back its securities before
 their maturity date, in periods of declining interest rates. The possibility of such prepayment may force the
 fund to reinvest the proceeds of such investments in securities offering lower yields, resulting in lower
 interest income for the fund.
- Spread Risk: In a floating rate security the coupon is expressed in terms of a spread or mark up over the
 benchmark rate. In the life of the security this spread may move adversely leading to loss in value of the
 portfolio. The yield of the underlying benchmark might not change, but the spread of the security over the
 underlying benchmark might increase leading to loss in value of the security.
- Concentration Risk: The Scheme portfolio may have higher exposure to a single sector, subject to maximum
 of 20% of net assets, depending upon availability of issuances in the market at the time of investment,
 resulting in higher concentration risk. Any change in government policy / businesses environment relevant
 to the sector may have an adverse impact on the portfolio.
- Different types of securities in which the scheme would invest as given in the SID carry different levels and types of risk. Accordingly, the scheme's risk may increase or decrease depending upon its investment pattern. E.g. corporate bonds carry a higher amount of risk than Government securities. Further even among corporate bonds, bonds, which are AA rated, are comparatively riskier than bonds, which are AAA rated.

C. RISK MITIGATION MEASURES FOR UNDERLYING SCHEMES

Concentration Risk

The Scheme will try and mitigate this risk by investing in large number of companies so as to maintain optimum diversification and keep stock-specific concentration risk relatively low.

Liquidity Risk

As such the liquidity of stocks that the fund invests into could be relatively low. The fund will try to maintain a proper asset-liability match to ensure redemption / Maturity payments are made on time and not affected by illiquidity of the underlying stocks.

Risks Associated with Debt & Money Market Instruments

Credit Risk - The fund has a rigorous credit research process. There is a regulatory and internal cap on exposure to each issuer. This ensures a diversified portfolio and reduced credit risk in the portfolio.



While these measures are expected to mitigate the above risks to a large extent, there can be no assurance that these risks would be completely eliminated.

Risk Mitigation measures

- The FoF will invest in ETF, which in cumulation will endeavor to have a diversified equity portfolio comprising stocks across various sectors of the economy to reduce sector specific risks. All the underlying ETF scheme related risk factors will apply to the Fund of Fund.
- Any investments in debt securities would be undertaken after assessing the associated credit risk, interest rate risk and liquidity risk.

The Scheme will also invest in debt securities and money market instruments.

- The credit quality of the portfolio will be maintained and monitored using in-house research capabilities as well as inputs from external sources such as independent credit rating agencies.
- The investment team will primarily use a top down approach for taking interest rate view, sector allocation along with a bottom up approach for security/instrument selection.
- The bottom up approach will assess the quality of security/instrument (including the financial health of the issuer) as well as the liquidity of the security.
- Investments in debt instruments carry various risks such as interest rate risk, reinvestment risk, credit risk and liquidity risk etc. Whilst such risks cannot be eliminated, they may be minimized through diversification.

II. Information about the scheme:

A. Where will the scheme invest

Units of Mirae Asset BSE Select IPO ETF

The Scheme will invest in the units of Mirae Asset BSE Select IPO ETF managed by Mirae Asset Mutual Fund as per the above stated asset allocation. The cumulative gross exposure through Units of Mirae Asset BSE Select IPO ETF, Money market instruments / debt securities, Instruments and/or units of debt/liquid schemes of domestic Mutual Funds shall not exceed 100% of the net assets of the Scheme.

Debt & Money Market Instruments:

The Scheme will invest in debt and money market instruments. It retains the flexibility to invest across all the securities in the debt and money markets.

Debt securities and Money Market Instruments will include but will not be limited to:

- a. Securities created and issued by the Central and State Governments as may be permitted by RBI (including but not limited to coupon bearing bonds, zero coupon bonds and treasury bills).
- b. Securities guaranteed by the Central and State Governments (including but not limited to coupon bearing bonds, zero coupon bonds and treasury bills).
- c. Debt securities of domestic Government agencies and statutory bodies, which may or may not carry a Central/State Government guarantee.
- d. Corporate debt (of both public and private sector undertakings).
- e. Money market instruments permitted by SEBI/RBI, or in alternative investment for the call money market as may be provided by the RBI to meet the liquidity requirements.
- f. Certificate of Deposits (CDs).



- g. Commercial Paper (CPs). A part of the net assets may be invested in the Tri-party repo or in an alternative investment as may be provided by RBI to meet the liquidity requirements.
- h. The non-convertible part of convertible securities.
- i. Any other domestic fixed income securities as permitted by SEBI / RBI from time to time.
- j. Any other instruments/securities, which in the opinion of the fund manager would suit the investment objective of the scheme subject to compliance with extant Regulations.

The Investment Manager will invest only in those debt securities that are rated investment grade by a domestic credit rating agency authorized to carry out such activity, such as CRISIL, ICRA, CARE, FITCH, etc. The securities may be acquired through Initial Public Offerings (IPOs), secondary market operations, private placement, rights offer or negotiated deals.

The Scheme shall not enter into any repurchase and reverse repurchase obligations in all securities held by it.

The Scheme may invest in other schemes managed by the AMC or in the schemes of any other mutual funds, provided it is in conformity with the investment objectives of the Scheme and in terms of the prevailing SEBI (MF) Regulations. As per the SEBI (MF) Regulations, no investment management fees will be charged for such investments and the aggregate inter scheme investment made by all the schemes of Mirae Asset Mutual Fund or in the schemes of other mutual funds shall not exceed 5% of the net asset value of the Mirae Asset Mutual Fund. However, that this clause shall not apply to any fund of funds scheme

Overview of Debt Markets in India

Indian fixed income market, one of the largest and most developed in South Asia, is well integrated with the global financial markets. Screen based order matching system developed by the Reserve Bank of India (RBI) for trading in government securities, straight through settlement system for the same, settlements guaranteed by the Clearing Corporation of India and innovative instruments like TREPS have contributed in reducing the settlement risk and increasing the confidence level of the market participants.

The RBI reviews the monetary policy six times a year giving the guidance to the market on direction of interest rate movement, liquidity and credit expansion. The central bank has been operating as an independent authority, formulating the policies to maintain price stability and adequate liquidity. Bonds are traded in dematerialized form. Credit rating agencies have been playing an important role in the market and are an important source of information to manage the credit risk.

Government (Central and State) is the largest issuer of debt in the market. Public sector enterprises, quasi government bodies and private sector companies are other issuers. Insurance companies, provident funds, banks, mutual funds, financial institutions, corporates and FPIs are major investors in the market. Government loans are available up to 40 years maturity. Variety of instruments available for investments including plain vanilla bonds, floating rate bonds, money market instruments, structured obligations and interest rate derivatives make it possible to manage the interest rate risk effectively.

Indicative levels of the instruments as on April 30, 2025 are as follows:

Instrument	Maturity	Tenure	Yield	Liquidity
TREPS / Repo	Short	Overnight	6	Very High
CD / CD / T Dille	Short	3 months CP*	6.8	High
CP / CD / T Bills		3 months CD	6.56	
		1 Year CP*	6.88	
		1 Year CD	6.75	



Central Government securities Low t	o High 10 years	6.36	Medium
-------------------------------------	-----------------	------	--------

Source: Bloomberg *Data is for NBFC.

B. What are the investment restrictions?

The following investment limitations and other restrictions, inter-alia, as contained in the Trust Deed and the Regulations apply to the Scheme:

• A mutual fund scheme shall not invest more than 10% of its NAV in debt instruments comprising money market instruments and non-money market instruments issued by a single issuer which are rated not below investment grade by a credit rating agency authorized to carry out such activity under the Act. Such investment limit may be extended to 12% of the NAV of the scheme with the prior approval of the Board of Trustees and the Board of directors of the asset management company. Provided that such limit shall not be applicable for investments in Government Securities, treasury bills and TREPS. Provided further that investment within such limit can be made in mortgaged backed securitised debts which are rated not below investment grade by a credit rating agency registered with the Board.

Further, in accordance with Clause 12.8 of SEBI Master Circular Dated June 27, 2024, the Scheme shall not invest more than:

- a) 10% of its NAV in debt and money market securities rated AAA; or
- b) 8% of its NAV in debt and money market securities rated AA; or
- c) 6% of its NAV in debt and money market securities rated A and below issued by a single Issuer.

The above investment limits may be extended by up to 2% of the NAV of the scheme with prior approval of the Board of Trustees and Board of Directors of the AMC, subject to compliance with the overall 12% limit specified above.

Considering the nature of the scheme, investments in such instruments will be permitted upto 5% of its NAV.

- Debentures, irrespective of any residual maturity period (above or below one year), shall attract the investment restrictions as applicable for debt instruments.
- The Scheme shall not invest in unlisted debt instruments including commercial papers (CPs), other than (a) government securities, (b) other money market instruments and (c) derivative products such as Interest Rate Swaps (IRS), Interest Rate Futures (IRF), etc.

However, the scheme may invest in unlisted Non-Convertible debentures (NCDs) not exceeding 10% of the debt portfolio of the scheme subject to the condition that such unlisted NCDs have a simple structure (i.e. with fixed and uniform coupon, fixed maturity period, without any options, fully paid up upfront, without any credit enhancements or structured obligations) and are rated and secured with coupon payment frequency on monthly basis.

• Inter scheme transfers (ISTs) of investments from one scheme to another scheme in the same Mutual Fund shall be allowed only if such transfers are done at the prevailing market price for quoted instruments on spot basis. Explanation - "Spot basis" shall have same meaning as specified by stock exchange for spot transactions. The securities so transferred shall be in conformity with the investment objective of the scheme to which such transfer has been made.

Further, ISTs may be allowed in the following scenarios:

- i. for meeting liquidity requirement in a scheme in case of unanticipated redemption pressure
- ii. for Duration/ Issuer/ Sector/ Group rebalancing

Page 29 of 54 Mirae Asset BSE Select IPO ETF Fund of Fund



No IST of a security shall be done, if there is negative news or rumors in the mainstream media or an alert is generated about the security, based on internal credit risk assessment.

- The scheme shall buy and sell securities on the basis of deliveries and shall in all cases of purchases, take
 delivery of relative securities and in all cases of sale, deliver the securities; Further, the scheme shall not
 engage in short selling or securities lending and borrowing scheme. The scheme shall also not enter into
 derivatives transactions.
- The Scheme shall get the securities purchased or transferred in the name of the mutual fund on account of the concerned scheme, wherever investments are intended to be of long-term nature.
- The Scheme shall not make any investment in: a) Any unlisted security of an associate or group company of the Sponsor; or b) Any security issued by way of private placement by an associate or group company of the sponsor; or c) The listed securities of group companies of the Sponsor which is in excess of 5% of the net assets.
- The scheme shall not make any investment in any fund of funds scheme.
- The Mutual Fund having an aggregate of securities which are worth Rs.10 crores or more, as on the latest balance sheet date, shall subject to such instructions as may be issued from time to time by SEBI, settle their transactions entered on or after January 15, 1998 only through dematerialized securities. Further, all transactions in government securities shall be in dematerialized form.
- Pending deployment of funds of a scheme in securities in terms of investment objectives of the scheme a
 mutual fund can invest the funds of the scheme in short term deposits of scheduled commercial banks. The
 investment in these deposits shall be in accordance with clause 12.16 of SEBI Master Circular dated June
 27, 2024.
- The mutual fund shall not borrow except to meet temporary liquidity needs of the mutual funds for the purpose of repurchase, redemption of units or payment of interest or dividend to the unitholders. Provided that the mutual fund shall not borrow more than 20 per cent of the net asset of the scheme and the duration of such a borrowing shall not exceed a period of six months.

As per clause 12.16 of SEBI Master Circular dated June 27, 2024 on investments in Short Term Deposits (STDs) of Scheduled Commercial Banks:

- Total investment of the Scheme in Short term deposit(s) of all the Scheduled Commercial Banks put together shall not exceed 15% of the net assets. However, this limit can be raised upto 20% of the net assets with prior approval of the trustees. Further, investments in Short Term Deposits of associate and sponsor scheduled commercial banks together shall not exceed 20% of total deployment by the Mutual Fund in short term deposits.
- "Short Term" for parking of funds by Mutual Funds shall be treated as a period not exceeding 91 days
- The Scheme shall not invest more than 10% of the net assets in short term deposit(s), of any one scheduled commercial bank including its subsidiaries.
- The Scheme shall not invest in short term deposit of a bank which has invested in that Scheme. AMC shall also ensure that the bank in which a scheme has Short term deposit do not invest in the said scheme until the scheme has Short term deposit with such bank.
- Asset Management Company (AMC) shall not be permitted to charge any investment management and advisory fees for parking of funds in short term deposits of scheduled commercial banks.



- The investments in short term deposits of scheduled commercial banks will be reported to the Trustees along with the reasons for the investment which, inter-alia, would include comparison with the interest rates offered by other scheduled commercial banks. Further, AMC shall ensure that the reasons for such investments are recorded in the manner prescribed in clause 12.23 of SEBI Master Circular dated June 27, 2024.
- The Scheme will comply with SEBI regulations and any other regulations applicable to the investments of
 Funds from time to time. The Trustee may alter the above restrictions from time to time to the extent that
 changes in the regulations may allow. All investment restrictions shall be applicable at the time of making
 investment.
- In accordance with SEBI Master Circular dated June 27, 2024, the aforesaid limits shall not be applicable to term deposits placed as margins for trading in cash and derivatives market.

Apart from the investment restrictions prescribed under SEBI (MF) Regulations, does the fund follow any internal norms vis-à-vis limiting exposure to a particular scrip or sector, etc.

C. Fundamental Attributes

Following are the Fundamental Attributes of the scheme, in terms of Clause 1.14 of SEBI Master Circular for Mutual Funds dated June 27, 2024:

(i) Type of a scheme

An open-ended fund of fund scheme investing in units of Mirae Asset BSE Select IPO ETF

Open ended - Fund of Fund

(ii) Investment Objective

The investment objective of the scheme is to provide long-term capital appreciation from a portfolio investing in units of Mirae Asset BSE Select IPO ETF. The Scheme does not guarantee or assure any returns.

There is no assurance that the investment objective of the Scheme will be achieved.

- Main Objective Growth and Income
- Investment pattern

Asset allocation:

Types of Instruments	Indicative a	
	Minimum	Maximum
Units of Mirae Asset BSE Select IPO ETF	95	100
Money market instruments / debt securities, Instruments and/or units of	0	5
debt/liquid schemes of domestic Mutual Funds		

Rebalancing of deviation due to short term defensive consideration:

Subject to SEBI (MF) Regulations, the asset allocation pattern indicated above may change from time to time, keeping in view market conditions, market opportunities, applicable regulations and political and economic factors. It must be clearly understood that the percentages can vary substantially depending upon the perception of the Investment Manager; the intention being at all times to seek to protect the interests of the Unit holders. As per clause 1.14.1.2 of SEBI Master Circular dated June 27, 2024 such changes in the investment pattern will be



for short term and for defensive consideration only. In the event of deviations, portfolio rebalancing will be carried out within 30 calendar days in such cases.

(iii) Terms of Issue

• Listing:

The Scheme being open ended, the Units are not proposed to be listed on any stock exchange and no transfer facility on the exchange is provided. However, the Trustee reserves the right to list the units as and when openend Schemes are permitted to be listed under the Regulations, and if the Trustee considers it necessary in the interest of unit holders of the Scheme.

Redemption:

The Unit Holder has the option to request for Redemption either in amount in rupees or in number of Units. The minimum redemption amount shall be 'any amount' or 'any number of units' as requested by the investor at the time of redemption request.

Redemption Price:

The Redemption Price of the Units is the price at which a Unit Holder can redeem Units of a scheme. It will be calculated as described below:

Redemption Price = Applicable NAV - (Applicable NAV x Exit Load*) * Exit Load, whatever is applicable, will be charged.

Redemption Price will be calculated for up to three decimal places for the Scheme.

For example, if the Applicable NAV of a Scheme is Rs.10.5550, and it has a 2% Exit Load, the Redemption Price will be calculated as follows:

Redemption Price = $10.5550 - (10.5550 \times 2.00\%)$ i.e. 10.4550 - 0.2110 = 10.3440

If the Scheme has no Exit Load, the Redemption Price will be equal to the Applicable NAV.

The Securities Transaction Tax levied under the Income Tax Act, 1961, at the applicable rate on the amount of redemption will be reduced from the amount of redemption.

To illustrate:

If a Redemption of 4,900 units is sought by the Unit Holder at a Redemption Price of Rs. 10.3440 (as calculated above), the redemption amount is Rs. 50,685.60. Securities Transaction Tax (STT) for instance is 0.001%. This will be further reduced by the STT of Re. 0.50 (i.e. Rs. 50,685.60 x 0.001%), making the net redemption amount Rs. 50,685.10.

If a Redemption of Rs. 10,000 is sought by the Unit Holder at a Net Redemption Price of Rs. 10.3440 (as calculated above), which will give 966.744 Units; the effective redemption amount will be grossed up to Rs. 10,204.08 (i.e. $10,000 \div (1-2\%)$) and 966.744 units (10,204.08 $\div 10.555$) will be redeemed. This is to ensure that the Unit Holder receives the net amount of Rs. 10,000 as desired.

Investors may note that the Trustee has a right to modify the existing Load structure in any manner subject to a maximum as prescribed under the Regulations and with prospective effect only.

Please refer section - LOAD STRUCTURE.

Applicable NAV for Redemption / Switch-Out / Systematic Transfer Plan:

Page 32 of 54
Mirae Asset BSE Select IPO ETF Fund of Fund



In respect of valid Redemption applications accepted at a Designated Collection Centre up to 3 p.m. on a Business Day, the NAV of such day will be applicable.

In respect of valid Redemption applications accepted at a Designated Collection Centre after 3 p.m. on a Business Day, the NAV of the next Business Day will be applicable.

Aggregate fees and expenses charged to the scheme

For detailed fees and expenses charged to the scheme please refer to section- I Part - III 'C - Annual Scheme Recurring Expenses'.

• Any safety net or guarantee provided

There is no assurance OR guarantee of returns.

In accordance with Regulation 18(15A) of the SEBI (MF) Regulations and Clause 1.14.1.4 of SEBI Master Circular for Mutual Funds dated June 27, 2024 the Trustees shall ensure that no change in the fundamental attributes of the Scheme(s) and the Plan(s) / Option(s) thereunder or the trust or fee and expenses payable or any other change which would modify the Scheme(s) and the Plan(s) / Option(s) thereunder and affect the interests of Unitholders is carried out unless:

- SEBI has reviewed and provided its comments on the proposal
- A written communication about the proposed change is sent to each Unitholder and an advertisement
 is given in one English daily newspaper having nationwide circulation as well as in a newspaper
 published in the language of the region where the Head Office of the Mutual Fund is situated; and
- The Unitholders are given an option for a period of atleast 30 calendar days to exit at the prevailing Net Asset Value without any exit load.

D. Index methodology of BSE Select IPO Index

About the Benchmark

The BSE Select IPO Index is designed to measure the performance of companies listed via initial public offerings and spin-offs. The Index composition is reviewed quarterly.

Eligibility Factors

Index Universe. For Day 1 inclusion in the Index, the Index Universe is drawn from the list of IPOs and Spin-offs/demergers listed between 2011 and 2014. Thereafter, for each quarterly reconstitution, the Index Universe is drawn from the list of IPOs and Spin-offs/demergers listed in the past one year from the reference date. The Index should have a minimum count of 20 stocks and a maximum of 100 stocks.

Listing History. Stocks must have a listing history of at least three months on the BSE as of the rebalancing reference date.

Security Type. Only common stocks are eligible.

Constituent Selection

At each quarterly rebalancing, eligible companies must meet the following criteria:

- 1. Stocks must have a minimum listing history of 3 months.
- 2. Stocks having an Average Market Capitalization greater than the 200th stock in the BSE AllCap Index are eligible for direct inclusion.
- 3. Stocks having Average Market Capitalization greater than the 500th stock in the BSE AllCap Index as well as an Annualized traded value greater than the 475th stock in the BSE AllCap Index are eligible for inclusion.



Companies that do not satisfy the above criteria are not considered for inclusion in the Index. Those companies meeting the criteria detailed above are selected and form the index.

Constituent Exclusion

At each quarterly rebalancing, the existing constituents are excluded if any one of the following criteria is met:

- 1. Stocks having an Average Market Capitalization less than the 600th stock in the BSE AllCap Index.
- 2. Stocks having an Annualized Traded Value less than the 600th stock in the BSE AllCap Index.
- 3. Stocks that have completed 5 years in the BSE Select IPO Index
- 4. In case the number of constituents drops below 20, then the 5 years condition will be relaxed. Further, if the number goes to below 20 for any other reason, then the 5% stock capping condition will be replaced with 10% stock capping.
- 5. In case the number of stocks crosses 100, exclusions will be applied by checking the vintage of the constituents in the index

Constituent Weightings

Index constituents are weighted by their float-adjusted market capitalization, subject to an individual stock weight cap of 5%. applied at each quarter effective as of market open on the Monday following the third Friday of March, June, September, and December, respectively.

Rebalancing

The index is rebalanced and reconstituted quarterly, effective as of market open on the Monday following the third Friday of March, June, September and December, respectively.

The weightage of the constituents of BSE Select IPO Index along with impact cost as on March 31, 2025:

ISIN	COMPANY	INDEX WEIGHT (%)	IMPACT COST (%)
INE417T01026	PB Fintech Limited	5.33%	0.03
INE027H01010	Max Healthcare Institute Limit	5.21%	0.04
INE758E01017	Jio Financial Services Limited	4.75%	0.03
INE670K01029	Macrotech Developers Limited	4.64%	0.03
INE758T01015	Zomato Limited	4.62%	0.03
INE634S01028	Mankind Pharma Limited	3.75%	0.05
INE018E01016	SBI CARDS AND PAYMENT SERVICES	3.61%	0.04
INE982J01020	One 97 Communications Limited	3.47%	0.04
INE388Y01029	FSN E-Commerce Ventures Limite	3.41%	0.04
INE053F01010	Indian Railway Finance Corpora	3.16%	0.03
INE0V6F01027	HYUNDAI MOTOR INDIA LIMITED	2.89%	0.04
INE073K01018	Sona BLW Precision Forgings Li	2.86%	0.04
INE303R01014	Kalyan Jewellers India Limited	2.48%	0.03
INE596I01012	Computer Age Management Servic	2.47%	0.03
INE249Z01020	Mazagon Dock Shipbuilders Limi	2.22%	0.02
INE0J1Y01017	LIFE INSURANCE CORPORATION OF	2.11%	0.03
INE0DK501011	PIRAMAL PHARMA LIMITED	1.90%	0.05
INE07Y701011	HITACHI ENERGY INDIA LIMITED	1.86%	0.11
INE128S01021	Five-Star Business Finance Ltd	1.83%	0.05
INE148O01028	Delhivery Limited	1.82%	0.05
INE918Z01012	KAYNES TECHNOLOGY INDIA LIMITE	1.77%	0.05



INE732101013 ANGEL ONE LIMITED	DVE0.60V.01.022	CI IN I I	1.750/	0.05
INE377Y01014 Bajaj Housing Finance Limited 1.57% 0.15 INE343G01021 Bharti Hexacom Limited 1.52% 0.06 INE202E01016 Indian Renewable Energy Develo 1.50% 0.05 INE142M01025 Tata Technologies Limited 1.45% 0.05 INE374Q01031 Global Health Limited 1.39% 0.06 INE531F01015 Nuvama Wealth Management Limit 1.37% 0.06 INE531F01015 Nuvama Wealth Management Limit 1.37% 0.06 INE00H001014 SWIGGY LIMITED 1.25% 0.06 INE90S001024 Iyoti CNC Automation Limited 1.24% 0.05 INE90S001024 Iyoti CNC Automation Limited 1.24% 0.06 INE95S1015 Motherson Sumi Wiring India Li 1.21% 0.05 INESS01015 Motherson Sumi Wiring India Li 1.21% 0.05 INE575P01011 Star Health and Allied Insuran 1.13% 0.05 INE575P01011 Star Health and Allied Insuran 1.13% 0.05 INE00NG01011 NTPC GREEN ENERGY LIMITED 1.06% 0.16 INE03T101014 Go Digit General Insurance Lim 1.00% 0.06 INE06101016 Rainbow Children's Medicare Li 0.99% 0.07 INE0B8701011 Premier Energies Limited 0.88% 0.05 INE377N01017 Waaree Energies Limited 0.88% 0.05 INE3710102 DoWS Industries Limited 0.86% 0.05 INE37101010 DoMS Industries Limited 0.82% 0.06 INE31101010 DoMS Industries Limited 0.67% 0.06 INE0LIX101010 Data Patterns (India) Limited 0.66% 0.06 INE0LIX010101 Data Patterns (India) Limited 0.66% 0.06 INE0LIX010102 Brainbees Solutions Limited 0.65% 0.01 INE0S83F0103 Energia Limited 0.65% 0.01 INE0S83F0103 Adam's Housing Finance Limited 0.65% 0.01 INE0S83F01010 Adam's Housing Finance Limited 0.65% 0.05 INE0S9801012 Archean Chemical Industries Li 0.41% 0.05 INE0DY101015 Syrma SGS Technology Limited 0.39% 0.06 INE0DY101010 Rail'Tel Corporation of India L 0.36% 0.06 INE0DY301023 Cale Limited 0.34% 0.02 INE0DY301025 Campus Activewear Limited 0.34% 0.02 INEODY301025 Campus Activewe	INE068V01023	Gland Pharma Limited	1.75%	0.05
INE343G01021 Bharti Hexacom Limited 1.52% 0.00 INE202E01016 Indian Renewable Energy Develo 1.50% 0.05 INE142M01025 Tata Technologies Limited 1.45% 0.05 INE343F01015 Slobal Health Limited 1.39% 0.00 INE531F01015 Nuvama Wealth Management Limit 1.37% 0.06 INE0001001014 SWIGGY LIMITED 1.25% 0.00 INE980001024 Jyoti CNC Automation Limited 1.24% 0.08 INE980001026 ISW Infrastructure Limited 1.21% 0.05 INES0S10105 Motherson Sumi Wiring India Li 1.21% 0.05 INES0S10105 Motherson Sumi Wiring India Li 1.21% 0.05 INES0S10105 Six Infrastructure Limited 1.21% 0.05 INES0S10101 NTPC GREEN ENERGY LIMITED 1.06% 0.16 INE03T01014 Go Digit General Insurance Lim 1.00% 0.06 INE03T01014 Go Digit General Insurance Lim 1.00% 0.06 INE08S701011 Permier Energies Limited 0.88% 0.07 INE08S701011 Permier Energies Limited 0.88% 0.07 INES73TN01017 Waaree Energies Limited 0.88% 0.07 INES21T01012 DOMS Industries Limited 0.82% 0.06 INE321T01012 DomS Infrastructure Limited 0.66% 0.06 INE10110101 Afons Infrastructure Limited 0.67% 0.06 INE0LXG01040 Ola Electric Mobility Limited 0.66% 0.06 INEOLXG01040 Ola Electric Mobility Limited 0.66% 0.06 INE0SS101017 Indegene Limited 0.69% 0.06 INE0SS101018 NMDC Steel Limited 0.69% 0.06 INE0SS101019 Rainbees Solutions Limited 0.69% 0.06 INEOSS010101 Rainbees Solutions Limited 0.69% 0.06 INEOSS010101 Rainbees Solutions Limited 0.69% 0.06 INEOSS01010 Rainbees Solutions Limited 0.69% 0.06 INEOSS01010 Rainbees Solutions Limited 0.69% 0.06 INEOSS01010 Rainbees Solutions Limited 0.58% 0.06 INEODYJ01015 Syrma SGS Technology Limited 0.39% 0.30 INEODYJ01015 Sagiity India Limited 0.39% 0.30 INEODYJ01015 Sagiity India Limited 0.39% 0.30 INEODYJ01015 Sagiity India Limited 0.34% 0.22 INEOBY3				
INE202E01016 Indian Renewable Energy Develo 1.50% 0.05 INE142M01025 Tata Technologies Limited 1.45% 0.05 INE347Q01031 Global Health Limited 1.39% 0.06 INE531F01015 Nuvama Wealth Management Limit 1.37% 0.06 INE531F01015 Nuvama Wealth Management Limit 1.25% 0.06 INE00H001014 SWIGGY LIMITED 1.25% 0.06 INE00H001024 Jyoti CNC Automation Limited 1.24% 0.05 INE08S010125 Motherson Sumi Wiring India Li 1.21% 0.05 INE08S01015 Motherson Sumi Wiring India Li 1.21% 0.05 INE53F01011 Star Health and Allied Insuran 1.13% 0.05 INE057SP01011 Star Health and Allied Insuran 1.13% 0.05 INE00NG01011 NTPC GREEN ENERGY LIMITED 1.06% 0.16 INE03J7101014 Go Digit General Insurance Lim 1.00% 0.06 INE06D8701016 Rainbow Children's Medicare Li 0.99% 0.07 INE08T01017 Waaree Energies Limited 0.88% 0.05 INE37JN01017 Waaree Energies Limited 0.86% 0.05 INE37JN01017 Waaree Energies Limited 0.86% 0.05 INE37J101014 Afons Infrastructure Limited 0.82% 0.06 INE31D10101 DOMS Industries Limited 0.73% 0.07 INE10101011 Afons Infrastructure Limited 0.67% 0.06 INE10110101 Data Patterns (India) Limited 0.66% 0.07 INE0INT01010 Data Patterns (India) Limited 0.66% 0.07 INE0INT01010 Data Patterns (India) Limited 0.66% 0.07 INE0S3T01017 Indegene Limited 0.66% 0.07 INE0S2R01045 Brainbees Solutions Limited 0.68% 0.05 INE0S2R01045 Brainbees Solutions Limited 0.58% 0.06 INE0S2R01040 Adami Wilmar Limited 0.56% 0.06 INE0S2R01015 Syma SGS Technology Limited 0.58% 0.06 INE0DD101010 Railred Corporation of India L 0.36% 0.07 INE0DD101010 Railred Corporation of India L 0.36% 0.07 INE0DD101010 Railred Corporation of India L 0.36% 0.07 INE0DD101012 Clean Science and Technology L 0.36% 0.06 INE0DD101019 Railred Corporation of India L 0.36% 0.07 INE0DD1				
INE142M01025 Tata Technologies Limited 1.45% 0.05 INE474Q01031 Global Health Limited 1.39% 0.06 INE531F01015 Nuvama Wealth Management Limit 1.37% 0.06 INE00H001014 SWIGGY LIMITED 1.25% 0.06 INE00H001024 Jyoti CNC Automation Limited 1.24% 0.08 INE0FSS01015 Motherson Sumi Wiring India Li 1.21% 0.05 INE880J01026 JSW Infrastructure Limited 1.21% 0.05 INE880J01026 JSW Infrastructure Limited 1.21% 0.05 INE575P01011 Star Health and Allied Insuran 1.13% 0.05 INE0ONG01011 NTPC GREEN ENERGY LIMITED 1.06% 0.16 INE03J101014 Go Digit General Insurance Lim 1.00% 0.08 INE06101016 Rainbow Children's Medicare Li 0.99% 0.07 INE0BS701011 Premier Energies Limited 0.88% 0.07 INE03T7N01017 Waaree Energies Limited 0.86% 0.05 INE377N01017 Waaree Energies Limited 0.86% 0.05 INE32J101023 Devyani International Limited 0.82% 0.06 INE32J101012 DOMS Industries Limited 0.67% 0.06 INE10101011 Arcons Infrastructure Limited 0.67% 0.06 INE01X101010 Data Patterns (India) Limited 0.66% 0.05 INE00XG01040 Ola Electric Mobility Limited 0.66% 0.07 INE00SS01017 Indegene Limited 0.66% 0.07 INE00SS01018 NMDC Steel Limited 0.65% 0.01 INE00XB010104 Aadhar Housing Finance Limited 0.55% 0.06 INE00XB010105 SignAtureGlobal (InDia) Limited 0.55% 0.06 INE00XB010105 SignAture Energies Indiad 0.55% 0.06 INE00XB01010 Rainbees Solutions Limited 0.55% 0.06 INE00XB01018 NMDC Steel Limited 0.56% 0.05 INE00XB01019 RainTeleo Chemical Industries Li 0.41% 0.08 INE00XB01010 RainTeleo Chemical Industries Li 0.41% 0.08 INE0DXB01010 RainTeleo Chemical Industries Li 0.36% 0.00 INE0DXB				
INE474Q01031 Global Health Limited 1.39% 0.00 INE531F01015 Nuvama Wealth Management Limit 1.37% 0.00 INE00H001014 SWIGGY LIMITED 1.25% 0.00 INE00B0001024 Jyoti CNC Automation Limited 1.24% 0.05 INE0F8001026 Jwoti CNC Automation Limited 1.21% 0.05 INE0F8001026 Jwoti Infrastructure Limited 1.21% 0.05 INE8001026 Jwo Infrastructure Limited 1.13% 0.05 INE8001026 Jwo Infrastructure Limited 1.13% 0.05 INE800NG01011 NTPC GREEN ENERGY LIMITED 1.06% 0.16 INE03JT01014 Go Digit General Insurance Lim 1.00% 0.08 INE03JT01016 Rainbow Children's Medicare Li 0.99% 0.07 INE0BS701011 Premier Energies Limited 0.88% 0.05 INE37N01017 Waaree Energies Limited 0.88% 0.05 INE37N01017 Waaree Energies Limited 0.86% 0.05 INE37N01017 DOMS Industries Limited 0.82% 0.00 INE31T010102 DOMS Industries Limited 0.67% 0.07 INE10110101 Afcons Infrastructure Limited 0.67% 0.07 INE10110101 Data Patterns (India) Limited 0.66% 0.06 INE0IX10100 Data Patterns (India) Limited 0.66% 0.06 INE0IX101010 Data Patterns (India) Limited 0.66% 0.06 INE0SX01017 Adahar Housing Finance Limited 0.65% 0.01 INE0SX010103 SIGNATUREGIOBAL (INDIA) LIMITE 0.62% 0.05 INE0SX010104 Adahar Housing Finance Limited 0.65% 0.05 INE0SX010105 Brainbees Solutions Limited 0.58% 0.05 INE0SX010107 Adahar Housing Finance Limited 0.58% 0.05 INE0SX010107 Archean Chemical Industries Li 0.41% 0.08 INE0DNIN01018 NMDC Steel Limited 0.39% 0.3 INE0DNIN01019 RailTel Corporation of India L 0.36% 0.05 INE0DNIN01010 RailTel Corporation of India L 0.36% 0.05 INE0DNIN01020 Campus Activewear Limited 0.34% 0.02 INEOWS010105 Sagility India Limited 0.34% 0.02 INEOWS010105 Sagility India Limited 0.35% 0.05 INEOWS010105 Sagility India Limited 0.35% 0.05 INEOWS010105 Sagility India L				0.05
INE531F01015 Nuvama Wealth Management Limit 1.37% 0.00 INE00H001014 SWIGGY LIMITED 1.25% 0.00 INE080001024 Jyoti CNC Automation Limited 1.24% 0.08 INE0FS801015 Motherson Sumi Wiring India Li 1.21% 0.05 INE0S8010126 JSW Infrastructure Limited 1.21% 0.05 INE880101026 JSW Infrastructure Limited 1.21% 0.05 INE575P01011 Star Health and Allied Insuran 1.13% 0.05 INE0ONG01011 NTPC GREEN ENERGY LIMITED 1.06% 0.14 INE03JT01014 Go Digit General Insurance Lim 1.00% 0.08 INE06JT01016 Rainbow Children's Medicare Li 0.99% 0.07 INE0BS701011 Premier Energies Limited 0.88% 0.05 INE377N01017 Waaree Energies Limited 0.86% 0.05 INE372101023 DOWS Industries Limited 0.82% 0.06 INE321T01012 DOMS Industries Limited 0.73% 0.07 INE10110101 Afcons Infrastructure Limited 0.67% 0.06 INE419U01012 Happiest Minds Technologies Li 0.67% 0.06 INE0IX101010 Data Patterns (India) Limited 0.66% 0.06 INE0IX001040 Ola Electric Mobility Limited 0.65% 0.01 INE0SX01017 Indegene Limited 0.65% 0.01 INE0SX01010 SIGNATUREGLOBAL (INDIA) LIMITE 0.62% 0.07 INE0SX01010 Adhar Housing Finance Limited 0.58% 0.05 INE0RS83F01010 Adhar Housing Finance Limited 0.56% 0.05 INE0NNS01018 NMDC Steel Limited 0.56% 0.08 INE0NNS01018 NMDC Steel Limited 0.56% 0.08 INE0NNS01018 NMDC Steel Limited 0.39% 0.3 INE0DD101019 Raiffed 0.39% 0.3 INE0DD101019 Raiffed 0.39% 0.3 INE0DD101019 Raiffed 0.39% 0.3 INE0DD101010 Raiffed 0.39% 0.1 INEODD101010 Raiffed 0.39% 0.1 INEODD101010 Raiffed 0.34% 0.02 INE0DW2601015 Syrima SGS Technology Limited 0.34% 0.02 INE0DW2601015 Sagility India Limited 0.34% 0.02 INEODY301022 Campus Activewear Limited 0.33% 0.00 INE278V01022 Campus Activewear Limited 0.25% 0.07 INEODY301023 Campus Activewear Limited 0.				0.05
INE00H001014 SWIGGY LIMITED	INE474Q01031	Global Health Limited	1.39%	0.06
INE980001024 Jyoti CNC Automation Limited 1.24% 0.08 INE0FS801015 Motherson Sumi Wiring India Li 1.21% 0.05 INE880J01026 JSW Infrastructure Limited 1.21% 0.07 INES75P01011 Star Health and Allied Insuran 1.13% 0.05 INE0ONG01011 NTPC GREEN ENERGY LIMITED 1.06% 0.16 INE0JT10114 Go Digit General Insurance Lim 1.00% 0.08 INE961001016 Rainbow Children's Medicare Li 0.99% 0.07 INE0BS701011 Premier Energies Limited 0.88% 0.07 INE377N01017 Waaree Energies Limited 0.86% 0.05 INE872J01023 Devyani International Limited 0.82% 0.06 INE321T01012 DOMS Industries Limited 0.73% 0.07 INE10I101011 Afcons Infrastructure Limited 0.67% 0.06 INE0JIV101010 Data Patterns (India) Limited 0.66% 0.06 INE0LXG01040 Data Patterns (India) Limited 0.66% 0.06 INE0JIV101010 Data Patterns (India) Limited 0.66% 0.01 INE0SS01017 Indegene Limited 0.62% 0.07 INE06SX01017 Indegene Limited 0.62% 0.07 INE0SR83F01010 Aadhar Housing Finance Limited 0.58% 0.08 INE0SP010102 Archean Chemical Industries Li 0.41% 0.08 INE0NS01018 NMDC Steel Limited 0.56% 0.08 INE0NS01010 Raymond Lifestyle Limited 0.56% 0.08 INE0DY101015 Syrma SGS Technology Limited 0.39% 0.3 INE0DY101015 Sagility India Limited 0.36% 0.06 INE0DY01015 Sagility India Limited 0.36% 0.06 INE0DY01015 Sagility India Limited 0.36% 0.06 INE0DY01015 Sagility India Limited 0.34% 0.24 INEODY01022 Campus Activewear Limited 0.33% 0.06 INEODY01022 Campus Activewear Limited 0.25% 0.07 INEODY01022 Campus Activewear Limited 0.33% 0.06 INE0DY01022 Campus Activewear Limited 0.25% 0.07 INEODY01022 Campus Activewear Limited 0.25% 0.07 INEODY01022 Campus Activewear Limited 0.25% 0.07 INEODY01022 Campus Activewear Limited 0.25% 0.07 INEODY01023 Campus Activewear Limited 0.25% 0.07 I	INE531F01015	Nuvama Wealth Management Limit	1.37%	0.06
NEOFS801015 Motherson Sumi Wiring India Li 1.21% 0.05 NES80J01026 JSW Infrastructure Limited 1.21% 0.07 NES75P01011 Star Health and Allied Insuran 1.13% 0.05 NEOONG01011 NTPC GREEN ENERGY LIMITED 1.06% 0.16 NEO3JT01014 Go Digit General Insurance Lim 1.00% 0.08 NEO6JC0101016 Rainbow Children's Medicare Li 0.99% 0.07 NEOBS701011 Premier Energies Limited 0.88% 0.05 NE377N01017 Waaree Energies Limited 0.88% 0.05 NE377N01017 Waaree Energies Limited 0.82% 0.06 NEB72J01023 Devyani International Limited 0.82% 0.05 NE32JT01012 DOMS Industries Limited 0.73% 0.07 NE10J101011 Afcons Infrastructure Limited 0.67% 0.06 NE0LXG01040 Data Patterns (India) Limited 0.66% 0.06 NE0LXG01040 Ola Electric Mobility Limited 0.66% 0.07 NE06SX01017 Indegene Limited 0.62% 0.07 NE08S3F01010 Aadhar Housing Finance Limited 0.62% 0.07 NE08S8F01010 Aadhar Housing Finance Limited 0.58% 0.08 NE0NS01018 Brainbees Solutions Limited 0.56% 0.08 NEONS01018 NMDC Steel Limited 0.55% 0.08 NEONS01019 Raymond Lifestyle Limited 0.39% 0.3 NEODJ101010 RailTel Corporation of India L 0.36% 0.06 NEODJ101010 RailTel Corporation of India L 0.36% 0.07 NEODS01010 Sagility India Limited 0.39% 0.3 NEODS01010 Sagility India Limited 0.34% 0.24 NEOW2G01015 Sagility India Limited 0.34% 0.24 NEOW2G01015 Sagility India Limited 0.33% 0.06 NEOW2G01015 Campus Activewear Limited 0.33% 0.06 NEOW2G01015 Campus Activewear Limited 0.25% 0.07 NEOW2G01012 Campus Activewear Limited 0.25% 0.07 NEOW2G01012 Campus Activewear Limited 0.25% 0.07 NEOW2G01012 Campus Activewear Limited 0.25% 0.07 NEOW2G01015 Cam	INE00H001014	SWIGGY LIMITED	1.25%	0.06
INE880J01026 ISW Infrastructure Limited 1.21% 0.07 INE575P01011 Star Health and Allied Insuran 1.13% 0.05 INE0ONG01011 NTPC GREEN ENERGY LIMITED 1.06% 0.16 INE03JT01014 Go Digit General Insurance Lim 1.00% 0.08 INE961001016 Rainbow Children's Medicare Li 0.99% 0.07 INE0BS701011 Premier Energies Limited 0.88% 0.07 INE377N01017 Waaree Energies Limited 0.88% 0.05 INE872J01023 Devyani International Limited 0.82% 0.06 INE32JT01012 DOMS Industries Limited 0.73% 0.07 INE101101011 Afcons Infrastructure Limited 0.67% 0.06 INE419U01012 Happiest Minds Technologies Li 0.67% 0.06 INE0LXG01040 Ola Electric Mobility Limited 0.66% 0.05 INE903U01023 Indegene Limited 0.65% 0.07 INE065X01017 Indegene Limited 0.66% 0.07 INE883F01010 Aadhar Housing Finance Limited 0.66% 0.07 INE08S01012 Archean Chemical Industries Li 0.53% 0.08 INE09NS01018 NMDC Steel Limited 0.55% 0.08 INE0NS01018 NMDC Steel Limited 0.53% 0.06 INE02TP01019 RailTel Corporation of India L 0.36% 0.04 INE02TP01019 Syrma SGS Technology Limited 0.39% 0.11 INE0DD101019 RailTel Corporation of India L 0.36% 0.04 INE02TP01022 Campus Activewear Limited 0.33% 0.06 INE02TS010123 C.E. Info Systems Limited 0.33% 0.06 INE02TS010122 Campus Activewear Limited 0.33% 0.06 INE02TS010122 Campus Activewear Limited 0.33% 0.06 INE02TS010122 Campus Activewear Limited 0.25% 0.07 INE02TS010122 Campus Activewear Limited 0.25% 0.07 INE02TS01022 Campus Activewear Limited	INE980O01024	Jyoti CNC Automation Limited	1.24%	0.08
NES75P01011 Star Health and Allied Insuran 1.13% 0.05 NEOONG01011 NTPC GREEN ENERGY LIMITED 1.06% 0.16 NEO3JT01014 Go Digit General Insurance Lim 1.00% 0.08 NE961001016 Rainbow Children's Medicare Li 0.99% 0.07 NEOBS701011 Premier Energies Limited 0.88% 0.07 NE377N01017 Waaree Energies Limited 0.88% 0.05 NE872J01023 Devyani International Limited 0.82% 0.06 NE32JT01012 DOMS Industries Limited 0.73% 0.07 NE101101011 Afcons Infrastructure Limited 0.67% 0.06 NE419U01012 Happiest Minds Technologies Li 0.67% 0.06 NE01X101010 Data Patterns (India) Limited 0.66% 0.05 NE00XG01040 Ola Electric Mobility Limited 0.65% 0.01 NE0883F01010 Adhar Housing Finance Limited 0.62% 0.07 NE0883F01010 Adhar Housing Finance Limited 0.58% 0.08 NE02RE01045 Brainbees Solutions Limited 0.58% 0.08 NE09NNS01018 NMDC Steel Limited 0.56% 0.08 NE09NNS01018 NMDC Steel Limited 0.53% 0.06 NE02RE01045 Syrma SGS Technology Limited 0.39% 0.3 NE0D1010101 RailTel Corporation of India L 0.36% 0.04 NE0D1010101 RailTel Corporation of India L 0.36% 0.04 NEOWS01012 Clean Science and Technology L 0.36% 0.05 NEOWS01012 Clean Science and Technology L 0.33% 0.06 NEOWS01012 Clean Science and Technology L 0.33% 0.06 NEOWS01012 Clean Science Limited 0.33% 0.06 NEOWS01012 Clean Science Limited 0.33% 0.06 NEOWS01012 Clean Science Limited 0.33% 0.06 NEOWS01012 Clean Science and Technology L 0.36% 0.07 NEOWS01012 0.25% 0.07	INE0FS801015	Motherson Sumi Wiring India Li	1.21%	0.05
INEOONG01011 NTPC GREEN ENERGY LIMITED 1.06% 0.16 INEO3JT01014 Go Digit General Insurance Lim 1.00% 0.08 INE961001016 Rainbow Children's Medicare Li 0.99% 0.07 INEOBS701011 Premier Energies Limited 0.88% 0.07 INE3JTN01017 Waaree Energies Limited 0.86% 0.08 INE3JT01012 Devyani International Limited 0.82% 0.06 INE3JT01012 DOMS Industries Limited 0.73% 0.07 INE10110101 Afcons Infrastructure Limited 0.67% 0.06 INE419U01012 Happiest Minds Technologies Li 0.67% 0.06 INE0IX101010 Data Patterns (India) Limited 0.66% 0.06 INE0IXG01040 Ola Electric Mobility Limited 0.65% 0.11 INE903U01023 SIGNATUREGLOBAL (INDIA) LIMITE 0.62% 0.07 INE0ESST01010 Aadhar Housing Finance Limited 0.66% 0.08 INE02RE01045 Brainbees Solutions Limited 0.55% 0.08 INE099H01024 Adani Wilmar Limited 0.55% 0.08 INE09NNS01018 NMDC Steel Limited 0.55% 0.08 INE02ID01020 Raymond Lifestyle Limited 0.39% 0.3 INE0DID101010 RailTel Corporation of India L 0.36% 0.06 INE0DID101019 RailTel Corporation of India L 0.36% 0.06 INE02T8V01023 Clean Science and Technology L 0.34% 0.24 INEOBV301023 C.E. Info Systems Limited 0.33% 0.06 INEOBV301023 C.E. Info Systems Limited 0.33% 0.06 INE02T8V01022 Campus Activewear Limited 0.25% 0.07 INEODV301022 Campus Activewear Limited 0.35% 0.06 INEODS 0.05 0.05 INEODS 0.	INE880J01026	JSW Infrastructure Limited	1.21%	0.07
NEO3JT01014 Go Digit General Insurance Lim 1.00%	INE575P01011	Star Health and Allied Insuran	1.13%	0.05
NE961001016 Rainbow Children's Medicare Li 0.99% 0.07 NE0BS701011 Premier Energies Limited 0.88% 0.07 NE377N01017 Waaree Energies Limited 0.86% 0.05 NE37201023 Devyani International Limited 0.82% 0.06 NE321T01012 DOMS Industries Limited 0.73% 0.07 NE101101011 Afcons Infrastructure Limited 0.67% 0.06 NE419U01012 Happiest Minds Technologies Li 0.67% 0.06 NE0IX101010 Data Patterns (India) Limited 0.66% 0.06 NE0IX101010 Data Patterns (India) Limited 0.65% 0.11 NE903U01023 SIGNATUREGLOBAL (INDIA) LIMITE 0.62% 0.07 NE883F01010 Aadhar Housing Finance Limited 0.61% 0.08 NE02RE01045 Brainbees Solutions Limited 0.58% 0.08 NE099H01024 Adani Wilmar Limited 0.56% 0.08 NE0NNS01018 NMDC Steel Limited 0.53% 0.06 NE128X01021 Archean Chemical Industries Li 0.41% 0.08 NE0DYJ01015 Syrma SGS Technology Limited 0.39% 0.3 NE0DYJ01015 Syrma SGS Technology Limited 0.36% 0.06 NE0DYJ01015 Sagility India Limited 0.36% 0.07 NE0DYS01015 Sagility India Limited 0.34% 0.24 NE0DSY301023 C.E. Info Systems Limited 0.33% 0.06 NE0EVRY01022 Campus Activewear Limited 0.25% 0.07 NE0DYS01022 Campus Activewear Limited 0.25% 0.07 NEODYS01022 Campus Activewear Limited 0.25% 0.07 NE0DYS01022 Campus Activewear Limited 0.25% 0.07 NEODYS01022 Campus Activewear Limited 0.25% 0.07 NEODYS01022	INE0ONG01011	NTPC GREEN ENERGY LIMITED	1.06%	0.16
NEOBS701011 Premier Energies Limited 0.88% 0.07 NE377N01017 Waaree Energies Limited 0.86% 0.06 NE872J01023 Devyani International Limited 0.82% 0.06 NE872J01012 DOMS Industries Limited 0.73% 0.07 NE101101011 Afcons Infrastructure Limited 0.67% 0.06 NE419U01012 Happiest Minds Technologies Li 0.67% 0.04 NE0IX101010 Data Patterns (India) Limited 0.66% 0.06 NEOLXG01040 Ola Electric Mobility Limited 0.65% 0.11 NE903U01023 SIGNATUREGLOBAL (INDIA) LIMITE 0.62% 0.07 NE883F01010 Aadhar Housing Finance Limited 0.61% 0.08 NE02RE01045 Brainbees Solutions Limited 0.58% 0.08 NE099H01024 Adani Wilmar Limited 0.56% 0.08 NE099H01020 Raymond Lifestyle Limited 0.53% 0.06 NE02ID01020 Raymond Lifestyle Limited 0.39% 0.3 NEODD101019 RailTel Corporation of India L 0.36% 0.04 NE02YW01023 Clean Science and Technology L 0.36% 0.07 NEOWSG01015 Sagility India Limited 0.34% 0.24 NEOWSG01015 Sagility India Limited 0.33% 0.06 NEOWSG01015 Sagility India Limited 0.33% 0.06 NEOWSG01022 Campus Activewear Limited 0.25% 0.07 NEOWSG01023 C	INE03JT01014	Go Digit General Insurance Lim	1.00%	0.08
NE377N01017	INE961O01016	Rainbow Children's Medicare Li	0.99%	0.07
Devyani International Limited 0.82% 0.06	INE0BS701011	Premier Energies Limited	0.88%	0.07
NE321T01012 DOMS Industries Limited D.73% D.07	INE377N01017	Waaree Energies Limited	0.86%	0.05
NE101101011	INE872J01023	Devyani International Limited	0.82%	0.06
NE419U01012	INE321T01012	DOMS Industries Limited	0.73%	0.07
INEOIX101010 Data Patterns (India) Limited D.66% D.06 INEOLXG01040 Ola Electric Mobility Limited D.65% D.11 INE903U01023 SIGNATUREGLOBAL (INDIA) LIMITE D.62% D.07 INE065X01017 Indegene Limited D.62% D.07 INE883F01010 Aadhar Housing Finance Limited D.61% D.08 INE02RE01045 Brainbees Solutions Limited D.58% D.08 INE699H01024 Adani Wilmar Limited D.56% D.08 INEONNS01018 NMDC Steel Limited D.53% D.06 INE128X01021 Archean Chemical Industries Li D.41% D.08 INE02ID01020 Raymond Lifestyle Limited D.39% D.11 INE0DYJ01015 Syrma SGS Technology Limited D.36% D.04 INE227W01023 Clean Science and Technology L D.36% D.07 INEOWYG01015 Sagility India Limited D.34% D.24 INEOWYG01023 C.E. Info Systems Limited D.33% D.06 INE0BV301023 C.E. Info Systems Limited D.25% D.07 INEOBV301022 Campus Activewear Limited D.25% D.07 INEOZ78Y01022 Campus Activewear Limited D.25% D.07 INEOZ78Y01022 Campus Activewear Limited D.25% D.07 INEDXFIREDRED D.07 D.07 D.07 D.07 INEDXFIREDRED D.07 D.07 D.07 D.07 D.07 INEDXFIREDRED D.07 D.07 D.07 D.07 INEDXFIREDRED D.07 D	INE101I01011	Afcons Infrastructure Limited	0.67%	0.06
INEOLXG01040 Ola Electric Mobility Limited 0.65% 0.11 INE903U01023 SIGNATUREGLOBAL (INDIA) LIMITE 0.62% 0.07 INE065X01017 Indegene Limited 0.62% 0.07 INE883F01010 Aadhar Housing Finance Limited 0.61% 0.08 INE02RE01045 Brainbees Solutions Limited 0.58% 0.08 INE699H01024 Adani Wilmar Limited 0.56% 0.08 INE0NNS01018 NMDC Steel Limited 0.53% 0.06 INE128X01021 Archean Chemical Industries Li 0.41% 0.08 INE02ID01020 Raymond Lifestyle Limited 0.39% 0.3 INE0DYJ01015 Syrma SGS Technology Limited 0.39% 0.11 INE0DD101010 RailTel Corporation of India L 0.36% 0.04 INE227W01023 Clean Science and Technology L 0.36% 0.07 INE0W2G01015 Sagility India Limited 0.34% 0.24 INE0BV301023 C.E. Info Systems Limited 0.33% 0.06 INE078Y01022 Campus Activewear Limited 0.25% 0.07 INE078Y01022 Campus Active wear Limited 0.25	INE419U01012	Happiest Minds Technologies Li	0.67%	0.04
INE903U01023 SIGNATUREGLOBAL (INDIA) LIMITE 0.62% 0.07 INE065X01017 Indegene Limited 0.62% 0.07 INE883F01010 Aadhar Housing Finance Limited 0.61% 0.08 INE02RE01045 Brainbees Solutions Limited 0.58% 0.08 INE699H01024 Adani Wilmar Limited 0.56% 0.08 INE0NNS01018 NMDC Steel Limited 0.53% 0.06 INE128X01021 Archean Chemical Industries Li 0.41% 0.08 INE02ID01020 Raymond Lifestyle Limited 0.39% 0.3 INE0DYJ01015 Syrma SGS Technology Limited 0.39% 0.11 INE0DD101019 RailTel Corporation of India L 0.36% 0.07 INE027W01023 Clean Science and Technology L 0.36% 0.07 INE0W2G01015 Sagility India Limited 0.33% 0.06 INE0BV301023 C.E. Info Systems Limited 0.33% 0.06 INE278Y01022 Campus Activewear Limited 0.25% 0.07 INE078Y01022 Campus Activewear Limited 0.25% 0.07 INE078Y01023 C.E. Info Systems Limited 0.25% 0.07 INE078Y01024 Campus Activewear Limited 0.25% 0.07 INE078Y01024 Campus Activewear Limited 0.25% 0.07 INE078Y01025 Campus Activewear Limited 0.25% 0.07 INE078Y01026 Campus Activewear Limited 0.25% 0.07 INE078Y01027 Campus Active Weather Limited 0.25% 0.07 INE078Y01027 Campus Active Weather Limited 0.25%	INE0IX101010	Data Patterns (India) Limited	0.66%	0.06
INE903U01023 SIGNATUREGLOBAL (INDIA) LIMITE 0.62% 0.07 INE065X01017 Indegene Limited 0.62% 0.07 INE883F01010 Aadhar Housing Finance Limited 0.61% 0.08 INE02RE01045 Brainbees Solutions Limited 0.58% 0.08 INE699H01024 Adani Wilmar Limited 0.56% 0.08 INE0NNS01018 NMDC Steel Limited 0.53% 0.06 INE128X01021 Archean Chemical Industries Li 0.41% 0.08 INE02ID01020 Raymond Lifestyle Limited 0.39% 0.3 INE0DYJ01015 Syrma SGS Technology Limited 0.39% 0.11 INE0DD101019 RailTel Corporation of India L 0.36% 0.07 INE027W01023 Clean Science and Technology L 0.36% 0.07 INE0W2G01015 Sagility India Limited 0.33% 0.06 INE0BV301023 C.E. Info Systems Limited 0.33% 0.06 INE278Y01022 Campus Activewear Limited 0.25% 0.07 INE078Y01022 Campus Activewear Limited 0.25% 0.07 INE078Y01023 C.E. Info Systems Limited 0.25% 0.07 INE078Y01024 Campus Activewear Limited 0.25% 0.07 INE078Y01025 Campus Activewear Limited 0.25% 0.07 INE078Y01026 Campus Activewear Limited 0.25% 0.07 INE078Y01027 Campus Activewear Limited 0.25% 0.07 INE078Y01028 Campus Active Weather Limited 0.25% 0.07 INE078Y01028 Campus Active Weather Limited 0.25%	INE0LXG01040	Ola Electric Mobility Limited	0.65%	0.11
INE883F01010 Aadhar Housing Finance Limited 0.61% 0.08 INE02RE01045 Brainbees Solutions Limited 0.58% 0.08 INE699H01024 Adani Wilmar Limited 0.56% 0.08 INE0NNS01018 NMDC Steel Limited 0.53% 0.06 INE128X01021 Archean Chemical Industries Li 0.41% 0.08 INE02ID01020 Raymond Lifestyle Limited 0.39% 0.3 INE0DYJ01015 Syrma SGS Technology Limited 0.39% 0.11 INE0DD101019 RailTel Corporation of India L 0.36% 0.04 INE227W01023 Clean Science and Technology L 0.36% 0.07 INE0W2G01015 Sagility India Limited 0.34% 0.24 INE0BV301023 C.E. Info Systems Limited 0.33% 0.06 INE278Y01022 Campus Activewear Limited 0.25% 0.07	INE903U01023		0.62%	0.07
INE883F01010 Aadhar Housing Finance Limited 0.61% 0.08 INE02RE01045 Brainbees Solutions Limited 0.58% 0.08 INE699H01024 Adani Wilmar Limited 0.56% 0.08 INE0NNS01018 NMDC Steel Limited 0.53% 0.06 INE128X01021 Archean Chemical Industries Li 0.41% 0.08 INE02ID01020 Raymond Lifestyle Limited 0.39% 0.3 INE0DYJ01015 Syrma SGS Technology Limited 0.39% 0.11 INE0DD101019 RailTel Corporation of India L 0.36% 0.04 INE227W01023 Clean Science and Technology L 0.36% 0.07 INE0W2G01015 Sagility India Limited 0.34% 0.24 INE0BV301023 C.E. Info Systems Limited 0.33% 0.06 INE278Y01022 Campus Activewear Limited 0.25% 0.07	INE065X01017	Indegene Limited	0.62%	0.07
INE02RE01045 Brainbees Solutions Limited 0.58% 0.08 INE699H01024 Adani Wilmar Limited 0.56% 0.08 INE0NNS01018 NMDC Steel Limited 0.53% 0.06 INE128X01021 Archean Chemical Industries Li 0.41% 0.08 INE02ID01020 Raymond Lifestyle Limited 0.39% 0.3 INE0DYJ01015 Syrma SGS Technology Limited 0.39% 0.11 INE0DD101019 RailTel Corporation of India L 0.36% 0.04 INE227W01023 Clean Science and Technology L 0.36% 0.07 INE0W2G01015 Sagility India Limited 0.34% 0.24 INE0BV301023 C.E. Info Systems Limited 0.33% 0.06 INE278Y01022 Campus Activewear Limited 0.25% 0.07	INE883F01010		0.61%	0.08
INE699H01024 Adani Wilmar Limited 0.56% 0.08 INE0NNS01018 NMDC Steel Limited 0.53% 0.06 INE128X01021 Archean Chemical Industries Li 0.41% 0.08 INE02ID01020 Raymond Lifestyle Limited 0.39% 0.3 INE0DYJ01015 Syrma SGS Technology Limited 0.39% 0.11 INE0DD101019 RailTel Corporation of India L 0.36% 0.04 INE227W01023 Clean Science and Technology L 0.36% 0.07 INE0W2G01015 Sagility India Limited 0.34% 0.24 INE0BV301023 C.E. Info Systems Limited 0.33% 0.06 INE278Y01022 Campus Activewear Limited 0.25% 0.07	INE02RE01045	-		
INEONNS01018 NMDC Steel Limited 0.53% 0.06 INE128X01021 Archean Chemical Industries Li 0.41% 0.08 INE02ID01020 Raymond Lifestyle Limited 0.39% 0.3 INE0DYJ01015 Syrma SGS Technology Limited 0.39% 0.11 INE0DD101019 RailTel Corporation of India L 0.36% 0.04 INE227W01023 Clean Science and Technology L 0.36% 0.07 INE0W2G01015 Sagility India Limited 0.34% 0.24 INE0BV301023 C.E. Info Systems Limited 0.33% 0.06 INE278Y01022 Campus Activewear Limited 0.25% 0.07	INE699H01024		0.56%	0.08
INE128X01021 Archean Chemical Industries Li 0.41% 0.08 INE02ID01020 Raymond Lifestyle Limited 0.39% 0.3 INE0DYJ01015 Syrma SGS Technology Limited 0.39% 0.11 INE0DD101019 RailTel Corporation of India L 0.36% 0.04 INE227W01023 Clean Science and Technology L 0.36% 0.07 INE0W2G01015 Sagility India Limited 0.34% 0.24 INE0BV301023 C.E. Info Systems Limited 0.33% 0.06 INE278Y01022 Campus Activewear Limited 0.25% 0.07				0.06
INE02ID01020 Raymond Lifestyle Limited 0.39% 0.3 INE0DYJ01015 Syrma SGS Technology Limited 0.39% 0.11 INE0DD101019 RailTel Corporation of India L 0.36% 0.04 INE227W01023 Clean Science and Technology L 0.36% 0.07 INE0W2G01015 Sagility India Limited 0.34% 0.24 INE0BV301023 C.E. Info Systems Limited 0.33% 0.06 INE278Y01022 Campus Activewear Limited 0.25% 0.07	INE128X01021			0.08
INE0DYJ01015 Syrma SGS Technology Limited 0.39% 0.11 INE0DD101019 RailTel Corporation of India L 0.36% 0.04 INE227W01023 Clean Science and Technology L 0.36% 0.07 INE0W2G01015 Sagility India Limited 0.34% 0.24 INE0BV301023 C.E. Info Systems Limited 0.33% 0.06 INE278Y01022 Campus Activewear Limited 0.25% 0.07				0.3
INE0DD101019 RailTel Corporation of India L 0.36% 0.04 INE227W01023 Clean Science and Technology L 0.36% 0.07 INE0W2G01015 Sagility India Limited 0.34% 0.24 INE0BV301023 C.E. Info Systems Limited 0.33% 0.06 INE278Y01022 Campus Activewear Limited 0.25% 0.07		· ·		
INE227W01023 Clean Science and Technology L 0.36% 0.07 INE0W2G01015 Sagility India Limited 0.34% 0.24 INE0BV301023 C.E. Info Systems Limited 0.33% 0.06 INE278Y01022 Campus Activewear Limited 0.25% 0.07				0.04
INE0W2G01015 Sagility India Limited 0.34% 0.24 INE0BV301023 C.E. Info Systems Limited 0.33% 0.06 INE278Y01022 Campus Activewear Limited 0.25% 0.07		•		
INE0BV301023 C.E. Info Systems Limited 0.33% 0.06 INE278Y01022 Campus Activewear Limited 0.25% 0.07				
INE278Y01022 Campus Activewear Limited 0.25% 0.07				
	INE622W01025	ACME Solar Holdings Limited	0.21%	0.34



For additional details, please refer to index methodology on: https://www.asiaindex.co.in/Downloads/BSE Indices Methodology.pdf

E. Other Scheme Specific Disclosures:

Licting	and	Transfer	of unite.	
Lisung	anu	Transfer	or units.	

The Scheme being open ended, the Units are not proposed to be listed on any stock exchange and no transfer facility on the exchange is provided. However, the Trustee reserves the right to list the units as and when open-end Schemes are permitted to be listed under the Regulations, and if the Trustee considers it necessary in the interest of unit holders of the Scheme.

Units held in Demat form are transferable (subject to lock-in period, if any and subject to lien, if any marked on the units) in accordance with the provisions of SEBI (Depositories and Participants) Regulations, 2018, as may be amended from time to time. Transfer can be made only in favor of transferees who are capable of holding Units and having a Demat Account. The delivery instructions for transfer of Units will have to be lodged with the DP in requisite form as may be required from time to time and transfer will be effected in accordance with such rules / regulations as may be in force governing transfer of securities in dematerialized mode. Further, for the procedure of release of lien, the investors shall contact their respective Depository.

However, if a person becomes a holder of the Units consequent to operation of law or upon enforcement of a pledge, the Mutual Fund will, subject to production of satisfactory evidence, effect the transfer, if the transferee is otherwise eligible to hold the Units. Similarly, in cases of transfers taking place consequent to death, insolvency etc., the transferee's name will be recorded by the Mutual Fund subject to production of satisfactory evidence.

Please refer SAI for details on transmission, nomination, lien, pledge, duration of the Scheme and Mode of Holding.

Transfer of units held in Non-Demat [Statement of Account ('SOA')] mode:

Pursuant to the provisions of AMFI Best Practices Guidelines Circular No.116 /2024-25 dated August 14, 2024, units held by individual unitholders in Non-Demat ('SoA') mode can be transferred under the following categories:

- a. surviving joint holder, who wants to add new joint holder(s) in the folio upon demise of one or more joint unitholder(s).
- b. Nominee of a deceased unitholder, who wants to transfer the units to the legal heirs of the deceased unitholder, post the transmission of units in the name of the nominee;
- c. a minor unitholder who has turned a major and has changed his/her status from minor to major, wants to add the name of the parent / guardian, sibling, spouse etc. in the folio as joint holder(s).



Partial transfer of units held in a folio shall be allowed. However, if the balance units in the transferor's folio falls below specified threshold / minimum number of units as specified in the SID, such residual units shall be compulsorily redeemed, and the redemption amount will be paid to the transferor.

If the request for transfer of units is lodged on the record date, the IDCW payout/ reinvestment shall be made to the transferor.

Redemption of the transferred units shall not be allowed for 10 days from the date of transfer. This will enable the investor to revert in case the transfer is initiated fraudulently.

The facility for transfer of Units held in Non-Demat (SOA) mode shall be made available only through online mode via the transaction portals of the RTAs and the MF Central i.e., the transfer of units held in SoA mode shall not be allowed through physical/paper-based mode or via the stock exchange platforms, MFU, channel partners and EOPs etc.

For further details on Pre-requisites and Payment of Stamp duty on Transfer of Units, please refer SAI.

Dematerialization of units

Investors shall have an option to receive allotment of Mutual Fund units in their demat account while subscribing to the Scheme in terms of the guidelines/procedural requirements as laid by the Depositories (NSDL/CDSL) from time to time.

Investors desirous of having the Units of the Scheme in dematerialized form should contact the ISCs of the AMC/Registrar.

Where units are held by investor in dematerialized form, the demat statement issued by the Depository Participant would be deemed adequate compliance with the requirements in respect of dispatch of statements of account.

In case investors desire to convert their existing physical units (represented by statement of account) into dematerialized form or vice versa, the request for conversion of units held in physical form into Demat (electronic) form or vice versa should be submitted along with a Demat/Remat Request Form to their Depository Participants.

In case the units are desired to be held by investor in dematerialized form, the KYC performed by Depository Participant shall be considered compliance of the applicable SEBI norms. Further, demat option shall also be available for SIP transactions. Units will be allotted based on the applicable NAV as per Scheme Information Document and will be credited to investors Demat Account as per the settlement calendar

Units held in Demat form are freely transferable in accordance with the provisions of SEBI (Depositories and Participants) Regulations, as may be amended from time to time. Transfer can be made only in favour of transferees who are capable of holding units and having a Demat Account. The delivery instructions



	1
	for transfer of units will have to be lodged with the Depository Participant in requisite form as may be required from time to time and transfer will be affected in accordance with such rules / regulations as may be in force governing transfer of securities in dematerialized mode.
	For details, Investors may contact any of the Investor Service Centres of the AMC.
Dividend Policy (IDCW)	The IDCW warrants shall be dispatched to the unit holders within 7 working days from the record date.
	In case of Unit Holder having a bank account with certain banks with which the Mutual Fund would have made arrangements from time to time, the IDCW proceeds shall be directly credited to their account.
	The IDCW will be paid by warrant and payments will be made in favor of the Unit holder (registered holder of the Units or, if there is more than one registered holder, only to the first registered holder) with bank account number furnished to the Mutual Fund (please note that it is mandatory for the Unit holders to provide the Bank account details as per the directives of SEBI).
	Further, the IDCW proceeds may be paid by way of ECS/EFT/NEFT/RTGS/any other manner through which the investor's bank account specified in the Registrar & Transfer Agent's records is credited with the IDCW proceeds as per the instructions of the Unit holders.
	In case the delay is beyond seven working days, then the AMC shall pay interest @ 15% p.a. from the expiry of seven working days till the date of dispatch of the warrant.
Allotment	The AMC shall send an allotment confirmation specifying the units allotted by way of e-mail and/or SMS within 5 Business Days of receipt of valid application to the Unit holders registered e-mail address and/or mobile number.
	In case of specific request received from investors, Mutual Fund shall provide the account statement to the investors within 5 working days from the receipt of such request without any charges. Allotment of Units and dispatch of Account Statements to FPIs will be subject to RBI approval, if required.
	For investors who have given Demat account details in the application form, the Units issued by the AMC shall be credited by the Registrar to the investors' beneficiary account with the DP as per information provided in the application form and information of allotment will be accordingly sent by the Registrar.
	If any fractional units are calculated as a result of the switch application, the units in the resultant scheme would be allotted to the extent of the entire such application money from the source scheme and will be computed and accounted for up to 3 decimal places and that no refund shall be paid/refunded to the investor for



said such fractional Units. Accordingly, the clause for multiples of Re.1 will not be applicable for switch transactions both during the New Fund Offer Period and on On-Going basis.

Dematerialization

The Units of the Scheme will be available in dematerialized (electronic) form. The investor intending to invest in Units of the Scheme will be required to have a beneficiary account with a Depository Participant (DP) of the NSDL/CDSL and will be required to mention in the application form DP's Name, DP ID No. and Beneficiary Account No. with the DP at the time of purchasing Units.

The Units of the Scheme will be issued, traded and settled compulsorily in dematerialized (electronic) form.

The Units allotted will be credited to the DP account of the Unit holder as per the details provided in the application form.

However, the Trustee / AMC reserves the right to change the dematerialization/rematerialization process in accordance with the procedural requirements laid down by the Depositories, viz. NSDL/CDSL and/or in accordance with the provisions laid under the Depositories Act, 1996 and the Regulations thereunder.

Who can invest

This is an indicative list and investors shall consult their financial advisor to ascertain whether the scheme is suitable to their risk profile.

- Indian resident adult individuals, either singly or jointly (not exceeding three);
- Minor through parent / lawful guardian; (please see the note below)
- Companies, bodies corporate, public sector undertakings, association of persons or bodies of individuals and societies registered under the Societies Registration Act, 1860;
- Partnership Firms constituted under the Partnership Act, 1932;
- Limited Liability Partnerships (LLP);
- A Hindu Undivided Family (HUF) through its Karta;
- Banking Company as defined under the Banking Regulation Act, 1949;
- Banks (including Co-operative Banks and Regional Rural Banks) and Financial Institutions;
- Public Financial Institution as defined under the Companies Act, 1956.
- Insurance Company registered with the Insurance Regulatory and Development Authority (IRDA);
- Non-Resident Indians (NRIs) / Persons of Indian Origin (PIO) on full repatriation basis or on non-repatriation basis;
- Foreign Portfolio Investors (FPI) (including overseas ETFs, Fund of Funds) registered with SEBI on repatriation basis;
- Mutual Funds/ Alternative Investment Funds registered with SEBI
- Army, Air Force, Navy and other para-military funds and eligible institutions;
- Scientific and Industrial Research Organizations;
- Provident / Pension / Gratuity and such other Funds as and when permitted to invest;

Page 39 of 54



	 International Multilateral Agencies approved by the Government of India / RBI; and The Trustee, AMC or Sponsor or their associates (if eligible and permitted under prevailing laws). A Mutual Fund through its schemes if permitted by the regulatory authorities. Special Purpose Vehicles (SPVs) approved by appropriate authority (subject to RBI approval). Religious and Charitable Trusts, Wakfs or endowments of private trusts (subject to receipt of necessary approvals as required) and Private Trusts authorized to invest in mutual fund schemes under their trust deeds; Qualified Foreign Investors subject to the conditions prescribed by SEBI, RBI, Income Tax authorities and the AMC, from time to time on repatriation basis.
	 Such other individuals/institutions/body corporate etc., as may be decided by the AMC from time to time, so long as wherever applicable they are in conformity with SEBI Regulations/RBI, etc.
	Note: 1. Minor Unit Holder on becoming major may inform the Registrar about attaining majority and provide his specimen signature duly authenticated by his banker as well as his details of bank account and a certified true copy of the PAN card as mentioned under the paragraph "Anti Money Laundering and Know Your Customer" to enable the Registrar to update their records and allow him to operate the Account in his own right.
	Note 2. Applicants under Power of Attorney: An applicant willing to transact through a power of attorney must lodge the photocopy of the Power of Attorney (PoA) attested by a Notary Public or the original PoA (which will be returned after verification) within 30 Days of submitting the Application Form / Transaction Slip at a Designated Collection Centre. Applications are liable to be rejected if the power of attorney is not submitted within the aforesaid period.
Who cannot invest	It should be noted that the following entities cannot invest in the scheme: • Any individual who is a foreign national or any other entity that is not an Indian resident under the Foreign Exchange Management Act, 1999, except where registered with SEBI as a FPI. However, there is no restriction on a foreign national from acquiring Indian securities provided such foreign national meets the residency tests as laid down by Foreign Exchange Management Act, 1999. • Overseas Corporate Bodies (OCBs) shall not be allowed to invest in the Scheme. These would be firms and societies which are held directly or indirectly but ultimately to the extent of at least 60% by NRIs and trusts in which at least 60% of the beneficial interest is similarly held irrevocably by such persons (OCBs.) • Non-Resident Indians residing in the Financial Action Task
	Force (FATF) Non-Compliant Countries and Territories (NCCTs) Page 40 of 54



"U.S. Person" under the U.S. Securities Act of 1933 and corporations or other entities organized under the laws of U.S. Residents of Canada or any Canadian jurisdiction under the applicable securities laws. The Fund reserves the right to include / exclude new / existing categories of investors to invest in the Scheme from time to time, subject to SEBI Regulations and other prevailing statutory regulations, if any. Subject to the Regulations, any application for subscription of Units may be accepted or rejected if found incomplete or due to unavailability of underlying securities, etc. For example, the Trustee may reject any application for the Purchase of Units if the application is invalid or incomplete or if, in its opinion, increasing the size of any or all of the Scheme's Unit capital is not in the general interest of the Unit Holders, or if the Trustee for any other reason does not believe that it would be in the best interest of the Scheme or its Unit Holders to accept such an application. The AMC / Trustee may need to obtain from the investor verification of identity or such other details relating to a subscription for Units as may be required under any applicable law, which may result in delay in processing the application. Application form and Key Information Memorandum may be How to apply and other details obtained from Official Points of Acceptance (OPAs) / Investor Service Centres (ISCs) of the AMC or RTA or Distributors or can be downloaded from our website www.miraeassetmf.co.in. The list of the OPA / ISC are available on our website as well. Investors intending to trade in Units of the Schemes, through the exchange platform will be required to provide demat account details in the application form. Registrar & Transfer Agent: **KFin Technologies Limited** Registered Office: Karvy Selenium, Tower B, Plot Number 31 & 32, Financial District, Gachibowli, Hyderabad - 500 034. **Contact Persons:** Mr. Babu PV Tel No.: 040 3321 5237 Email Id: babu.pv@kfintech.com Mr. 'P M Parameswaran' Tel No.: 040 3321 5396 Email Id: parameswaran.p@kfintech.com Website address: https://mfs.kfintech.com/mfs/

Applications can be submitted at collecting bankers and Investor Service Centers of Mirae Asset Investment Managers (India) Pvt.



Ltd and KFin Technologies Limited. Details of which are furnished on back cover page of this document.

Please refer the AMC website at the following link for the list of official points of acceptance, collecting banker details etc.: https://www.miraeassetmf.co.in/downloads/statutory-disclosure/other-disclosure/offer-documents-data

Website of the AMC:

Investor can also subscribe to the Units of the Scheme through the website of the AMC i.e. https://www.miraeassetmf.co.in/investor-

Stock Exchanges:

center/investor-services

A Unit holder may purchase Units of the Scheme through the Stock Exchange infrastructure. Investors can hold units only in dematerialized form.

MF Utility (MFU):

A unitholder may purchase units of the Plan(s) under the Scheme through MFU.

All financial and non-financial transactions pertaining to Schemes of Mirae Asset Mutual Fund can also be submitted through MFU either electronically or physically through the authorized Points of Service ("POS") of MFUI. The list of POS of MFUI is published on the website of MFUI at www.mfuindia.com and may be updated from time to time.

Investors to note that it is mandatory to mention the bank account numbers in the applications/requests for redemption.

Please refer to the SAI and application form for the instructions.

The policy regarding reissue of repurchased units, including the maximum extent, the manner of reissue, the entity (the scheme or the AMC) involved in the same.

All units can be reissued without any limit by the Scheme.

Restrictions, if any, on the right to freely retain or dispose of units being offered.

RIGHT TO RESTRICT REDEMPTION AND / OR SUSPEND REDEMPTION OF THE UNITS:

The Fund at its sole discretion reserves the right to restrict Redemption (including switchout) of the Units (including Plan /Option) of the Scheme of the Fund upon occurrence of the below mentioned events for a period not exceeding ten (10) working days in any ninety (90) days period subject to approval of the Board of Directors of the AMC and the Trustee. The restriction on Redemption (including switch-out) shall be applicable where the Redemption (including switch-out) request is for a value above Rs. 2,00,000/- (Rupees Two Lakhs). Further, no restriction shall be applicable to the Redemption / switch-out request upto Rs. 2,00,000/- (Rupees Two Lakhs). It is further clarified that, in case of redemption request beyond Rs. 2,00,000/- (Rupees Two Lakhs), no



restriction shall be applicable on first Rs. 2,00,000/- (Rupees Two Lakhs).

The Trustee / AMC reserves the right to restrict Redemption or suspend Redemption of the Units in the Scheme of the Fund on account of circumstances leading to a systemic crisis or event(s) that severely constrict market liquidity or the efficient functioning of the markets. A list of such circumstances under which the restriction on Redemption or suspension of Redemption of the Units in the Scheme of the Fund may be imposed are as follows:

- 1. Liquidity issues- when market at large becomes illiquid affecting almost all securities rather than any issuer specific security; or
- 2. Market failures / Exchange closures; or
- 3. Operational issues; or
- 4. If so directed by SEBI.

It is clarified that since the occurrence of the abovementioned eventualities have the ability to impact the overall market and liquidity situation, the same may result in exceptionally large number of Redemption requests being made and in such a situation the indicative timelines (i.e. within 3-4 Business Days) mentioned by the Fund in the scheme offering documents, for processing of requests for Redemption may not be applicable.

Cut off timing for subscriptions/ redemptions/ switches

This is the time before which your application (complete in all respects) should reach the official points of acceptance.

Cut-off time is the time before which the Investor's Application Form(s) (complete in all respects) should reach the Official Points of Acceptance to be entitled to the Applicable NAV of that Business Day.

An application will be considered accepted on a Business Day, subject to it being complete in all respects and received and time stamped upto the relevant Cut-off time mentioned below, at any of the Official Points of Acceptance of transactions. Where an application is received and the time stamping is done after the relevant Cut-off time the request will be deemed to have been received on the next Business Day.

Cut off timing for subscriptions/purchases/switch- ins:

- i. In respect of valid applications received upto 3.00 p.m. at the Official Point(s) of Acceptance and where the funds for the entire amount of subscription / purchase/switch-ins as per the application are credited to the bank account of the Scheme before the cut-off time i.e. available for utilization before the cut-off time- the closing NAV of the day shall be applicable.
- ii. In respect of valid applications received after 3.00 p.m. at the Official Point(s) of Acceptance and where the funds for the entire amount of subscription / purchase as per the application are credited to the bank account of the Scheme before the cutoff time of the next Business Day i.e. available for utilization before the cut-off time of the next Business Day the closing NAV of the next Business Day shall be applicable.
- iii. Irrespective of the time of receipt of applications at the Official Point(s) of Acceptance, where the funds for the entire amount of subscription/purchase/ switch-ins as per the application are credited to the bank account of the Scheme before the cut-off



Dividend/ IDCW	The payment of dividend/IDCW to the unitholders shall be made within seven working days from record date.
	For further details, refer SAI.
	Half-yearly CAS shall be issued at the end of every six months (i.e. September/ March) on or before 18th day of succeeding month who have opted for e-CAS and on or before 21st day of the succeeding month to investors who have opted for delivery via physical mode, to all investors providing the prescribed details across all schemes of mutual funds and securities held in dematerialized form across demat accounts, if applicable.
	A Consolidated Account Statement (CAS) detailing all the transactions across all mutual funds (including transaction charges paid to the distributor) and holding at the end of the month shall be sent to the Unit holders in whose folio(s) transaction(s) have taken place during the month by email on or before 12th of the succeeding month who have opted for e-CAS and on or before 15th day of the succeeding month to investors who have opted for delivery via physical mode.
Accounts Statements	The AMC shall send an allotment confirmation specifying the units allotted by way of email and/or SMS within 5 working days of receipt of valid application/transaction to the Unit holders registered e-mail address and/ or mobile number (whether units are held in demat mode or in account statement form).
	The Minimum Application and redemption amount mentioned above shall not be applicable to the mandatory investments made in the Scheme pursuant to the provisions of clause 6.10 of SEBI Master Circular dated June 27, 2024, as amended from time to time.
	Redemption: The minimum redemption amount shall be 'any amount' or 'any number of units' as requested by the investor at the time of redemption request.
Minimum amount for purchase/redemption/switches	Purchase: Rs. 5000/- and in multiples of Re. 1/- thereafter Additional Purchase: Rs.1000/- and in multiples of Re.1/- thereafter. Investments through SIP: Rs. 99/- and in multiples of Re.1/- thereafter.
	ii. In respect of valid application accepted at an Official Point of Acceptance as listed in the SAI, after 3 p.m. on a Business Day by the Fund, the closing NAV of the next Business Day will be applicable.
	For Redemption/ Repurchases/Switch out: i. In respect of valid application accepted at an Official Points of Acceptance up to 3 p.m. on a Business Day by the Fund, the closing NAV of that day will be applicable.
	time on any subsequent Business Day i.e. available for utilization before the cut-off time on any subsequent Business Day - the closing NAV of such subsequent Business Day shall be applicable.



Redemption	The redemption or repurchase proceeds shall be dispatched to th unitholders within 4 working days from the date of redemption or repurchase.			
	For list of exceptional circumstances refer para 14.1.3 of SEBI Master Circular for Mutual Funds dated June 27, 2024.			
Bank Mandate	It is mandatory for every applicant to provide the name of the ban branch, address, account type and number as per SEBI requirement and any Application Form without these details will be treated incomplete. Such incomplete applications will be rejected. The Registrar / AMC may ask the investor to provide a blank cancelle cheque or its photocopy for the purpose of verifying the bank account number.			
Delay in payment of redemption / repurchase proceeds/dividend	The Asset Management Company shall be liable to pay interest to the unitholders at rate as specified vide clause 14.2 of SEBI Master Circular for Mutual Funds dated June 27, 2024 by SEBI for the period of such delay.			
Unclaimed Redemption and Income Distribution cum Capital Withdrawal Amount	As per the Clause 14.3 of SEBI Master Circular dated June 27, 2024, the unclaimed Redemption and dividend amounts shall be deployed by the Fund in call money market or money market instruments or in a separate plan of Liquid scheme / Money Market Mutual Fund scheme floated by Mutual Funds specifically for deployment of the unclaimed amounts. The investment management fee charged by the AMC for managing such unclaimed amounts shall not exceed 50 basis points. The AMCs shall not be permitted to charge any exit load in this plan.			
	Provided that such schemes where the unclaimed redemption and IDCW amounts are deployed shall be only those Overnight scheme/ Liquid scheme / Money Market Mutual Fund schemes which are placed in A-1 cell (Relatively Low Interest Rate Risk and Relatively Low Credit Risk) of Potential Risk Class matrix.			
	The investors who claim these amounts during a period of three years from the due date shall be paid at the prevailing NAV. After a period of three years, this amount can be transferred to a pool account and the investors can claim the said amounts at the NAV prevailing at the end of the third year. In terms of the circular, the onus is on the AMC to make a continuous effort to remind investors through letters to take their unclaimed amounts.			
	As per SEBI Letter dated January 22, 2025, unclaimed redemption and dividend amounts are to be transferred by the Asset Management Company (AMC) to the Unclaimed Dividend and Redemption Scheme (UDRS) after a period of 90 days and no later than 105 days from the date of issuance of the instruments. The AMC shall maintain separate schemes or plans for unclaimed IDCW and redemption amounts pending for less than three years and for more than three years. Upon completion of the initial three-year period, such units shall be transferred to UDRS within 10 business days of the subsequent month. Furthermore, income accrued on these unclaimed amounts beyond three years will be transferred on a monthly basis (on or before the 10th calendar day of the following month) to the Investor Education and Protection Fund as specified by SEBI.			



	The website of Mirae Asset Mutual Fund also provides information on the process of claiming the unclaimed amount and the necessary forms / documents required for the same.
	The details of such unclaimed amounts are also disclosed in the annual report sent to the Unit Holders.
	Important Note: All applicants must provide a bank name, bank account number, branch address, and account type in the Application Form.
Disclosure w.r.t investment by minors	 Payment for investment by any mode shall be accepted from the bank account of the minor, parent or legal guardian of the minor, or from a joint account of the minor with parent or legal guardian. Irrespective of the source of payment for subscription, all redemption proceeds shall be credited only in the verified account of the minor i.e. the account the minor may hold with the parent/legal guardian after completing all KYC formalities. The AMC will send an intimation to Unit holders advising the minor (on attaining majority) to submit an application form along with prescribed documents to change the status of the account from 'minor' to 'major'. All transactions / standing instructions / systematic transactions etc. will be suspended i.e. the Folio will be frozen for operation by the guardian from the date of beneficiary child completing 18 years of age, till the status of the minor is changed to major. Upon the minor attaining the status of major, the minor in whose name the investment was made, shall be required to provide all the KYC details, updated bank account details including cancelled original cheque leaf of the new bank account. No investments (lumpsum/SIP/ switch in/ STP in etc.) in the scheme would be allowed once the minor attains majority i.e. 18 years of age.
	Please refer SAI for details on Transmission of Units.
Investments in Scheme by AMC, Sponsor & Associates	Subject to the Regulations, the AMC and investment companies managed by the Sponsor(s), their associate companies and subsidiaries may invest either directly or indirectly, in the Scheme during the NFO and/or on ongoing basis. However, the AMC shall not charge any investment management fee on such investment in the Scheme, in accordance with sub-regulation 3 of Regulation 24 of the Regulations and shall charge fees on such amounts in future only if the SEBI Regulations so permit. The associates, the Sponsor, subsidiaries of the Sponsor and/or the AMC may acquire a substantial portion of the Scheme's units and collectively constitute a major investment in the Schemes. The AMC reserves the right to invest its own funds in the Scheme as may be decided by the AMC from time to time and required by applicable regulations and also in accordance with Clause 6.11 of SEBI Master Circular dated June 27, 2024 regarding minimum number of investors in the Scheme.
	In terms of SEBI notification dated August 5, 2021 and as per Regulation 25, sub-regulation 16A of SEBI (Mutual Funds) Regulations, the asset management company shall invest such



amounts in such schemes of the mutual fund, based on the risks
associated with the schemes, as may be specified by the Board from
time to time

III. Other Details

A. Details of Underlying Fund

Mirae Asset BSE Select IPO ETF

1. **Details of Benchmark of underlying Fund: -** BSE Select IPO TRI (Total Return Index)

About the Benchmark

The BSE Select IPO Index is designed to measure the performance of companies listed via initial public offerings and spin-offs. The Index composition is reviewed quarterly.

Eligibility Factors

Index Universe. For Day 1 inclusion in the Index, the Index Universe is drawn from the list of IPOs and Spin-offs/demergers listed between 2011 and 2014. Thereafter, for each quarterly reconstitution, the Index Universe is drawn from the list of IPOs and Spin-offs/demergers listed in the past one year from the reference date. The Index should have a minimum count of 20 stocks and a maximum of 100 stocks.

Listing History. Stocks must have a listing history of at least three months on the BSE as of the rebalancing reference date.

- 2. Investment Objective of underlying Fund: The investment objective of the scheme is to generate returns, before expenses, that are commensurate with the performance of the BSE Select IPO Total Return Index, subject to tracking error. The Scheme does not guarantee or assure any returns. There is no assurance that the investment objective of the scheme will be achieved.
- 3. **Investment Strategy of underlying Fund: -** The **Mirae Asset BSE Select IPO ETF** will be managed passively with investments in stocks in the same proportion as in the **BSE Select IPO Index**.

The investment strategy of the Scheme will be to invest in a basket of securities forming part of **BSE Select IPO Index** in similar weight proportion.

The investment strategy would revolve around reducing the tracking error to the least possible through regular rebalancing of the portfolio, considering the change in weights of stocks in the Index as well as the incremental collections/redemptions in the Scheme. A part of the funds may be invested in debt and money market instruments, to meet the liquidity requirements.

Subject to the Regulations and the applicable guidelines the Scheme may invest in the schemes of Mutual Funds. The investment strategy shall be in line with the asset allocation mentioned under "Section II (c): How will the Scheme allocate its assets".

Though every endeavor will be made to achieve the objective of the Scheme, the AMC/Sponsors/Trustee does not guarantee that the investment objective of the Scheme will be achieved. No guaranteed returns are being offered under the Scheme.

- 1. TER of underlying fund as on March 31, 2025: 0.19%
- 2. Asset Under Management of the underlying fund as on March 31, 2025: Rs. 14.61 Cr



3. Year wise performance as on March 31, 2025: The performance of Mirae Asset BSE Select IPO ETF

Particulars			
Compounded Annualised	Sahama natuuma (0/)	Benchmark Returns (%)	
Growth Returns (CAGR)	Scheme returns (%)		
Since Inception (Absolute)	5.70	5.92	
Last 1 year	NA	NA	
Last 3 years	NA	NA	
Last 5 years	NA	NA	
NAV as on 31/03/2025 (INR)	41.9564	4,621.13	

4. Top 10 Holding of the underlying fund as on March 31, 2025: -

Name of the Instrument	% to Net Assets
PB Fintech Ltd.	5.32%
Max Healthcare Institute Ltd.	5.21%
Jio Financial Services Ltd.	4.74%
Macrotech Developers Ltd.	4.64%
Zomato Ltd.	4.61%
Mankind Pharma Ltd.	3.75%
SBI Cards & Payment Services Ltd.	3.61%
One 97 Communications Ltd.	3.47%
FSN E-Commerce Ventures Ltd.	3.41%
Indian Railway Finance Corporation Ltd.	3.16%

B. Periodic Disclosures

Half yearly Disclosures: Financial Results

The AMC/Mutual Fund shall within one month from the close of each half year, that is on March 31st and on September 30th, host a soft copy of its unaudited financial results on their website https://www.miraeassetmf.co.in/downloads/statutory-disclosure/financials. The half-yearly unaudited financial results shall contain details as specified in Twelfth Schedule of the SEBI (Mutual Funds) Regulations, 1996 and such other details as are necessary for the purpose of providing a true and fair view of the operations of Mirae Asset Mutual Fund.

The AMC/Mutual Fund shall publish an advertisement disclosing the hosting of unaudited financial results on their website www.miraeassetmf.co.in in at least one English daily newspaper having nationwide circulation and in a newspaper having wide circulation published in the language of the region where the Head Office of the Mutual Fund is situated.

The mutual fund shall publish an advertisement in the all India edition of at least two daily newspapers, one each in English and Hindi, disclosing the hosting of the half-yearly statement of the Scheme portfolio on its website and on the website of Association of Mutual Funds in India (AMFI). The AMC will provide a physical copy of the statement of its Scheme portfolio, without charging any cost, on specific request received from a unitholder.



Annual Report

Pursuant to Regulation 56 of SEBI (Mutual Funds) Regulations, 1996 read with Clause 5.4 of SEBI Master Circular dated June 27, 2024, the scheme wise annual report or abridged summary thereof will be hosted on the website of the Mirae Asset Mutual Fund viz. https://www.miraeassetmf.co.in/downloads/statutorydisclosure/financials and on the website of AMFI, not later than four months after the close of each financial year (31st March). The AMCs shall display the link prominently on the website of the Mirae Asset Mutual Fund viz. https://miraeassetmf.co.in and make the physical copies available to the unitholders, at their registered offices at all times. Unit holders whose e-mail addresses are not registered will have to specifically 'opt in' to receive physical copy of scheme wise annual report or abridged summary thereof. The unit holders may request for a physical copy of scheme annual reports at a price and the text of the relevant scheme by writing to the Mirae Asset Investment Managers (India) Pvt Ltd. / Investor Service Centre / Registrar & Transfer Agents. The Mutual Fund / AMC shall provide a physical copy of abridged report of the annual report, without charging any cost, on specific request received from a unit holder. An advertisement shall be published every year disclosing the hosting of the scheme wise annual report on website of Mirae Asset Mutual Fund and on the website of AMFI and the modes such as SMS, telephone, email or written request (letter) through which a unitholder can submit a request for a physical or electronic copy of the scheme wise annual report or abridged summary thereof. Such advertisement shall be published in the all India edition of at least two daily newspapers, one each in English and Hindi.

Monthly/Half Yearly Portfolio Disclosures:

The Mutual Fund/ AMC will disclose portfolio (along with ISIN) of the Scheme in the prescribed format, as on the last day of the month / half-year i.e. March 31 and September 30, on its website viz. https://www.miraeassetmf.co.in/downloads/portfolio and on the website of Association of Mutual Funds in India (AMFI) viz. www.amfiindia.com within 10 days from the close of each month/ half year respectively. In case of unitholders whose e-mail addresses are registered, the Mutual Fund/ AMC will send via email both the monthly and half yearly statement of scheme portfolio within 10 days from the close of each month/ half year respectively. Mutual Fund / AMC will publish an advertisement every half year in the all India edition of at least two daily newspapers, one each in English and Hindi, disclosing the hosting of the half-yearly statement of the Scheme portfolio on its website and on the website of Association of Mutual Funds in India (AMFI). Mutual Fund / AMC will provide a physical copy of the statement of its Scheme portfolio, without charging any cost, on specific request received from a unitholder.

Monthly Average Asset under Management (Monthly AAUM) Disclosure

The Mutual Fund shall disclose the Monthly AAUM under different categories Schemes as specified by SEBI in the prescribed format on a monthly basis on its website viz. https://www.miraeassetmf.co.in/downloads/statutory-disclosure/other-disclosure and forward to AMFI within 7 working days from the end of the month.

Scheme Summary Document

The AMC has provided on its website a standalone scheme document for all the Schemes which contains all the details of the Scheme viz. Scheme features, Fund Manager details, investment details, investment objective, expense ratios, portfolio details, etc. Scheme summary document is uploaded on the websites of AMC viz. https://www.miraeassetmf.co.in/downloads/statutory-disclosure/other-disclosure, AMFI and stock exchanges in 3 data formats i.e. PDF, Spreadsheet and a machine readable format (either JSON or XML). The document shall be updated by the AMCs on a monthly basis or on changes in any of the specified fields, whichever is earlier.

Disclosures with respect to Tracking Error and Tracking Difference

Tracking Error (TE): The AMC shall disclose tracking error based on past one year rolling data, on a daily basis, on the website of AMC on <u>ETF Mutual Fund: Invest in Exchange Traded Funds Online | Mirae Asset (miraeassetmf.co.in)</u> and AMFI.



Tracking Difference (TD): Tracking difference i.e. the annualized difference of daily returns between the index and the NAV of the scheme shall be disclosed on the website of the AMC on Mirae Asset (miraeassetmf.co.in) and AMFI, on a monthly basis, for tenures 1 year, 3 year, 5 year, 10 year and since the date of allotment of units

Product Labelling and Risk-o-meter:

The Risk-o-meter shall have following six levels of risk:

- 1. Low Risk
- 2. Low to Moderate Risk
- 3. Moderate Risk
- 4. Moderately High Risk
- 5. High Risk and
- 6. Very High Risk

The evaluation of risk levels of a scheme shall be done in accordance with clause 17.4 of SEBI Master Circular dated June 27, 2024.

Any change in risk-o-meter shall be communicated by way of Notice cum Addendum and by way of an e-mail or SMS to unitholders. The risk-o-meter shall be evaluated on a monthly basis and the risk-o-meter along with portfolio disclosure shall be disclosed on the AMC website viz. https://www.miraeassetmf.co.in/downloads/portfolio as well as AMFI website within 10 days from the close of each month.

The AMC shall disclose the risk level of schemes as on March 31 of every year, along with number of times the risk level has changed over the year, on its website viz. https://www.miraeassetmf.co.in/downloads/statutory-disclosure/other-disclosure and AMFI website.

Further, in accordance with clause 5.16 of SEBI Master Circular dated June 27, 2024, the AMC shall disclose:

- a. risk-o-meter of the scheme wherever the performance of the scheme is disclosed;
- b. risk-o-meter of the scheme and benchmark wherever the performance of the scheme vis-à-vis that of the benchmark is disclosed.
- scheme risk-o-meter, name of benchmark and risk-o-meter of benchmark while disclosing portfolio of the scheme.

C. Transparency/NAV Disclosure

The AMC is calculate and disclose NAV at the close of every Business Day. The AMC shall update the NAVs on the website of the Mutual Fund https://www.miraeassetmf.co.in/ and on the website of Association of Mutual Funds in India - AMFI (www.amfiindia.com) by 10.00 a.m. of the following business day.

Mutual Fund / AMC will provide facility of sending latest available NAVs to unitholders through SMS, upon receiving a specific request in this regard. NAV of the Units of the Scheme (including options thereunder) calculated in the manner provided in this SID or as may be prescribed by the Regulations from time to time. The NAV will be computed upto 3 decimal places.

In accordance with clause 8.1 of SEBI Master Circular dated June 27, 2024, the NAV of the scheme shall be uploaded on the websites of the AMC (miraeassetmf.co.in) and Association of Mutual Funds in India (www.amfiindia.com) by 10.00 a.m. of the following business day. In case of any delay, the reasons for such delay would be explained to AMFI and SEBI by the next day. If the NAVs are not available before commencement of business hours on the following day due to any reason, the Fund shall issue a press release providing reasons and explaining when the Fund would be able to publish the NAVs.



D. Transaction charges and stamp duty-

SEBI with the intent to enable investment by people with small saving potential and to increase reach of Mutual Fund products in urban areas and in smaller towns, wherein the role of the distributor is vital, has allowed AMCs under clause 10.5. of SEBI Master Circular dated June 27, 2024 to deduct transaction charges for subscription of Rs. 10,000/- and above. The said transaction charges will be paid to the distributors of the Mutual Fund products (based on the type of product).

In accordance with the said circular, AMC / Mutual Fund will deduct the transaction charges from the subscription amount and pay to the distributors (based on the type of product and those who have opted to receive the transaction charges) as shown in the table below. Thereafter, the balance of the subscription amount shall be invested.

(i) Transaction charges shall be deducted for Applications for purchase/ subscription received by distributor/ agent as under:

Investor Type	Transaction Charges			
First Time Mutual	Transaction charge of Rs.150/- for subscription of Rs.10,000 and above will be deducted			
Fund Investor	from the subscription amount and paid to the distributor/agent of the first time investor.			
	The balance of the subscription amount shall be invested.			
Investor other than	Transaction charge of Rs. 100/- per subscription of Rs, 10,000 and above will be deducted			
First Time Mutual	from the subscription amount and paid to the distributor/ agent of the investor. The			
Fund Investor	balance of the subscription amount shall be invested.			

(ii) Transaction charges shall not be deducted for:

- Purchases /subscriptions for an amount less than Rs. 10,000/-; and
- Transactions other than purchases/ subscriptions relating to new inflows such as Switches, etc.
- Any purchase/subscription made directly with the Fund (i.e. not through any distributor/ agent).
- Transactions carried out through the stock exchange platforms.

Applicability of Stamp Duty:

Pursuant to Notification No. S. O. 1226 (E) and G.S.R 226(E) dated March 30, 2020 issued by Department of Revenue, Ministry of Finance, Government of India, read with Part I of Chapter IV of Notification dated February 21, 2019 issued by Legislative Department, Ministry of Law and Justice, Government of India on the Finance Act, 2019, a stamp duty @ 0.005% of the transaction value shall be levied on applicable mutual fund transactions.

Accordingly, pursuant to levy of stamp duty, the number of units allotted on purchase transactions (including dividend reinvestment) to the unitholders would be reduced to that extent

For details refer in Statement of Additional Information.

E. Associate Transactions

Please refer to Statement of Additional Information (SAI)



F. Taxation

Rates of tax and tax deducted at source (TDS) under the Act for Capital Gains from transfer of units of Equity Oriented Fund:

		Income Tax Ra		tes TDS Rates		
Type of Capital Condition			Resident/ PIO/ NRI/ Other non FII non- residents	FII	Resident	NRI/OCBs/ FII & others
	STT has	Sale upto 22nd July, 2024	15%	15%	Nil	15%
	been paid on redemption	Sale on or after 23rd July, 2024	20%	20%	Nil	20%
+ Short Term Capital Gain (redemption before completing one year of holding)	Other cases	Upto 22nd July, 2024	Normal rate of tax applicable to the assessee	30%	Nil	30% for Non- resident other than corporates, 40% (till 31 March 2024)/ 35% (from 1 April 2024) for non-residents corporates
		23rd July, 2024 onwards	Normal rate of tax applicable to the assessee	30%	Nil	30% for Non- resident other than corporates, 35% for non- residents corporates
++ Long Term Capital Gain (redemption after completing one year of holding)	STT has been paid on redemption	Upto 22nd July, 2024	10%#	10%#	Nil	10%
		23rd July, 2024 onwards	12.5%#	12.5%#	Nil	12.5%
	Other cases	Upto 22nd July, 2024	10%*	10%*	Nil	10%
		23rd July, 2024 onwards	12.5%*	12.5%*	Nil	12.5%

PIO: Person of Indian origin NRI: Non-resident Indian FII: Foreign Institutional investor

OCB: Overseas Corporate Body

Under section 112A of the Act, where long term capital gain exceeds Rs. 1,25,000/- tax is payable @ 10% upto 22^{nd} July, 2024 and 12.5% from 23^{rd} July, 2024 onwards plus applicable surcharge and cess (without indexation benefit).

^{*}without indexation benefit



+ With respect to an Equity Oriented Fund of Fund, units acquired post 1 April 2023 and sold prior to 31 March 2025 would be considered as units sold of a Specified Mutual Fund (SMF) as mentioned below and hence, any gains arising on transfer of such units would be deemed to be short-term capital gains. However, with respect to units acquired prior to 1 April 2023, gains arising on transfer of such units would not be considered as units sold of a Specified Mutual Fund (SMF) as mentioned below and would continue to be governed by the normal provisions (i.e., long-term or short-term, depending upon period of holding) as mentioned in the table above.

++ As per the amended Finance Bill 2023, a Specified Mutual Fund (SMF) acquired on or after April 1, 2023, shall be deemed to be short-term capital asset and hence, the gains arising on such transfer will be regarded as short-term capital gains (STCG) irrespective of period of holding. SMF is a Mutual Fund holding less than 35% of its total investment in equity shares of domestic companies. Accordingly, Equity Fund of Fund investing in Equity ETF shall fall within the ambit of SMF and the gains arising on its transfer will be regarded as STCG and would be taxable at the rate of 15% (where transfer takes place before 23 July 2024) or 20% (where transfer takes place on or after 23 July 2024) (plus applicable surcharge and cess) and no indexation benefit will be available on transfer of such investments. However, effective 01 April 2025, the definition of 'Specified Mutual Fund' has been proposed to be amended as under:

- A mutual fund wherein more than 65% of total proceeds are invested in the debt and money market instruments; or
- Fund which invests 65% or more of its total proceeds in units of a fund referred in clause (a) above, calculated basis the annual average of the daily closing figures

As a result of the proposed amendment, Equity Fund of Fund investing in Equity ETF which were earlier covered under the definition of Special Mutual Fund will now get excluded from the definition. Thus, for Equity Fund of Fund investing in Equity ETF sold on or after 1 April 2025, the above provisions of specified mutual funds would not apply. However, capital gains on sale of mutual Funds investing more than 65% in debt and money market instruments or Fund which invests 65% or more of its total proceeds in units of such fund (hereinafter referred to as "Debt and Money Market Mutual Funds") would continue to be deemed to be short-term capital gains.

For further details on taxation please refer to the clauses on Taxation in SAI.

G. Rights of Unitholders

Please refer to SAI for details.

H. List of official points of acceptance

https://www.miraeassetmf.co.in/downloads/statutory-disclosure/other-disclosure/offer-documents-data

I. Penalties, Pending Litigation or Proceedings, Findings of Inspections or Investigations for Which Action May Have Been Taken or is in the Process of Being Taken by any Regulatory Authority

https://www.miraeassetmf.co.in/downloads/statutory-disclosure/other-disclosure/offer-documents-data



Notwithstanding anything contained in this SID, the provisions of the SEBI (Mutual Funds), Regulations, 1996 and the guidelines thereunder shall be applicable.

THE TERMS OF THE SCHEME WERE APPROVED BY THE DIRECTORS OF MIRAE ASSET TRUSTEE COMPANY PRIVATE LIMITED IN IS BOARD MEETING HELD ON OCTOBER 21, 2024.

For and on behalf of the Board of Directors of

Mirae Asset Investment Managers (India) Private Limited (Asset Management Company for Mirae Asset Mutual Fund) Sd/-

Rimmi Jain Head- Compliance, Legal & Company Secretary

Place: Mumbai Date: May 31, 2025